

dim_date

Search

Tables

- Date
- Day Type
- Mmm Yy
- Week No
- Measure Names
- dim_date.csv (Cou...
- Measure Values

Filters

Measure Names: Co...

Marks

Visual: All

Visual: Automatic

Color

Size

Label

Detail

Tooltip

Mmm Yy

Day Type

CNT(dim_date....

Measure Values

CNT(dim_date....

Measure Values

CNT(dim_date.csv)

Sheet 2

YEAR(Date) Mmm Yy Day Type Measure Names

Year of Date	Mmm Yy	Day Type	Count of dim_da...	Value
2022	Jul 22	weekday	Count of di...	
		weekend	Count of di...	
	Jun 22	weekday	Count of di...	
		weekend	Count of di...	
	May 22	weekday	Count of di...	
		weekend	Count of di...	

Week No

W 19 W 20 W 21

Count of dim_da... Value Count of dim_da... Count of dim_da... Value Count of dim_da... Count of dim_d...

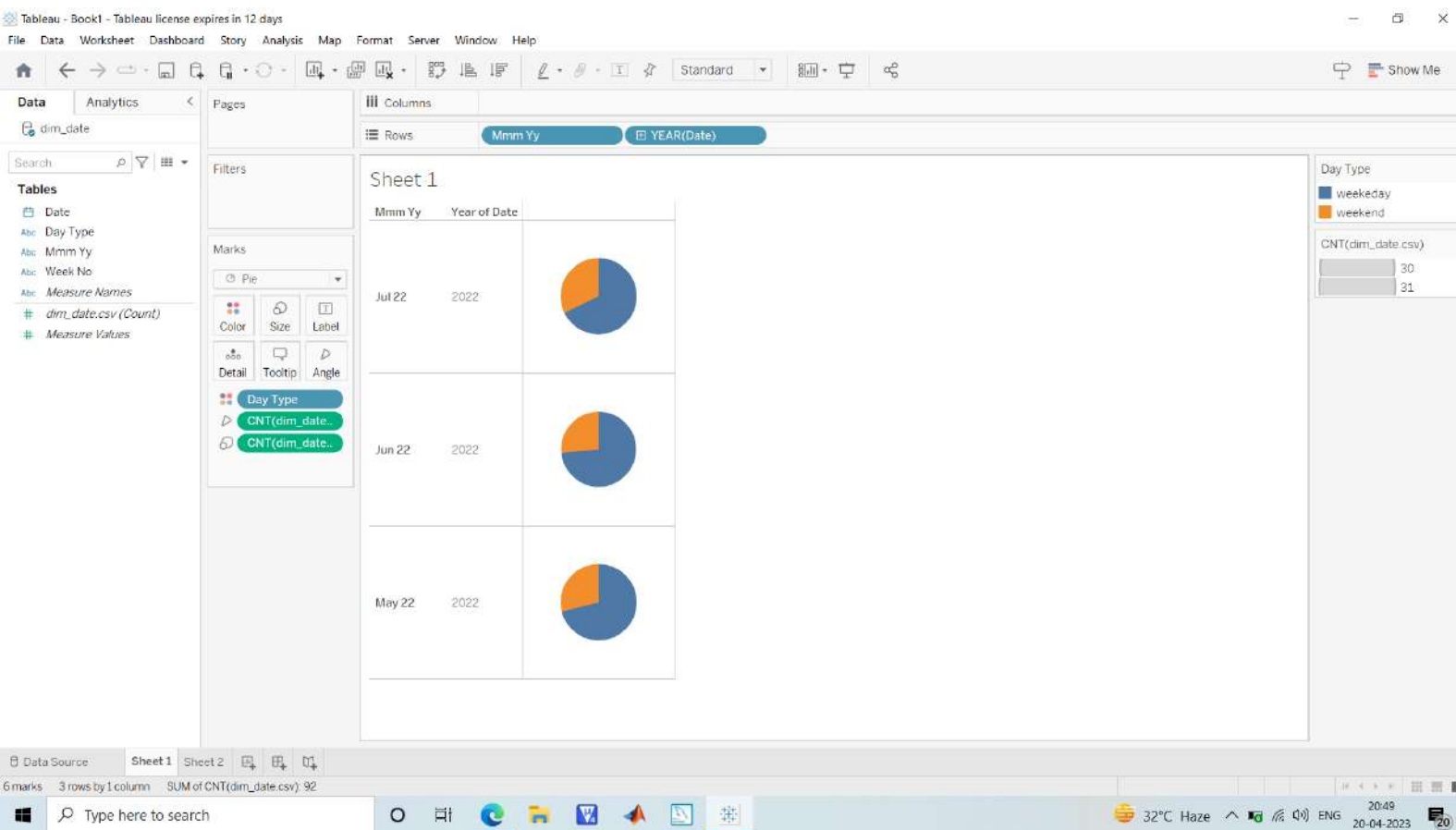
< >

Mmm Yy

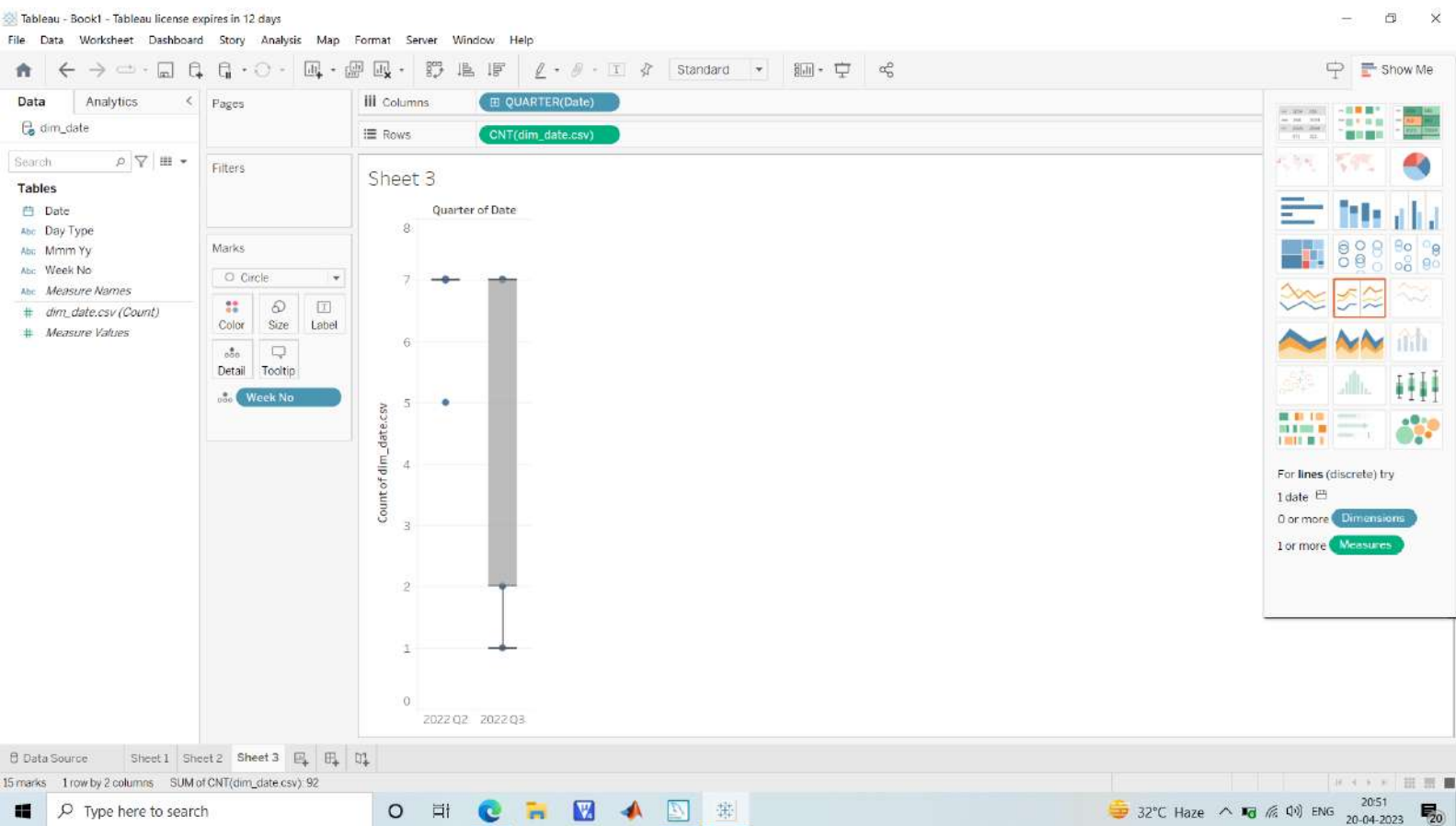
- Jul 22
- Jun 22
- May 22

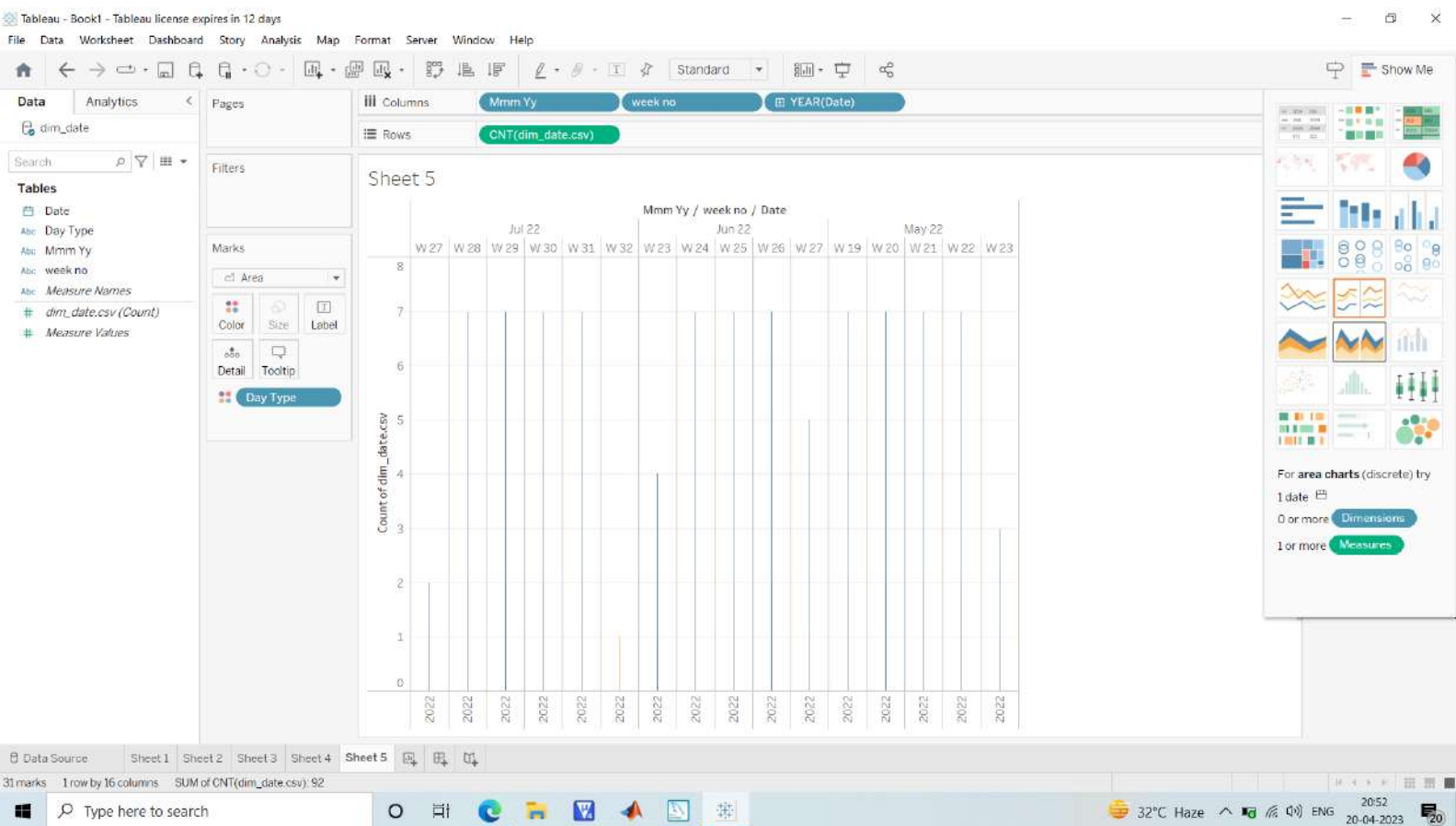
Day Type

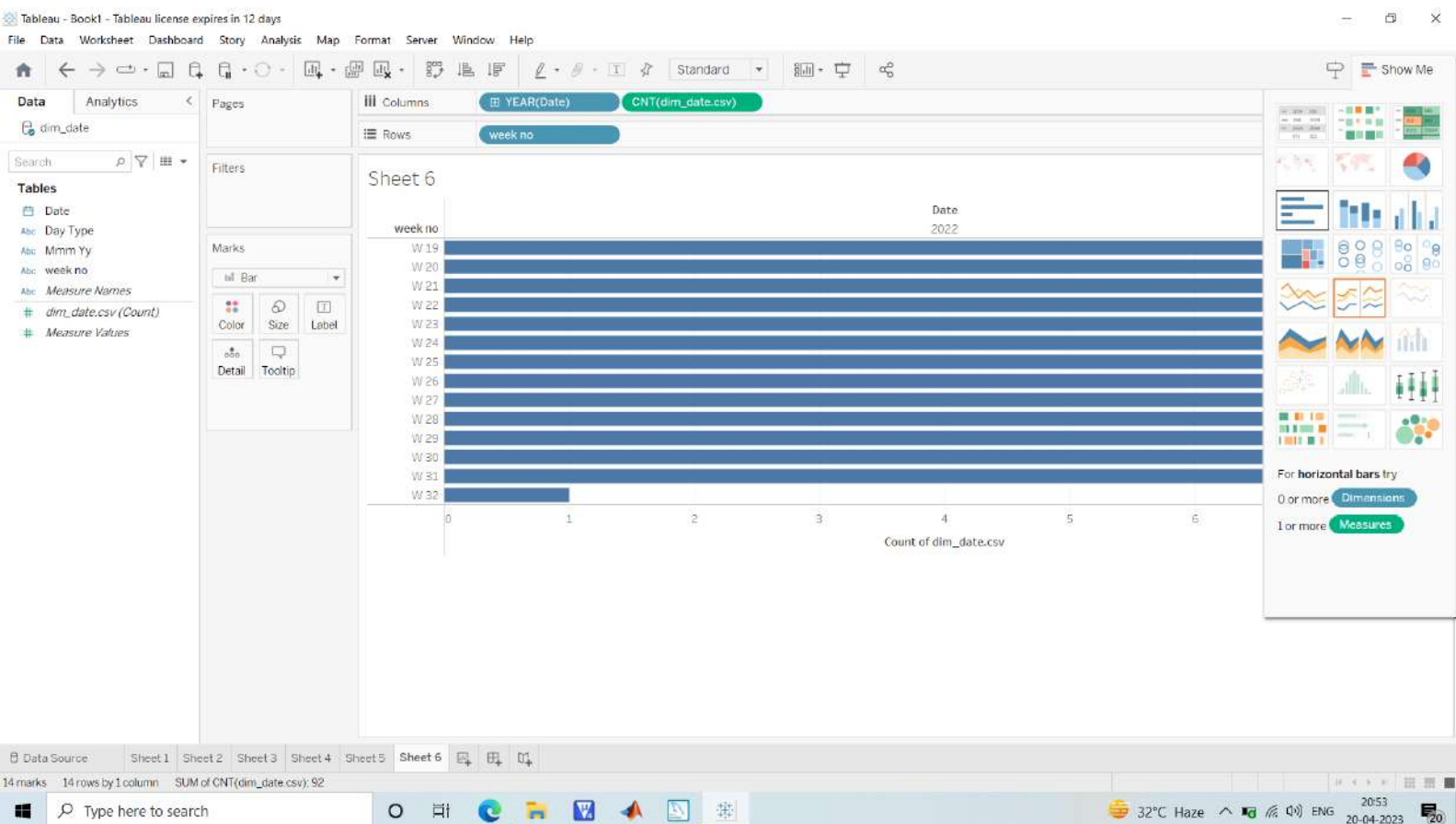
- weekday
- weekend

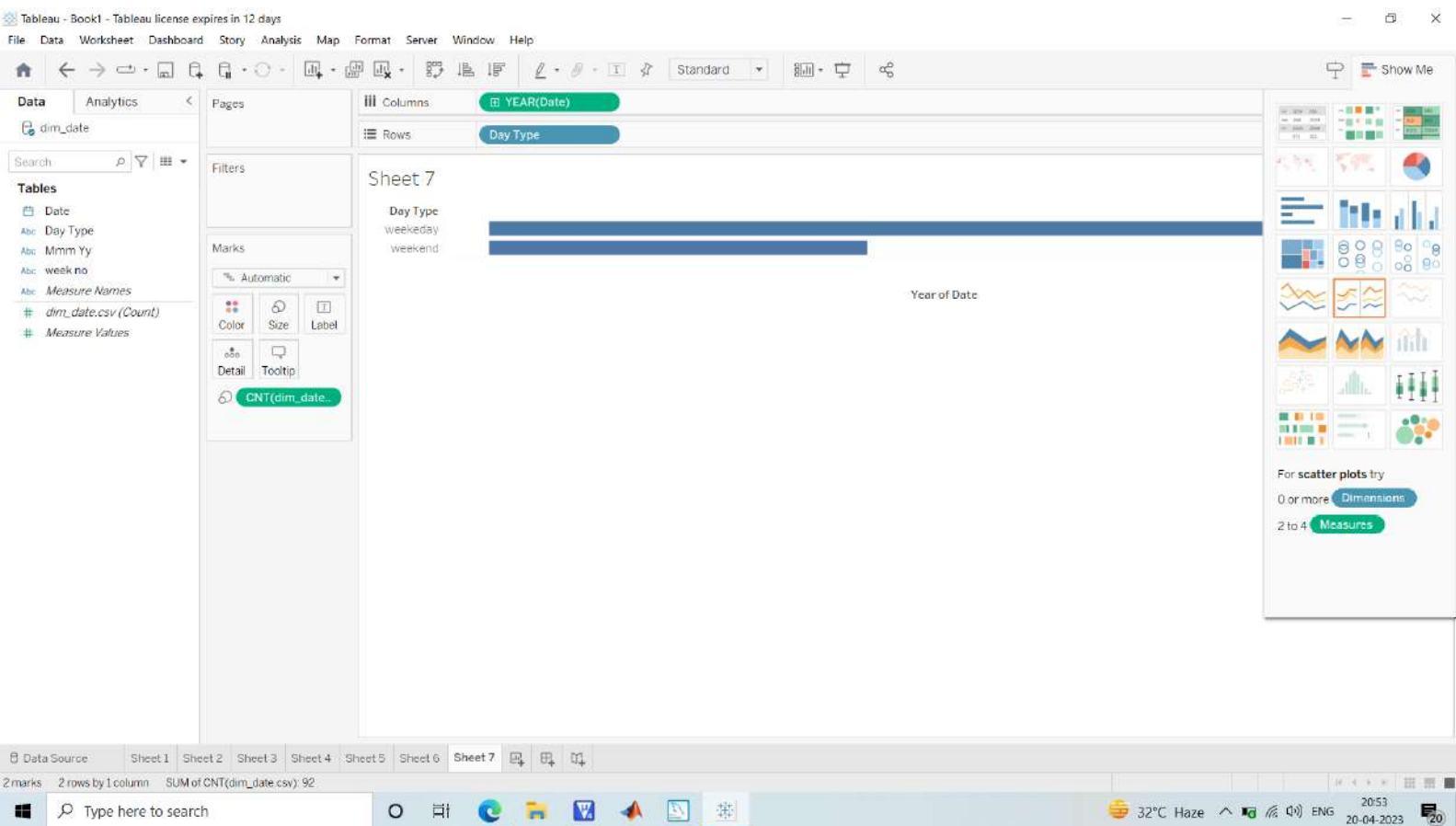












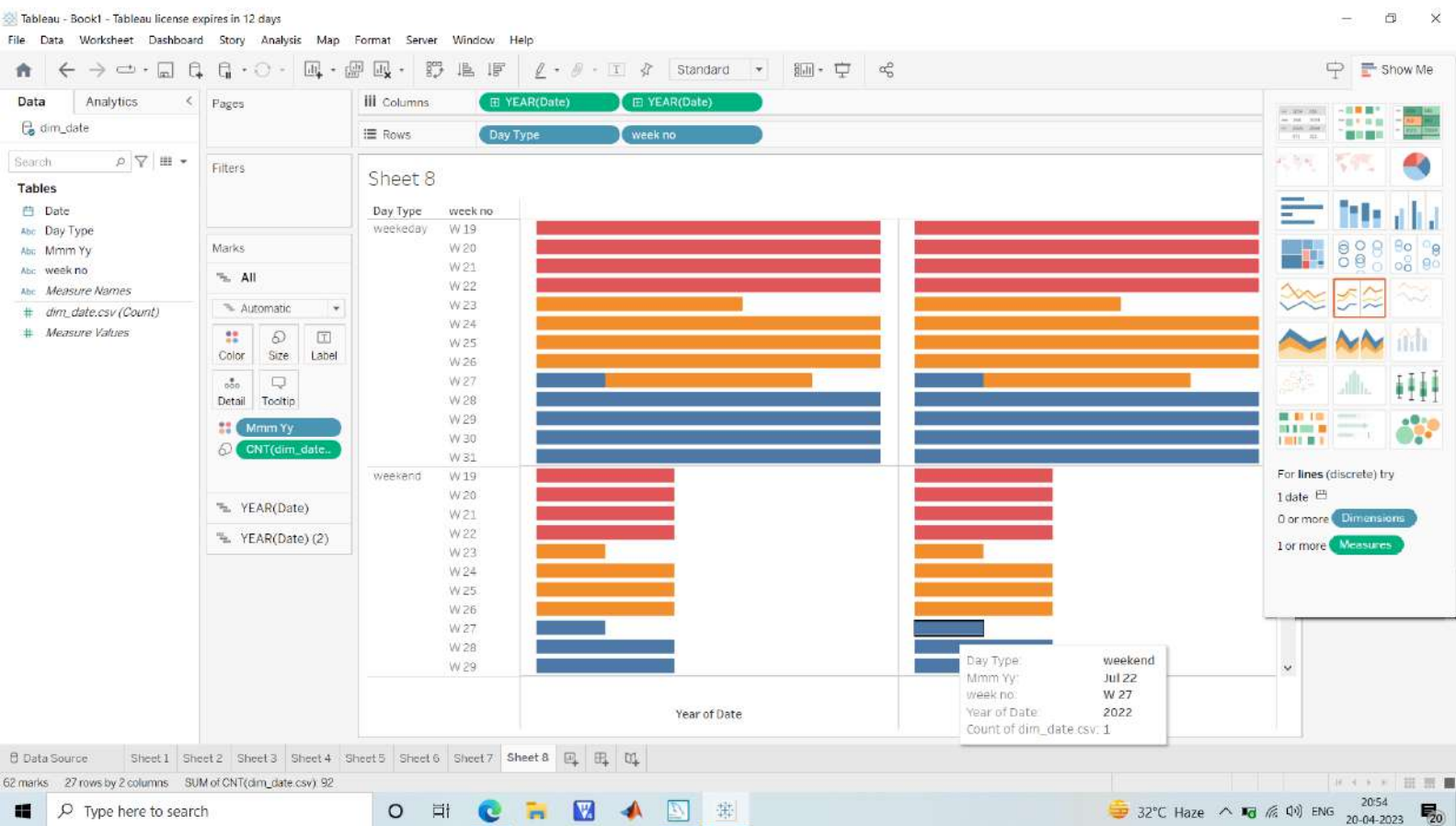


Tableau - Book1 - Tableau license expires in 12 days

File Data Worksheet Dashboard Story Analysis Map Format Server Window Help

Standard

Pages

Columns: Mmm Yy

Rows: Day Type

Search

Tables

- Date
- Day Type
- Mmm Yy
- week no
- Measure Names
- dim_date.csv (Count)
- Measure Values

Filters

Marks

Square

Color Size Label

Detail Tooltip

CNT(dim_date...)

CNT(dim_date...)

Sheet 9

	Mmm Yy		
Day Type	Jul 22	Jun 22	May 22
weekday	21	22	22
weekend	10	8	9

6 marks 2 rows by 3 columns SUM of CNT(dim_date.csv): 92

32°C Haze 20:55 20-04-2023

For text tables try

1 or more Dimensions

1 or more Measures

Tableau - Book1 - Tableau license expires in 12 days

File Data Worksheet Dashboard Story Analysis Map Format Server Window Help

Standard

Dim Date

Search

Tables

- Date
- Day Type
- Mmm Yy
- week no
- Measure Names
- dim_date.csv (Count)
- Measure Values

Filters

Marks

Automatic

Color Size Text

Detail Tooltip

Columns

Day Type YEAR(Date)

Rows

Mmm Yy week no

Sheet 10

Mmm Yy	week no	Day Type / Date	
		weekend..	weekend
Jul 22	W 27	Abc	Abc
	W 28	Abc	Abc
	W 29	Abc	Abc
	W 30	Abc	Abc
	W 31	Abc	Abc
	W 32	Abc	Abc
Jun 22	W 23	Abc	Abc
	W 24	Abc	Abc
	W 25	Abc	Abc
	W 26	Abc	Abc
	W 27	Abc	Abc
	W 28	Abc	Abc
May 22	W 19	Abc	Abc
	W 20	Abc	Abc
	W 21	Abc	Abc
	W 22	Abc	Abc
	W 23	Abc	Abc
	W 24	Abc	Abc

For text tables try

1 or more Dimensions

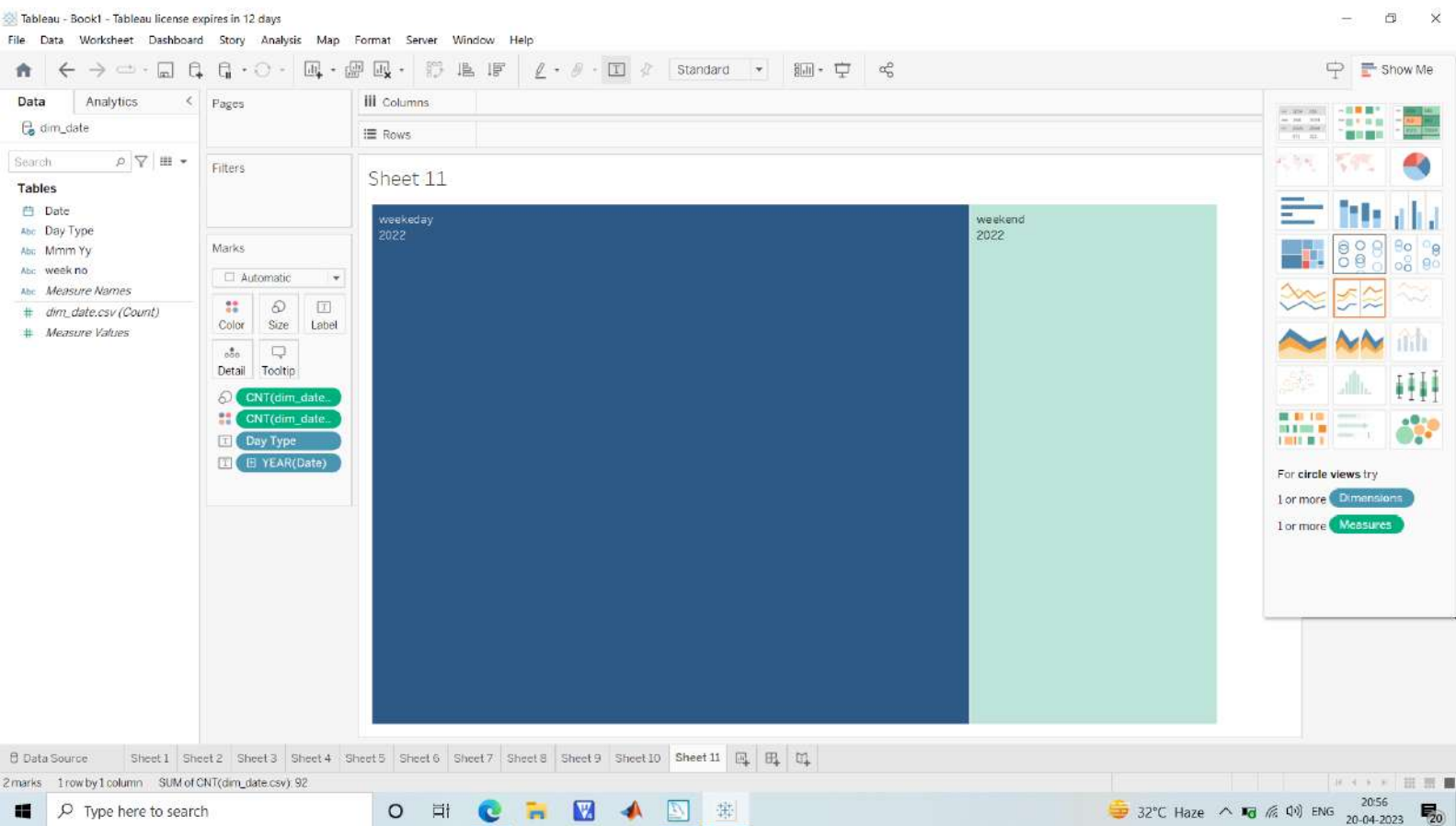
1 or more Measures

Data Source Sheet 1 Sheet 2 Sheet 3 Sheet 4 Sheet 5 Sheet 6 Sheet 7 Sheet 8 Sheet 9 Sheet 10

31 marks 16 rows by 2 columns

Type here to search

32°C Haze 20:55 20-04-2023



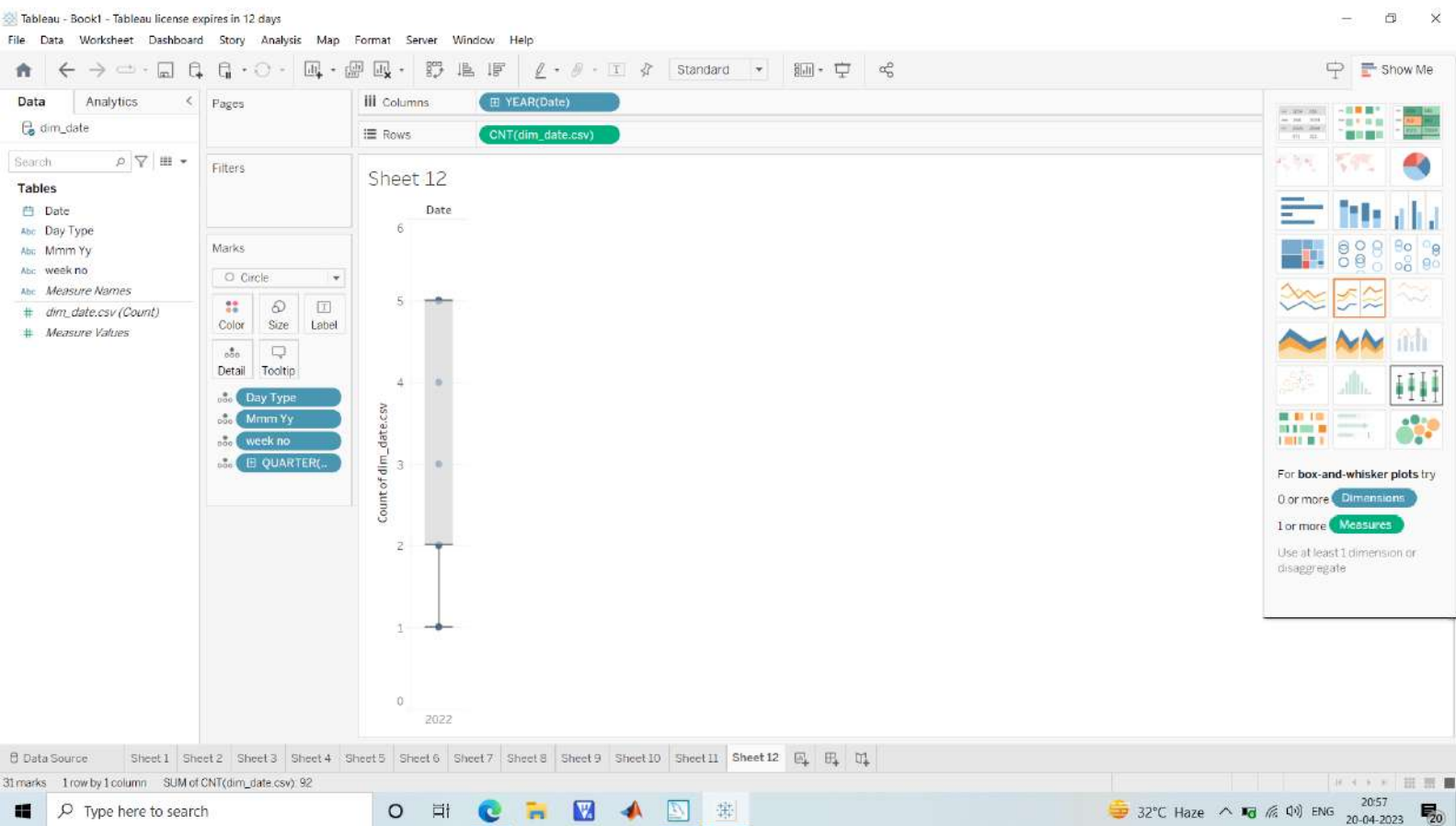


Tableau - Book1 - Tableau license expires in 12 days

File Data Worksheet Dashboard Story Analysis Map Format Server Window Help

Search

Tables

- dim_date
- Date
- Day Type
- Mmm Yy
- week no
- Measure Names
- dim_date.csv (Count)
- Measure Values

Columns: Mmm Yy, week no, YEAR(Date)

Rows: Day Type

Sheet 13

Mmm Yy / week no / Date

	Jul 22						Jun 22						May 22		
Day Type	W 27 2022	W 28 2022	W 29 2022	W 30 2022	W 31 2022	W 32 2022	W 23 2022	W 24 2022	W 25 2022	W 26 2022	W 27 2022	W 19 2022	W 20 2022	W 21 2022	
weekday	Abc	Abc	Abc	Abc	Abc		Abc	Abc	Abc	Abc	Abc	Abc	Abc	Abc	
weekend	Abc	Abc	Abc	Abc	Abc	Abc	Abc	Abc	Abc	Abc	Abc	Abc	Abc	Abc	

31 marks 2 rows by 16 columns

Type here to search

32°C Haze 20:57 20-04-2023

Tableau - Book1 - Tableau license expires in 12 days

File Data Worksheet Dashboard Story Analysis Map Format Server Window Help

Search dim_date

Tables

- Dim Date
- Day Type
- Mmm Yy
- week no
- Measure Names
- dim_date.csv (Count)
- Measure Values

Columns: Mmm Yy, week no, YEAR(Date)

Rows: Day Type

Sheet 13

Mmm Yy / week no / Date

	Jul 22						Jun 22						May 22		
Day Type	W 27 2022	W 28 2022	W 29 2022	W 30 2022	W 31 2022	W 32 2022	W 23 2022	W 24 2022	W 25 2022	W 26 2022	W 27 2022	W 19 2022	W 20 2022	W 21 2022	
weekday	Abc	Abc	Abc	Abc	Abc		Abc	Abc	Abc	Abc	Abc	Abc	Abc	Abc	
weekend	Abc	Abc	Abc	Abc	Abc	Abc	Abc	Abc	Abc	Abc	Abc	Abc	Abc	Abc	

31 marks 2 rows by 16 columns

Type here to search

32°C Haze 20:57 20-04-2023

