



Formação Power BI Analyst

Desafio de Projeto da DIO

Sales Report

Selecione a

26/07/2014

01/12/2014



42,02 Mi

Total de Vendas

381,45 Mil

Unidades Vendidas

2,92 Mi

Soma de Discounts

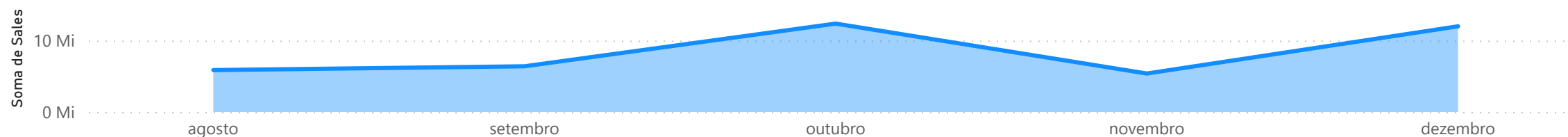
2,92 Mi

Soma de Discounts

35,80 Mi

Soma de COGS

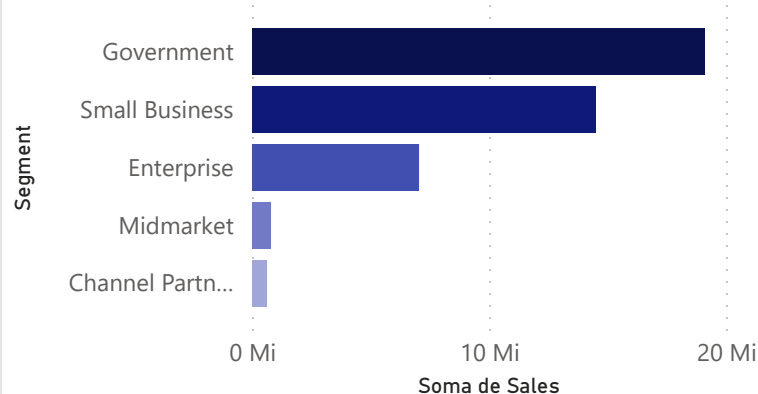
Soma de Sales por Mês



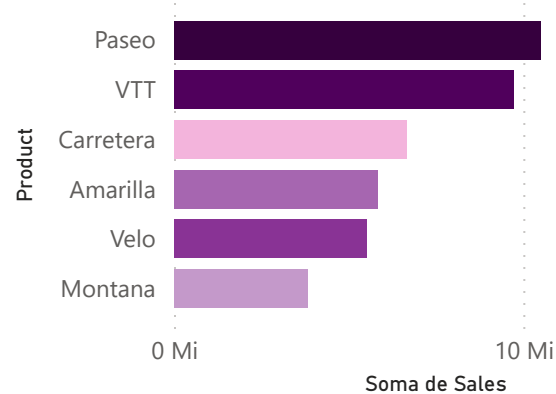
Sales x Segment

Bar Chart

Pie Chart




Sales x Produto



Sales x Country

Tremap...

Map Chart





Report de Lucro Detalhado

2013

2014

Ano

2014

Country

Soma de Profit
13.015.237,75

2014

13.015.237,75

Canada
2.725.557,11

France
2.969.688,61

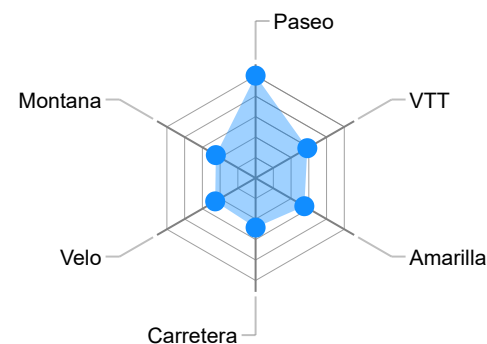
Germany
2.562.169,35

Mexico
2.314.852,85

United States of Ameri...
2.442.969,84

Soma de Profit por Product

● Soma de Profit



Soma de Profit por Segment

Government

Small Business

Soma de Profit por Trimestre

● Aumentar ● Diminuir ● Total

