

# Sysmon v13.32

Article • 01/27/2022 • 14 minutes to read •      +2

Is this page helpful?  

## In this article

[Introduction](#)

[Overview of Sysmon Capabilities](#)

[Screenshots](#)

[Usage](#)

[Examples](#)

[Events](#)

[Configuration files](#)

[Configuration Entries](#)

[Event filtering entries](#)

By Mark Russinovich and Thomas Garnier

Published: January 27, 2022



[Download Sysmon](#) (3.1 MB)

## Introduction

*System Monitor (Sysmon)* is a Windows system service and device driver that, once installed on a system, remains resident across system reboots to monitor and log system activity to the Windows event log. It provides detailed information about process creations, network connections, and changes to file creation time. By collecting the events it generates using [Windows Event Collection](#) or [SIEM](#) agents and subsequently analyzing them, you can identify malicious or anomalous activity and understand how intruders and malware operate on your network.

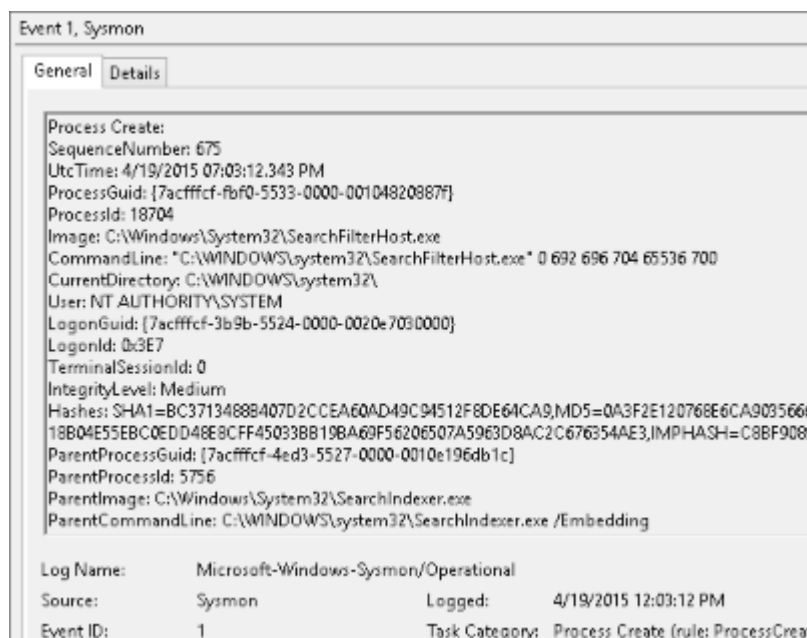
Note that *Sysmon* does not provide analysis of the events it generates, nor does it attempt to protect or hide itself from attackers.

## Overview of Sysmon Capabilities

*Sysmon* includes the following capabilities:

- Logs process creation with full command line for both current and parent processes.
- Records the hash of process image files using SHA1 (the default), MD5, SHA256 or IMPHASH.
- Multiple hashes can be used at the same time.
- Includes a process GUID in process create events to allow for correlation of events even when Windows reuses process IDs.
- Includes a session GUID in each event to allow correlation of events on same logon session.
- Logs loading of drivers or DLLs with their signatures and hashes.
- Logs opens for raw read access of disks and volumes.
- Optionally logs network connections, including each connection's source process, IP addresses, port numbers, hostnames and port names.
- Detects changes in file creation time to understand when a file was really created. Modification of file create timestamps is a technique commonly used by malware to cover its tracks.
- Automatically reload configuration if changed in the registry.
- Rule filtering to include or exclude certain events dynamically.
- Generates events from early in the boot process to capture activity made by even sophisticated kernel-mode malware.

## Screenshots



# Usage

Common usage featuring simple command-line options to install and uninstall Sysmon, as well as to check and modify its configuration:

Install: `sysmon64 -i [<configfile>]`

Update configuration: `sysmon64 -c [<configfile>]`

Install event manifest: `sysmon64 -m`

Print schema: `sysmon64 -s`

Uninstall: `sysmon64 -u [force]`

Parameter	Description
-i	Install service and driver. Optionally take a configuration file.
-c	Update configuration of an installed Sysmon driver or dump the current configuration if no other argument is provided. Optionally takes a configuration file.
-m	Install the event manifest (implicitly done on service install as well).
-s	Print configuration schema definition.
-u	Uninstall service and driver. Using <code>-u force</code> causes uninstall to proceed even when some components are not installed.

The service logs events immediately and the driver installs as a boot-start driver to capture activity from early in the boot that the service will write to the event log when it starts.

On Vista and higher, events are stored in `Applications and Services`

`Logs/Microsoft/Windows/Sysmon/Operational`. On older systems, events are written to the `System` event log.


If you need more information on configuration files, use the `-? config` command.

Specify `-accepteula` to automatically accept the EULA on installation, otherwise you will be interactively prompted to accept it.


Neither install nor uninstall requires a reboot.

# Examples


Install with default settings (process images hashed with SHA1 and no network monitoring)

cmd	 Copy
<pre>sysmon -accepteula -i</pre>	


Install Sysmon with a configuration file (as described below)

cmd	 Copy
<pre>sysmon -accepteula -i c:\windows\config.xml</pre>	


Uninstall

cmd	 Copy
<pre>sysmon -u</pre>	


Dump the current configuration

cmd	 Copy
<pre>sysmon -c</pre>	

Reconfigure an active Sysmon with a configuration file (as described below)

cmd	 Copy
<pre>sysmon -c c:\windows\config.xml</pre>	

Change the configuration to default settings

cmd	 Copy
<pre>sysmon -c --</pre>	

Show the configuration schema

cmd	 Copy
-----	--

```
sysmon -s
```

## Events

On Vista and higher, events are stored in `Applications and Services Logs/Microsoft/Windows/Sysmon/Operational`, and on older systems events are written to the System event log. Event timestamps are in UTC standard time.

The following are examples of each event type that Sysmon generates.

### Event ID 1: Process creation

The process creation event provides extended information about a newly created process. The full command line provides context on the process execution. The `ProcessGUID` field is a unique value for this process across a domain to make event correlation easier. The hash is a full hash of the file with the algorithms in the `HashType` field.

### Event ID 2: A process changed a file creation time

The change file creation time event is registered when a file creation time is explicitly modified by a process. This event helps tracking the real creation time of a file. Attackers may change the file creation time of a backdoor to make it look like it was installed with the operating system. Note that many processes legitimately change the creation time of a file; it does not necessarily indicate malicious activity.

### Event ID 3: Network connection

The network connection event logs TCP/UDP connections on the machine. It is disabled by default. Each connection is linked to a process through the `ProcessId` and `ProcessGUID` fields. The event also contains the source and destination host names IP addresses, port numbers and IPv6 status.

### Event ID 4: Sysmon service state changed

The service state change event reports the state of the Sysmon service (started or stopped).

## Event ID 5: Process terminated

The process terminate event reports when a process terminates. It provides the `UtcTime`, `ProcessGuid` and `ProcessId` of the process.

## Event ID 6: Driver loaded

The driver loaded events provides information about a driver being loaded on the system. The configured hashes are provided as well as signature information. The signature is created asynchronously for performance reasons and indicates if the file was removed after loading.

## Event ID 7: Image loaded

The image loaded event logs when a module is loaded in a specific process. This event is disabled by default and needs to be configured with the `-I` option. It indicates the process in which the module is loaded, hashes and signature information. The signature is created asynchronously for performance reasons and indicates if the file was removed after loading. This event should be configured carefully, as monitoring all image load events will generate a large number of events.

## Event ID 8: CreateRemoteThread

The `CreateRemoteThread` event detects when a process creates a thread in another process. This technique is used by malware to inject code and hide in other processes. The event indicates the source and target process. It gives information on the code that will be run in the new thread: `StartAddress`, `StartModule` and `StartFunction`. Note that `StartModule` and `StartFunction` fields are inferred, they might be empty if the starting address is outside loaded modules or known exported functions.

## Event ID 9: RawAccessRead

The `RawAccessRead` event detects when a process conducts reading operations from the drive using the `\\.\` denotation. This technique is often used by malware for data exfiltration of files that are locked for reading, as well as to avoid file access auditing tools. The event indicates the source process and target device.

## Event ID 10: ProcessAccess

The process accessed event reports when a process opens another process, an operation that's often followed by information queries or reading and writing the address space of the target process. This enables detection of hacking tools that read the memory contents of processes like Local Security Authority (Lsass.exe) in order to steal credentials for use in Pass-the-Hash attacks. Enabling it can generate significant amounts of logging if there are diagnostic utilities active that repeatedly open processes to query their state, so it generally should only be done so with filters that remove expected accesses.

## Event ID 11: FileCreate

File create operations are logged when a file is created or overwritten. This event is useful for monitoring autostart locations, like the Startup folder, as well as temporary and download directories, which are common places malware drops during initial infection.

## Event ID 12: RegistryEvent (Object create and delete)

Registry key and value create and delete operations map to this event type, which can be useful for monitoring for changes to Registry autostart locations, or specific malware registry modifications.

Sysmon uses abbreviated versions of Registry root key names, with the following mappings:

Key name	Abbreviation
HKEY_LOCAL_MACHINE	HKLM
HKEY_USERS	HKU
HKEY_LOCAL_MACHINE\System\ControlSet00x	HKLM\System\CurrentControlSet
HKEY_LOCAL_MACHINE\Classes	HKCR

## Event ID 13: RegistryEvent (Value Set)

This Registry event type identifies Registry value modifications. The event records the value written for Registry values of type DWORD and QWORD.

## Event ID 14: RegistryEvent (Key and Value Rename)

Registry key and value rename operations map to this event type, recording the new name of the key or value that was renamed.

## Event ID 15: FileCreateStreamHash

This event logs when a named file stream is created, and it generates events that log the hash of the contents of the file to which the stream is assigned (the unnamed stream), as well as the contents of the named stream. There are malware variants that drop their executables or configuration settings via browser downloads, and this event is aimed at capturing that based on the browser attaching a `Zone.Identifier` "mark of the web" stream.

## Event ID 16: ServiceConfigurationChange

This event logs changes in the Sysmon configuration - for example when the filtering rules are updated.

## Event ID 17: PipeEvent (Pipe Created)

This event generates when a named pipe is created. Malware often uses named pipes for interprocess communication.

## Event ID 18: PipeEvent (Pipe Connected)

This event logs when a named pipe connection is made between a client and a server.

## Event ID 19: WmiEvent (WmiEventFilter activity detected)

When a WMI event filter is registered, which is a method used by malware to execute, this event logs the WMI namespace, filter name and filter expression.

## Event ID 20: WmiEvent (WmiEventConsumer activity detected)



This event logs the registration of WMI consumers, recording the consumer name, log, and destination.

## Event ID 21: WmiEvent (WmiEventConsumerToFilter activity detected)

When a consumer binds to a filter, this event logs the consumer name and filter path.

## Event ID 22: DNSEvent (DNS query)

This event is generated when a process executes a DNS query, whether the result is successful or fails, cached or not. The telemetry for this event was added for Windows 8.1 so it is not available on Windows 7 and earlier.

## Event ID 23: FileDelete (File Delete archived)

A file was deleted. Additionally to logging the event, the deleted file is also saved in the ArchiveDirectory (which is `C:\Sysmon` by default). Under normal operating conditions this directory might grow to an unreasonable size - see event ID 26: FileDeleteDetected for similar behavior but without saving the deleted files.

## Event ID 24: ClipboardChange (New content in the clipboard)

This event is generated when the system clipboard contents change.

## Event ID 25: ProcessTampering (Process image change)

This event is generated when process hiding techniques such as "hollow" or "herpaderp" are being detected.

## Event ID 26: FileDeleteDetected (File Delete logged)

A file was deleted.

## Event ID 255: Error

This event is generated when an error occurred within Sysmon. They can happen if the system is under heavy load and certain tasked could not be performed or a bug exists in the Sysmon service. You can report any bugs on the Sysinternals forum or over Twitter ([@markrussinovich](#) ).

## Configuration files

Configuration files can be specified after the -i (installation) or -c (installation) configuration switches. They make it easier to deploy a preset configuration and to filter captured events.

A simple configuration xml file looks like this:

```
<Sysmon schemaversion="3.2">
  <!-- Capture all the hashes -->
  <HashAlgorithms*></HashAlgorithms>
  <EventFiltering>
    <!-- Log all drivers except if the signature -->
    <!-- contains Microsoft or Windows -->
    <DriverLoad onmatch="exclude">
      <Signature condition="contains">microsoft</Signature>
      <Signature condition="contains">windows</Signature>
    </DriverLoad>
    <!-- Do not log process termination -->
    <ProcessTerminate onmatch="include"/>
    <!-- Log network connection if the destination port equals 443 -->
    <!-- or 80, and the process isn't InternetExplorer -->
    <NetworkConnect onmatch="include">
      <DestinationPort>443</DestinationPort>
      <DestinationPort>80</DestinationPort>
    </NetworkConnect>
    <NetworkConnect onmatch="exclude">
      <Image condition="end with">iexplore.exe</Image>
    </NetworkConnect>
  </EventFiltering>
</Sysmon>
```

The configuration file contains a schemaversion attribute on the Sysmon tag. This version is independent from the Sysmon binary version and allows the parsing of older configuration files. You can get the current schema version by using the “-? config” command line. Configuration entries are directly under the Sysmon tag and filters are under the EventFiltering tag.

## Configuration Entries


Configuration entries are similar to command line switches and include the following

Configuration entries include the following:

Entry	Value	Description
-------	-------	-------------

Entry	Value	Description
ArchiveDirectory	String	Name of directories at volume roots into which copy-on-delete files are moved. The directory is protected with a System ACL (you can use PsExec from Sysinternals to access the directory using <code>psexec -sid cmd</code> ). Default: Sysmon
CheckRevocation	Boolean	Controls signature revocation checks. Default: True
CopyOnDeletePE	Boolean	Preserves deleted executable image files. Default: False
CopyOnDeleteSIDs	Strings	Comma-separated list of account SIDs for which file deletes will be preserved.
CopyOnDeleteExtensions	Strings	Extensions for files that are preserved on delete.
CopyOnDeleteProcesses	Strings	Process name(s) for which file deletes will be preserved.
DnsLookup	Boolean	Controls reverse DNS lookup. Default: True
DriverName	String	Uses specied name for driver and service images.
HashAlgorithms	Strings	Hash algorithm(s) to apply for hashing. Algorithms supported include MD5, SHA1, SHA256, IMPHASH and * (all). Default: None

Command line switches have their configuration entry described in the Sysmon usage output. Parameters are optional based on the tag. If a command line switch also enables an event, it needs to be configured though its filter tag. You can specify the `-s` switch to have Sysmon print the full configuration schema, including event tags as well as the field names and types for each event. For example, here's the schema for the `RawAccessRead` event type:

XML	 Copy
<pre>&lt;event name="SYSMON_RAWACCESS_READ" value="9" level="Informational"   "template="RawAccessRead detected" rulename="RawAccessRead" version="2"&gt;   &lt;data name="UtcTime" inType="win:UnicodeString" outType="xs:string"/&gt;   &lt;data name="ProcessGuid" inType="win:GUID"/&gt;   &lt;data name="ProcessId" inType="win:UInt32" outType="win:PID"/&gt;   &lt;data name="Image" inType="win:UnicodeString" outType="xs:string"/&gt;</pre>	

```
<data name="Device" inType="win:UnicodeString" outType="xs:string"/>
</event>
```

## Event filtering entries

Event filtering allows you to filter generated events. In many cases events can be noisy and gathering everything is not possible. For example, you might be interested in network connections only for a certain process, but not all of them. You can filter the output on the host reducing the data to collect.

Each event has its own filter tag under the EventFiltering node in a configuration file:

ID	Tag	Event
1 ProcessCreate	Process Create	
2 FileCreateTime	File creation time	
3 NetworkConnect	Network connection detected	
4 n/a	Sysmon service state change (cannot be filtered)	
5 ProcessTerminate	Process terminated	
6 DriverLoad	Driver Loaded	
7 ImageLoad	Image loaded	
8 CreateRemoteThread	CreateRemoteThread detected	
9 RawAccessRead	RawAccessRead detected	
10 ProcessAccess	Process accessed	
11 FileCreate	File created	
12 RegistryEvent	Registry object added or deleted	
13 RegistryEvent	Registry value set	
14 RegistryEvent	Registry object renamed	

ID	Tag	Event
15 FileCreateStreamHash	File stream created	
16 n/a	Sysmon configuration change (cannot be filtered)	
17 PipeEvent	Named pipe created	
18 PipeEvent	Named pipe connected	
19 WmiEvent	WMI filter	
20 WmiEvent	WMI consumer	
21 WmiEvent	WMI consumer filter	
22 DNSQuery	DNS query	
23 FileDelete	File Delete archived	
24 ClipboardChange	New content in the clipboard	
25 ProcessTampering	Process image change	
26 FileDeleteDetected	File Delete logged	

You can also find these tags in the event viewer on the task name.

The `onmatch` filter is applied if events are matched. It can be changed with the `onmatch` attribute for the filter tag. If the value is `"include"`, it means only matched events are included. If it is set to `"exclude"`, the event will be included except if a rule match. You can specify both an include filter set and an exclude filter set for each event ID, where exclude matches take precedence.

Each filter can include zero or more rules. Each tag under the filter tag is a field name from the event. Rules that specify a condition for the same field name behave as OR conditions, and ones that specify different field name behave as AND conditions. Field rules can also use conditions to match a value. The conditions are as follows (all are case insensitive):

Condition	Description
-----------	-------------

Condition	Description
is	Default, values are equals
is any	The field is one of the ; delimited values
is not	Values are different
contains	The field contains this value
contains any	The field contains any of the ; delimited values
contains all	The field contains any of the ; delimited values
excludes	The field does not contain this value
excludes any	The field does not contain one or more of the ; delimited values
excludes all	The field does not contain any of the ; delimited values
begin with	The field begins with this value
end with	The field ends with this value
not begin with	The field does not begin with this value
not end with	The field does not end with this value
less than	Lexicographical comparison is less than zero
more than	Lexicographical comparison is more than zero
image	Match an image path (full path or only image name). For example: lsass.exe will match c:\windows\system32\lsass.exe

You can use a different condition by specifying it as an attribute. This excludes network activity from processes with iexplore.exe in their path:

XML	 Copy
<pre>&lt;NetworkConnect onmatch="exclude"&gt;   &lt;Image condition="contains"&gt;iexplore.exe&lt;/Image&gt; &lt;/NetworkConnect&gt;</pre>	

To have Sysmon report which rule match resulted in an event being logged, add names to rules:

XML	 Copy
<pre>&lt;NetworkConnect onmatch="exclude"&gt;   &lt;Image name="network iexplore" condition="contains"&gt;iexplore.exe&lt;/Image&gt; &lt;/NetworkConnect&gt;</pre>	

You can use both include and exclude rules for the same tag, where exclude rules override include rules. Within a rule, filter conditions have OR behavior.

In the sample configuration shown earlier, the networking filter uses both an include and exclude rule to capture activity to port 80 and 443 by all processes except those that have iexplore.exe in their name.

It is also possible to override the way that rules are combined by using a rule group which allows the rule combine type for one or more events to be set explicitly to AND or OR.

The following example demonstrates this usage. In the first rule group, a process create event will be generated when timeout.exe is executed only with a command line argument of 100, but a process terminate event will be generated for the termination of ping.exe and timeout.exe.

XML	 Copy
<pre>&lt;EventFiltering&gt;   &lt;RuleGroup name="group 1" groupRelation="and"&gt;     &lt;ProcessCreate onmatch="include"&gt;       &lt;Image condition="contains"&gt;timeout.exe&lt;/Image&gt;       &lt;CommandLine condition="contains"&gt;100&lt;/CommandLine&gt;     &lt;/ProcessCreate&gt;   &lt;/RuleGroup&gt;   &lt;RuleGroup groupRelation="or"&gt;</pre>	

```
<ProcessTerminate onmatch="include">
  <Image condition="contains">timeout.exe</Image>
  <Image condition="contains">ping.exe</Image>
</ProcessTerminate>
</RuleGroup>
<ImageLoad onmatch="include"/>
</EventFiltering>
```



**Download Sysmon** (3.1 MB)

#### Runs on:

- Client: Windows 8.1 and higher.
- Server: Windows Server 2012 and higher.

## Recommended content

### [Autoruns for Windows - Windows Sysinternals](#)

See what programs are configured to startup automatically when your system boots and you login.

### [SDelete - Windows Sysinternals](#)

Securely overwrite your sensitive files and cleanse your free space of previously deleted files using this DoD-compliant secure delete program.

### [Sysinternals Suite - Windows Sysinternals](#)

The Windows Sysinternals troubleshooting Utilities have been rolled up into a single suite of tools.

### [PsLoggedOn - Windows Sysinternals](#)

Show users logged on to a system.

Show more ▼