

Working towards great
version control for
content creators

Hi.









A screenshot paints a thousand words.

Usersnap

Usersnap is the
most efficient
feedback tool for
your Website.

Get screenshots directly from your readers, customers and users.
Usersnap helps you to get visual feedback easily.

[Download Version 2.2](#)[Description](#)[Installation](#)[FAQ](#)[Screenshots](#)[Changelog](#)[Stats](#)[Support](#)[Reviews](#)[Developers](#)

Usersnap helps you to get feedback on your sites. You can create annotated screenshots without installing anything. A small snippet of code on the website creates a feedback button. Your users may highlight, blackout and use sticky notes to give visual feedback which is then sent to you! Usersnap is like the Google+ Feedback tool for your sites.

Tags: bug, bug tracking, bugs, feedback, image, images, plugin, screenshot, screenshots, typo, visual feedback, widget

Requires: 3.0 or higher

Compatible up to: 3.6.1

Last Updated: 2013-9-25

Downloads: 1,357

Ratings



5 out of 5 stars

My ~~problem~~ challenge with WordPress and version control

I use private repo's on GitHub to store my WP-files. I wish I could do the same for my posts.



... despite how crucial GitHub is to the developer toolbox, I'm constantly wondering why the platform is limited to just code.

Loren Burton on how he's building GitHub for Writers

I don't want to build a GitHub
'for everyone else'.
I'm lazy.



... there can be multiple pull requests and multiple versions of the code floating around simultaneously, but everything eventually ends up in single place (master branch).

Loren Burton on how he's building GitHub for Writers



The limitations of GitHub for writers



GitHub for teachers



I want a GitHub of science



From Collaborative Coding to Wedding Invitations: GitHub Is Going *Mainstream*

THE Wired article



The open, collaborative workflow we have created for software development is so appealing that it's gaining traction for non-software projects that require significant collaboration.

GitHub cofounder and CEO Tom Preston-Werner



GitHub wants to change the way
people work (together).

GitHub cofounder and CEO Tom Preston-Werner

But GitHub's tech terms are certainly
not 'for everyone' just yet.

WordPress 3.6 “Oscar”


Revisions, Post Locking & Augmented Autosave





Revision by **L. Frank Baum**
113 years ago (16 May @ 23:51)

Previous



Next



Revision by **L. Frank Baum**
113 years ago (16 May @ 23:51)

[Restore This Revision](#)


"It really seems," said Cap'n Bill, as he sat beside Trot under the big acacia tree, looking out over the blue ocean, "that the more we know, the more we find we don't know."

"I can't quite make that out, Cap'n Bill," answered the little girl in a serious voice, after a moment's thought, during

"Seems to me," said Cap'n Bill, as he sat beside Trot under the big acacia tree, looking out over the blue ocean, "seems to me, Trot, as how the more we know, the more we find we don't know."

"I can't quite make that out, Cap'n Bill," answered the little girl in a serious voice, after a moment's thought, during

Version Control the way I like it



Forking / ~~cloning~~

Branches & pull requests

Commenting on changes

Committing (naming changes)

Task lists (issues) with
assigning possibilities

All in the termina-NATIVE app

Notifications?

~~markdown support~~

So... What's out there?

WP Document Revisions

Requires: 3.2 or higher

Compatible up to: 3.6

Last Updated: 2013-7-3

Downloads: 47,064



... for 39 users



Teams can collaboratively edit files of any format all the while, seamlessly tracking the document's progress as it moves through your organization's existing workflow.

Floor Drees

1

New

Howdy, Floor

Screen Options

Help

Dashboard

Jetpack 3

All in One SEO

Posts

Media

Links

Pages

Comments

Forks

Documents

All Documents

Add Document

Workflow States

Feedback

Appearance

Plugins

Users

Tools

Settings

Twitter Bootstrap

Edit Flow

Collapse menu

Add New Document

Document

Upload New Version

Likes and Shares

☒ Show likes.

☒ Show sharing buttons.

Publish

Preview

Status: Privately Published

Visibility: Private

Edit

Published on: Sep 26, 2013 @ 13:29

Edit

☐ save as pending revision

Move to Trash

Update

Workflow State

Current State:

Owner

Document Owner:

Floor

Thank you for creating with WordPress.

Version 3.6.1

DMS

collaboration tool

hosting solution

But mainly for 'documents'

Post Forking

Requires: 3.5 or higher

Compatible up to: 3.6.1

Last Updated: 2013-9-26

Downloads: 1,288



... for 13 users



(...) allows users to “fork” or create an alternate version of content to foster a more collaborative approach to WordPress.

edit and submit changes as a non-user

collaborative editing

Saving draft changes of published content

Scheduling pending changes

Floor Drees

1

New

Howdy, Floor

Dashboard

Jetpack 3

All in One SEO

Posts

Media

Links

Pages

Comments

Forks

Forks

Settings

Documents

Feedback

Appearance

Plugins

Users

Tools

Settings

Twitter Bootstrap

Edit Flow

Collapse menu

Forks

All (1) | Draft (1)

Bulk Actions

Apply

Show all dates

Filter

Title

Author

★

Date

— admin » What I learned learning Rails / becoming a better teacher - Draft | Parent Fork: What I learned learning Rails / becoming a better teacher

Floor

0

2013/09/26
Last Modified

Title

Author

★

Date

Bulk Actions

Apply

1 item

Thank you for creating with WordPress.

Version 3.6.1

Floor Drees

1

New

View Fork

Howdy, Floor

Screen Options

Dashboard

Jetpack 3

All in One SEO

Posts

Media

Links

Pages

Comments

Forks

Forks

Settings

Documents

Feedback

Appearance

Plugins

Users

Tools

Settings

Twitter Bootstrap

Edit Flow

Collapse menu

Edit Fork

What I learned learning Rails / becoming a better teacher

Permalink: <http://www.1stfloorgraphics.nl/fork/what-i-learned...better-teacher/> Edit

Add Media

Add Contact Form

Visual

Text

b

/

link

b-quote

del

ins

img

ul

ol

li

code

more

close tags

proofread

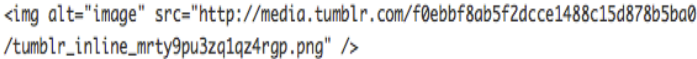
fullscreen

Learn Rails they said. It's easy they said. I experienced learning Rails as everything but easy. It seemed that with every step I was slapped in the face with a new gem, exception or a whole new programming language. "You should really use JavaScript for that." ... and off I went to Codecademy to follow their JavaScript track. Even though I was surrounded by some great mentors, some days just looking at Avdi's Objects on Rails made my stomach cringe.

I'd like to share what I've learned, being confident with Rails after starting learning programming in the evening hours August last year. I'd like to offer you coders a different view on what is maybe too self-evident for you to adapt your vocabulary. Why would you coach at a Rails Girls event?

- Because it's awesome to help people
- Because teaching will accelerate your own learning. They will ask you things you'd otherwise take for granted. And you'll need to be able to actually explain it. I strongly believe teaching makes you a better programmer.

Hi. My name is Floor Drees. Two years ago I exchanged Rotterdam for Vienna to work at a startup that does 'stuff' with reviews and is **not** called Yelp. I had worked as a community manager for agencies and startups for 5 years, and here I'd make a little step up, becoming head of community management (notice the 'head of'? That addition is not there for swag reasons alone, I actually managed a team). Partly because I had been doing more or less the same thing over and over for years, ie community management, because I wanted to 'make stuff' again (I have a background in design) and because I worked closely together with the developers there, I decided I wanted to pick up on something new.



That something new was learning to program. As this startup's stack used Ruby on Rails, there was no real decision process here on what language I'd be learning. Cool thing is that many of my developer coworkers had coached at Rails Girls events, and I was familiar with their program. I started going through their courses, in August last year supported by one of my coworkers. Little later my company supported me to work as a junior

Fork

Forked from [admin](#) » [What I learned learning Rails / becoming a better teacher](#) Compare

Save Fork

Merge

Floor Drees

1

New

View Fork

Howdy, Floor

Screen Options

Dashboard

Jetpack 3

All in One SEO

Posts

Media

Links

Pages

Comments

Forks

Forks

Settings

Documents

Feedback

Appearance

Plugins

Users

Tools

Settings

Twitter Bootstrap

Edit Flow

Collapse menu

↶

Edit Fork

What I learned learning Rails / becoming a better teacher

Permalink: <http://www.1stfloorgraphics.nl/fork/what-i-learned...better-teacher/>

Edit

Add Media

Add Contact Form

Visual

Text

b

/

link

b-quote

del

ins

img

ul

ol

li

code

more

close tags

edit text

fullscreen

Learn Rails they said. It's easy they said. I experienced learning Rails as everything but easy. It seemed that with every step I was slapped in the face with a new gem, exception or a whole new programming language. "You should really use JavaScript for that." ... and off I went to [Codecademy](#) to follow their JavaScript track. Even though I was surrounded by some great mentors, some days just looking at [Avdi's](#) Objects on Rails made my stomach cringe.

I'd like to share what I've learned, being confident with Rails after starting learning programming in the evening hours August last year. I'd like to offer you coders a different view on what is maybe too self-evident for you to adapt your vocabulary. Why would you coach at a Rails Girls event?

Because it's awesome to help people

Because teaching will accelerate your own learning. They will ask you things you'd otherwise take for granted. And you'll need to be able to actually explain it. I strongly believe teaching makes you a better programmer.

Hi. My name is [Floor Drees](#). Two years ago I exchanged Rotterdam for Vienna to work at a startup that does 'stuff' with reviews and is **not** called Yelp. I had worked as a community manager for agencies and startups for 5 years, and here I'd make a little step up, becoming head of community management (notice the 'head of'? That addition is not there for swag reasons alone, I actually managed a team). Partly because I had been doing more or less the same thing over and over for years, ie community management, because I wanted to 'make stuff' again (I have a background in design) and because I worked closely together with the developers there, I decided I wanted to pick up on something new.

That something new was learning to program. As this startup's stack used Ruby on Rails, there was no real decision process here on what language I'd be learning. Cool thing is that many of my developer coworkers had coached at Rails Girls events, and I was familiar with their program. I started going through their courses, in August last year, supported by one of my coworkers. Little later my company supported me to work as a junior developer one day a week, mainly documenting bugs talking to marketing and communication, and actually fixing bugs.

I absolutely loved it, BUT... looking back on a year of learning I see things that could have been tackled better. Like:

<h3>Start with the basics</h3>

REALLY learning HTML, [Markdown](#) and CSS helps one to create a proper understanding of constructing decent syntax. [Codecademy](#) fucking rocks and so does [Codeschool](#), so just send them on their way if [frontend](#) isn't necessarily your strong point.

<h3>JavaScript will continue to s*ck - be hard (better dig into it fast)</h3>

JavaScript is just hard, the syntax is weird and complicated and it doesn't 'read' like HTML or Ruby. It was also hard not to be fooled by [CoffeeScript's](#) popularity and end up figuring out which failing [CoffeeScript](#) line corresponded with which JavaScript line.

<h3>Don't get started with Bootstrap till you have a decent understanding of CSS (inspect ALL the elements)</h3>

Floor Drees

1

+ New

Howdy, Floor

Dashboard

Jetpack 3

All in One SEO

Posts

Media

Links

Pages

Comments

Forks

Documents

Feedback

Appearance

Plugins

Users

Tools

Settings

Twitter Bootstrap

Edit Flow

Collapse menu

Compare Fork: What I learned learning Rails / becoming a better teacher

Forked from [admin » What I learned learning Rails / becoming a better teacher](#)

Learn Rails they said. It's easy they said. I experienced learning Rails as everything but easy. It seemed that with every step I was slapped in the face with a new gem, exception or a whole new programming language. "You should really use JavaScript for that." ... and off I went to Codecademy to follow their JavaScript track. Even though I was surrounded by some great mentors, some days just looking at Avdi's Objects on Rails made my stomach cringe.

I'd like to share what I've learned, being confident with Rails after starting learning programming in the evening hours August last year. I'd like to offer you coders a different view on what is maybe too self-evident for you to adapt your vocabulary. Why would you coach at a Rails Girls event?

...

Learn Rails they said. It's easy they said. I experienced learning Rails as everything but easy. It seemed that with every step I was slapped in the face with a new gem, exception or a whole new programming language. "You should really use JavaScript for that." ... and off I went to Codecademy to follow their JavaScript track. Even though I was surrounded by some great mentors, some days just looking at Avdi's Objects on Rails made my stomach cringe.

I'd like to share what I've learned, being confident with Rails after starting learning programming in the evening hours August last year. I'd like to offer you coders a different view on what is maybe too self-evident for you to adapt your vocabulary. Why would you coach at a Rails Girls event?

...

Manually Merge Fork

Clicking "Manually Merge Fork" will save your changes above to the original post and mark the fork as merged.

Thank you for creating with [WordPress](#).

Version 3.6.1

editor is presented with diff
schedule changes to posts
integrates with notifications plugins
commit messages

Edit Flow

Requires: 3.4 or higher

Compatible up to: 3.5.2

Last Updated: 2013-1-31

Downloads: 61,388



... for 72 users



(...) empowers you to collaborate with your editorial team inside WordPress.

Calendar

Custom Statuses

Editorial Comments

Editorial Metadata

Notifications









Story Budget

User Groups



Edit Flow redefines your WordPress publishing workflow.

Enable any of the features below to take control of your workflow. Custom statuses, email notifications, editorial comments, and more help you and your team save time so everyone can focus on what matters most: the content.

<div>Calendar </div> <div>View upcoming content in a customizable calendar.</div> <div><div>Disable</div><div>Calendar Options</div></div>	<div>Custom Statuses </div> <div>Create custom post statuses to define the stages of your workflow.</div> <div><div>Disable</div><div>Edit Statuses</div></div>	<div>Dashboard Widgets </div> <div>Track your content from the WordPress dashboard.</div> <div><div>Disable</div><div>Widget Options</div></div>	<div>Editorial Comments </div> <div>Share internal notes with your team.</div> <div><div>Disable</div><div>Choose Post Types</div></div>
<div>Editorial Metadata </div> <div>Track details about your posts in progress.</div> <div><div>Disable</div><div>Configure</div></div>	<div>Notifications </div> <div>Update your team of important changes to your content.</div> <div><div>Disable</div><div>Configure</div></div>	<div>Story Budget </div> <div>View the status of all your content at a glance.</div> <div><div>Disable</div></div>	<div>User Groups </div> <div>Organize your users into groups to mimic your organizational structure.</div> <div><div>Disable</div><div>Manage User Groups</div></div>

Edit Flow is produced by [Daniel Bachhuber](#), [Mo Jangda](#), and [Scott Bressler](#), with special help from [Andrew Spittle](#) and [Andrew Witherspoon](#).
You're using Edit Flow v0.7.6.
Icons courtesy of the [Noun Project](#).
[Please give us your feedback, ideas, bug reports and comments](#) in the WordPress.org forums.

Revisionary

Requires: 3.0 or higher

Compatible up to: 3.6.1

Last Updated: 2013-8-19

Downloads: 18,741



4.7 out of 5 stars for 18 users



(...) enables qualified users to submit changes to currently published posts or pages. Contributors also gain the ability to submit revisions to their own published content.

pending revisions

scheduled revisions

enhanced revision management form

front-end preview display

new WordPress role: revisor

Features

This page enables **optional** adjustment of Revisionary's features. For most installations, the default settings are fine.

Role Definition

☒ Include capabilities for all custom post types in the WordPress Revisor role

☒ Prevent Revisors from editing other user's drafts

If checked, users lacking site-wide publishing capabilities will also be checked for the `edit_others_drafts` capability

Revisions

☒ Scheduled Revisions

If a currently published post or page is edited and a future date set, the change will not be applied until the selected date.

☒ Asynchronous Publishing

Publish scheduled revisions asynchronously, via a secondary http request from the server. This is normally preferable as it eliminates delay, but some servers do not support it.

☒ Pending Revisions

Enable some users to submit a revision for an existing published post or page which they cannot otherwise edit. Contributors can submit revisions to their own published content, and users who have the `edit_others_` capability (but not `edit_published_`) can submit revisions to other user's content.

These Pending Revisions are listed alongside regular pending content, but link to a Revisions management form. There the pending revision can be viewed, compared to other revisions, and approved or deleted by qualified editors. If the submitter set a future publish date, approval schedules delayed publication of the revised content.

☒ Prevent Revisors from editing others' revisions

☐ Strip html tags out of difference display

Email Notification

By default Email Editors and Administrators when a Pending Revision is submitted

By default Email original Author when a Pending Revision is submitted

☒ Email the original Author when a Pending Revision is approved

☒ Email the Revisor when a Pending Revision is approved

☒ Email Editors and Administrators when a Scheduled Revision is published

☒ Email the original Author when a Scheduled Revision is published

☒ Email the Revisor when a Scheduled Revision is published

Note: "by default" means Pending Revision creators can customize email notification recipients before submitting. For more flexibility in moderation and notification, install the [Press Permit Role Scoper](#) plugin.

Duplicate Post








Requires: 3.0 or higher
Compatible up to: 3.3.2
Last Updated: 2012-5-4
Downloads: 386,875



4.8 out of 5 stars for 154 users



(...) allows to clone a post or page, or edit it as a new draft.

<input type="checkbox"/>	Title	Status	Author	Categories	Tags		SEO Title	SEO Description	SEO Keywords		Date
<input type="checkbox"/>	wobbelb obbel- wobbelb obbel BubbleC onf! Edit Quick Edit Trash View Kopieer Nieuw concept Create branch	Published	Floor	Conference	—		No title 	No description 	No keywords 		2013/09/30 Published



Monday is hackathon day, right?

@floordrees

Thank you.