

Employee Data Analysis using Excel

STUDENT NAME: Flora.c

REGISTER NO: 122101963

DEPARTMENT: III B.com(cs)

**COLLEGE: Chevalier T.Thomas Elizabeth college
For women**



Edit with WPS Office

PROJECT TITLE



Employee Performance Analysis using Excel



Edit with WPS Office

AGENDA

- 1. Problem Statement**
- 2. Project Overview**
- 3. End Users**
- 4. Our Solution and Proposition**
- 5. Dataset Description**
- 6. Modelling Approach**
- 7. Results and Discussion**
- 8. Conclusion**



Edit with WPS Office

PROBLEM STATEMENT

High employee turnover is hurting our organization's productivity, morale, and finances, with a 25% increase over the past year.

Key reasons include lack of career growth, insufficient compensation, and poor work-life balance.

Our goal is to reduce turnover by 15% within the next 12 months.




Edit with WPS Office

PROJECT OVERVIEW

•
The project aims to reduce the organization's employee turnover rate, which has risen by 25% over the past year, impacting productivity, morale, and costs. We will identify root causes, such as career growth, compensation, and work-life balance, and implement strategies to achieve a 15% reduction in turnover within the next 12 months.



Edit with WPS Office



WHO ARE THE END USERS?

The end users of this project are the organization's employees and managers.

Employees will benefit from improved career development opportunities, better compensation, and enhanced work-life balance, while managers will experience reduced turnover, improved team stability, and higher productivity.

Additionally, the human resources team will utilize the strategies and tools developed to monitor and



Edit with WPS Office

OUR SOLUTION AND ITS VALUE PROPOSITION



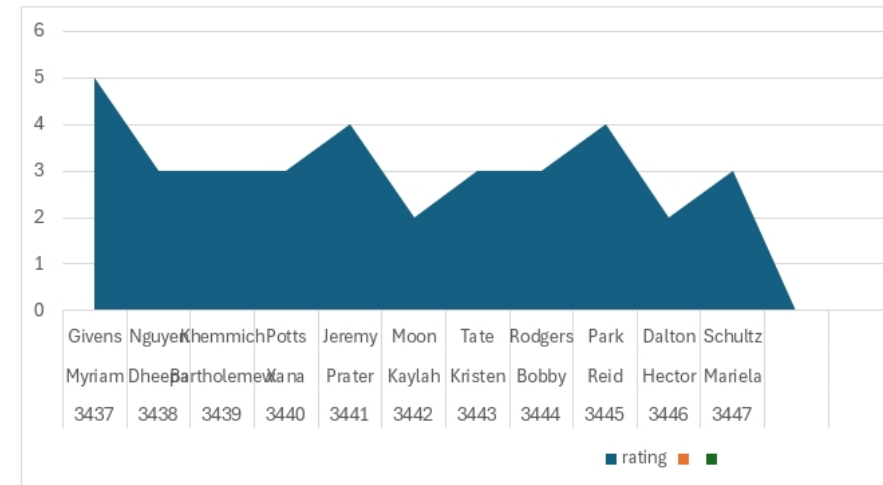
Our solution is a comprehensive employee retention strategy that focuses on improving career development opportunities, offering competitive compensation, and promoting better work-life balance. This approach aims to reduce turnover by enhancing employee satisfaction and engagement, leading to lower recruitment and training costs, improved productivity, and a stronger workplace culture. The value proposition is a more stable, motivated workforce that contributes to long-term organizational success and competitiveness.

Dataset Description

Our solution goes beyond traditional retention strategies by using data-driven insights to create a personalized employee experience. By leveraging predictive analytics, we can identify at-risk employees and proactively address their concerns with tailored career development plans, personalized incentives, and customized work-life balance initiatives

RATING OF AN EMPLOYEE IN SALES DEPARTMENT

employee	first name	last name	rating
3437	Myriam	Givens	5
3438	Dheepa	Nguyen	3
3439	Bartholem	Khemmich	3
3440	Xana	Potts	3
3441	Prater	Jeremy	4
3442	Kaylah	Moon	2
3443	Kristen	Tate	3
3444	Bobby	Rodgers	3
3445	Reid	Park	4
3446	Hector	Dalton	2
3447	Mariela	Schultz	3



Edit with WPS Office

THE "WOW" IN OUR SOLUTION

- We will employ predictive modeling techniques, including logistic regression and machine learning algorithms like decision trees and random forests, to analyze employee data and identify factors influencing turnover. This approach will enable us to forecast which employees are at risk of leaving and understand the underlying causes, allowing for targeted interventions such as personalized development plans and tailored incentives to reduce turnover and improve overall employee satisfaction.



MODELLING

Microsoft Excel spreadsheets allow individuals to organize and display their data visually with models. Excel models are an effective way to forecast future events and occurrences. Learning about Excel modeling can help you make better decisions and predictions for your organization based on past data.



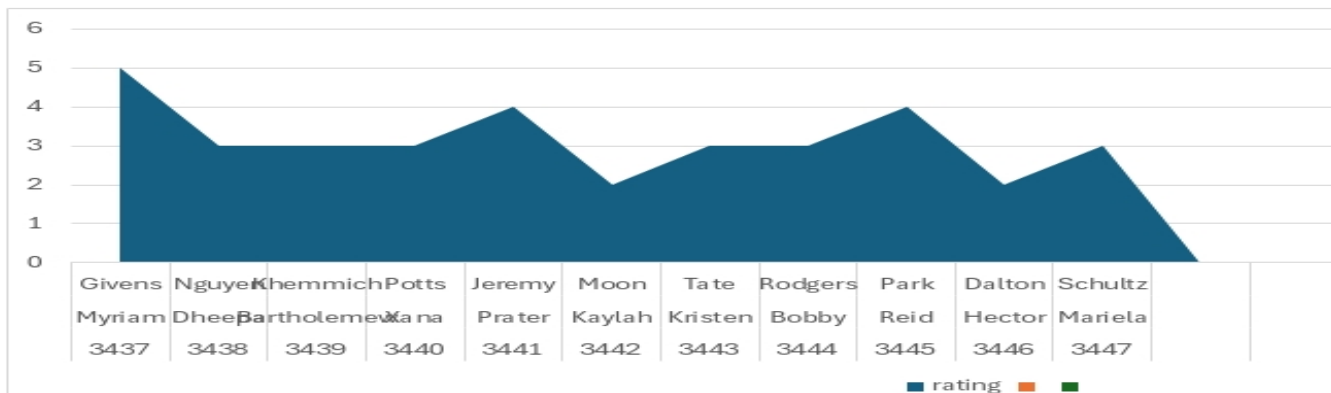
Edit with WPS Office

RESULTS

RATING OF AN EMPLOYEE IN SALES DEPARTMENT

employee first name last name rating

3437	Myriam	Givens	5
3438	Dheepa	Nguyen	3
3439	Bartholem	Khemmich	3
3440	Xana	Potts	3
3441	Prater	Jeremy	4
3442	Kaylah	Moon	2
3443	Kristen	Tate	3
3444	Bobby	Rodgers	3
3445	Reid	Park	4
3446	Hector	Dalton	2
3447	Mariela	Schultz	3



Edit with WPS Office

conclusion

By leveraging predictive modeling to identify key turnover factors and implementing targeted retention strategies, we aim to reduce employee turnover by 15% within a year. This approach will enhance employee satisfaction, lower recruitment and training costs, and improve overall productivity and morale, leading to a more stable and successful organization.



Edit with WPS Office