

Credit Card Transaction Report

Revenue

57M

Total Interest

8.0M

Amount

45.5M

Count

667.2K

card_category	Sum of Revenue	Sum of total_trans_amt	Sum of interest_earned
Blue	47188612	37840749	6614173
Gold	2533682	2091362	384755
Platinum	1135608	953314	161629
Silver	5659109	4647596	821923
Total	56517011	45533021	7982480

Q4

Q3

Q2

Q1

Weeks

All

Gold

Silver

Blue

Platinum

F

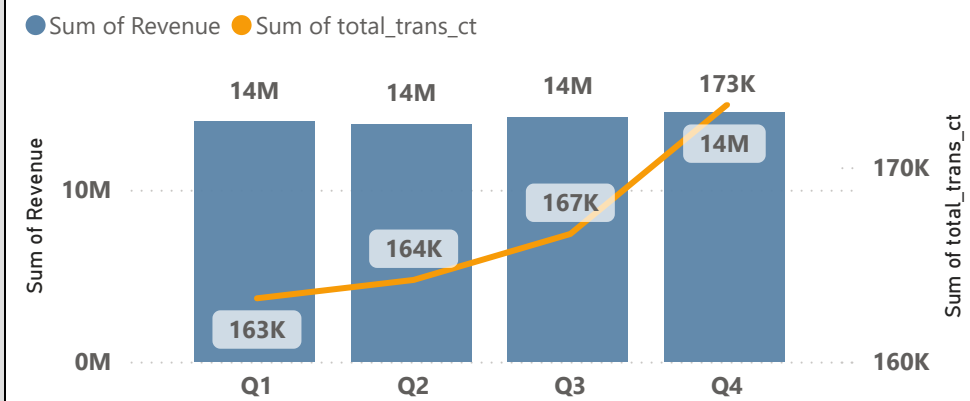
M

Low

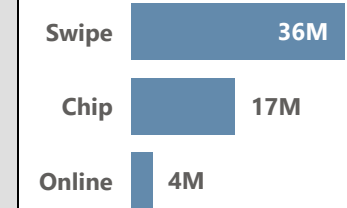
Medium

High

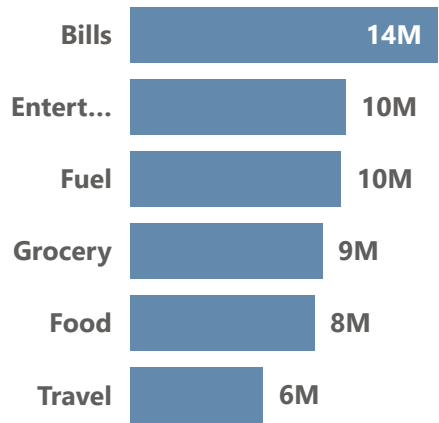
QTR Revenue and Total_trans_ct



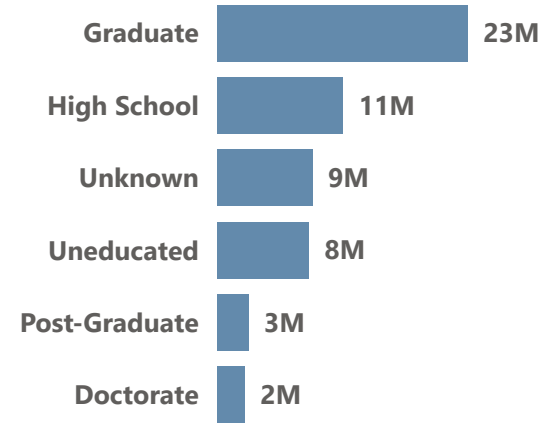
Revenue by Usage



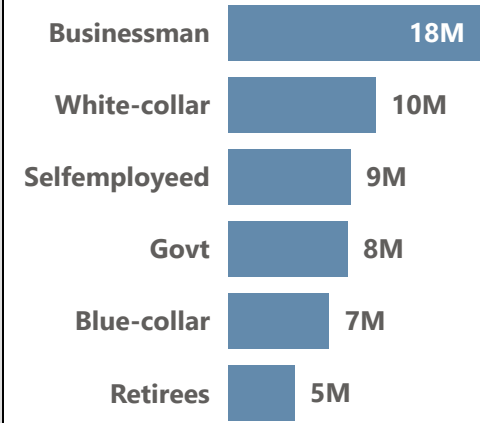
Revenue by Expenditure Type



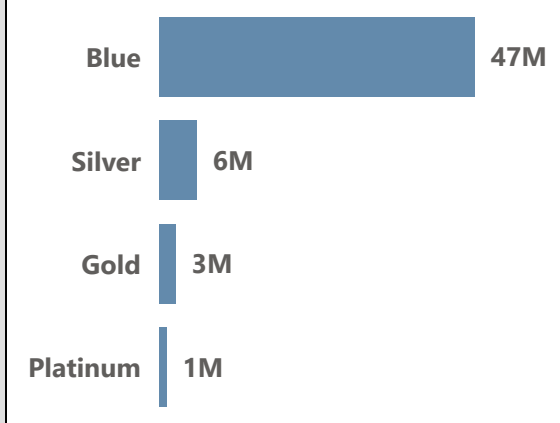
Revenue by Education



Revenue by Job



Revenue by Cards



Credit Card Customer Report

Revenue

57M

Total Interest

8.0M

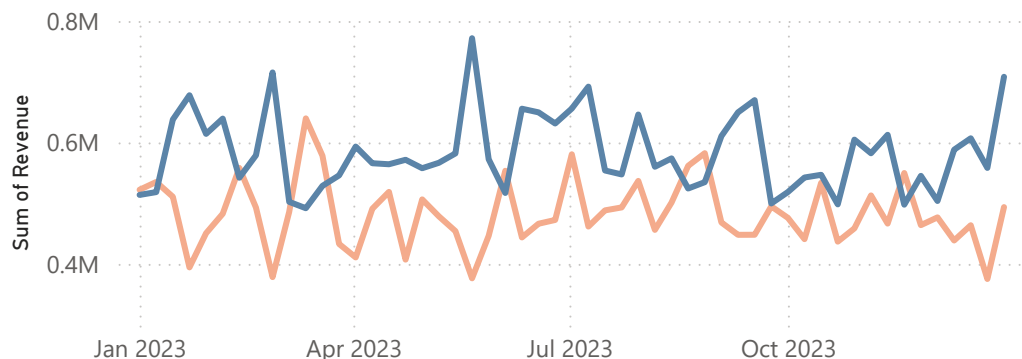
Income

588M

CS Score

3.2

Weekly Revenue



Q4

Q3

Q2

Q1

Weeks

All

Gold

Silver

Blue

Platinum

Swipe

Online

Chip

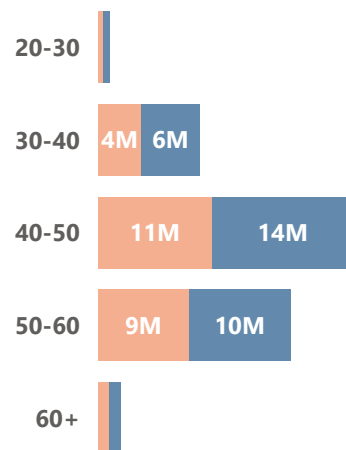
M

31M

F

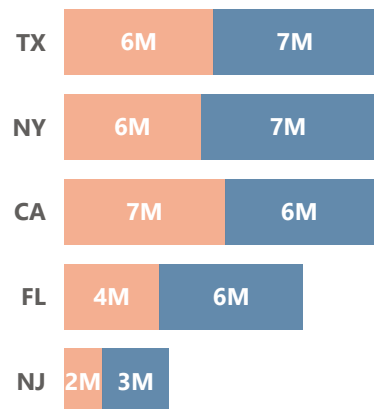
26M

Revenue by Age

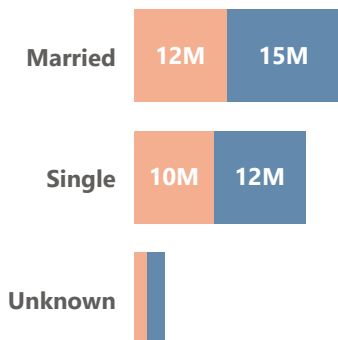


customer_job	Sum of Revenue	Sum of interest_earned	Sum of income
Blue-collar	7040606	967751	73516911
Businessman	17697472	2584604	190350431
Govt	8335534	1182231	90834727
Retirees	4617448	641692	49619308
Selfemployeed	8542826	1141510	77659931
Total	56517011	7982480	587599783

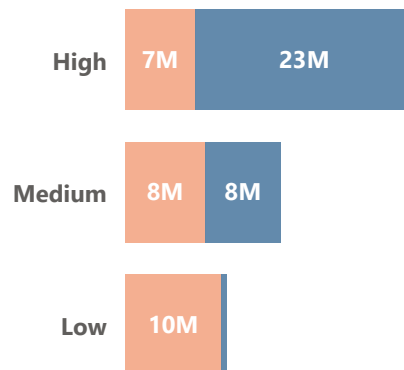
Top 5 States



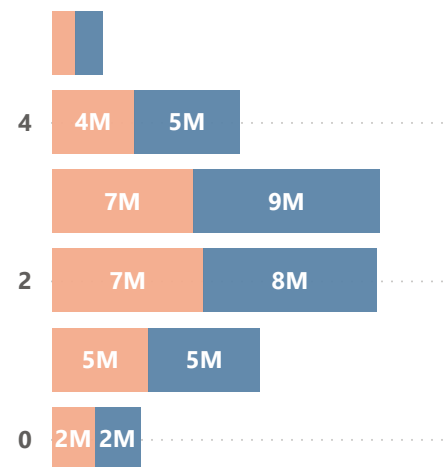
Revenue By Marital Status



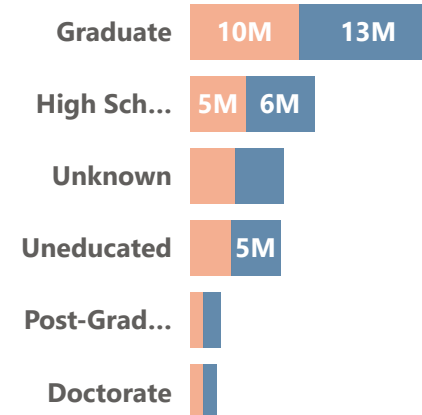
Revenue by Income



Revenue by Dependents



Revenue by Education



customer_job	0	1	Total
Blue-collar	14.75%	0.85%	15.60%
Businessman	17.81%	0.99%	18.80%
Govt	14.00%	1.10%	15.10%
Retirees	9.16%	0.61%	9.77%
Selfemployeed	23.87%	1.66%	25.53%
White-collar	14.35%	0.85%	15.19%
Total	93.94%	6.06%	100.00%

week_num	week_num2	Sum of Revenue	Current_week_revenue	Previous_week_revenue	WOW_Revenue
Week-53	53	1201601	1201601	933134	28.8%
Week-52	52	933134	933134	1070439	-12.8%
Week-51	51	1070439	1070439	1026549	4.3%
Week-50	50	1026549	1026549	980152	4.7%
Week-49	49	980152	980152	1008777	-2.8%
Week-48	48	1008777	1008777	1047120	-3.7%
Week-47	47	1047120	1047120	1078915	-2.9%
Week-46	46	1078915	1078915	1094927	-1.5%
Week-45	45	1094927	1094927	1063063	3.0%
Week-44	44	1063063	1063063	934631	13.7%
Week-43	43	934631	934631	1080205	-13.5%
Total		56517011	1201601	933134	28.8%

activation_30_days	%GT Count of activation_30_days
0	42.54%
1	57.46%
Total	100.00%

Sum of Revenue by card_category

