



Region
All

Country
All

Year of study
2015 2019

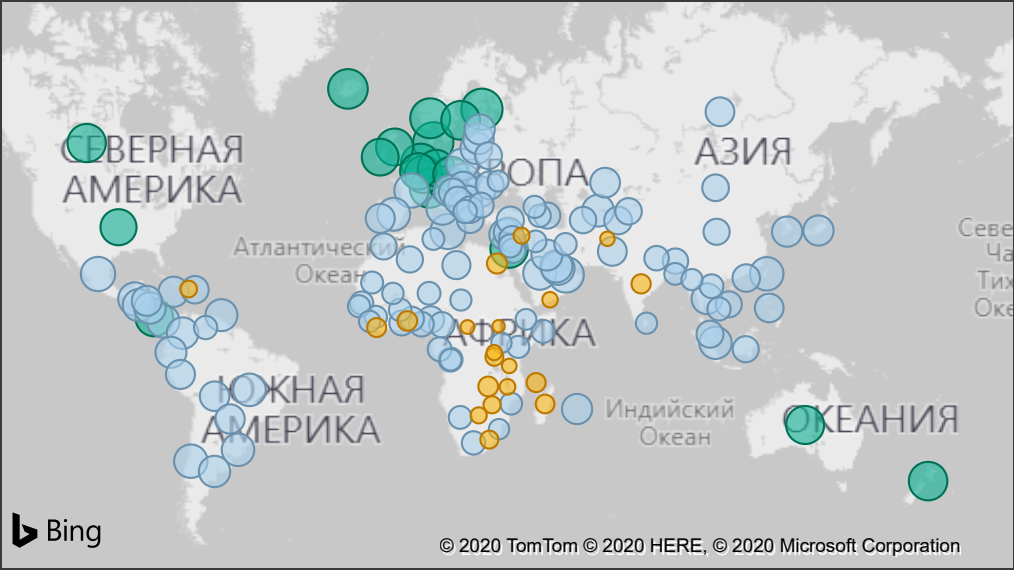
Happiness Rank
1 156

Key factors of happiness

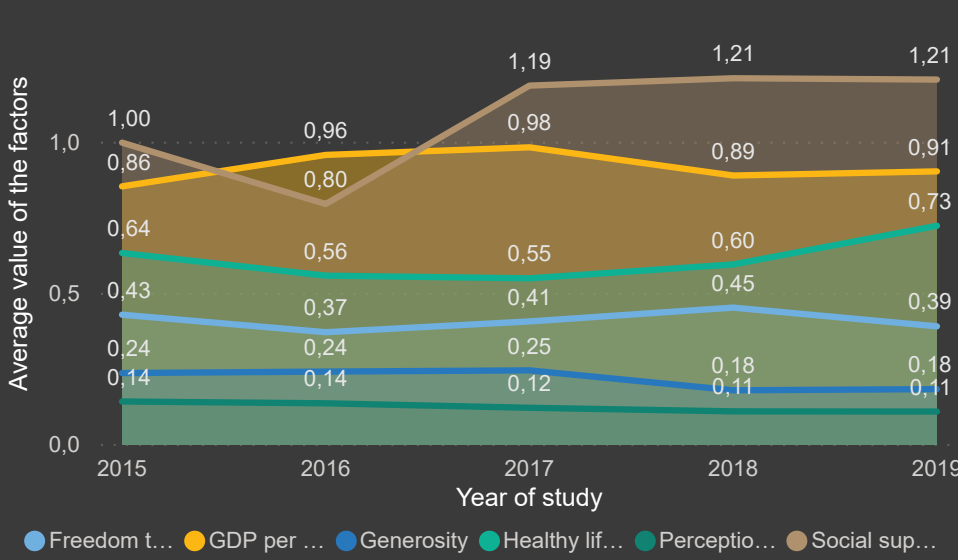
- GDP per capita
- Social support
- Healthy life expectancy
- Freedom to make life choices
- Generosity
- Perceptions of corruption

* the calculations do not take into account the residual dystopian metric - the dystopian index (1,85) + the residual value or unexplained value for each country.

Level of happiness in the world (indicated 20 best (green) / 20 worst (yellow))

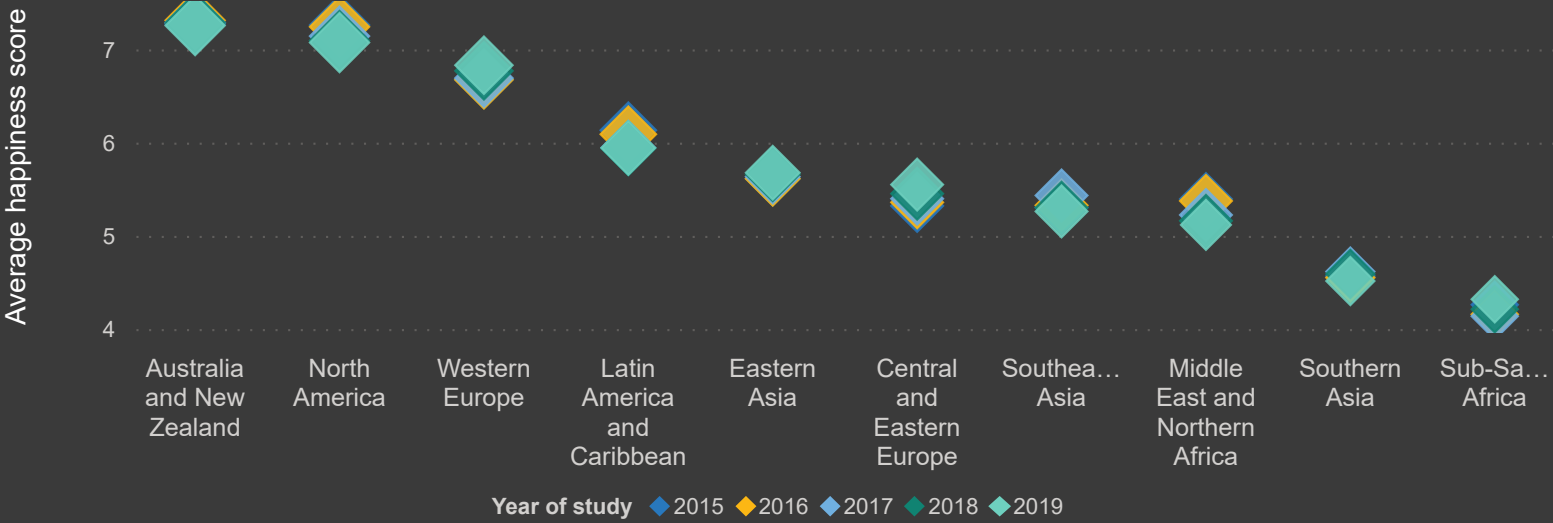


The average value of the factors of happiness in terms of years

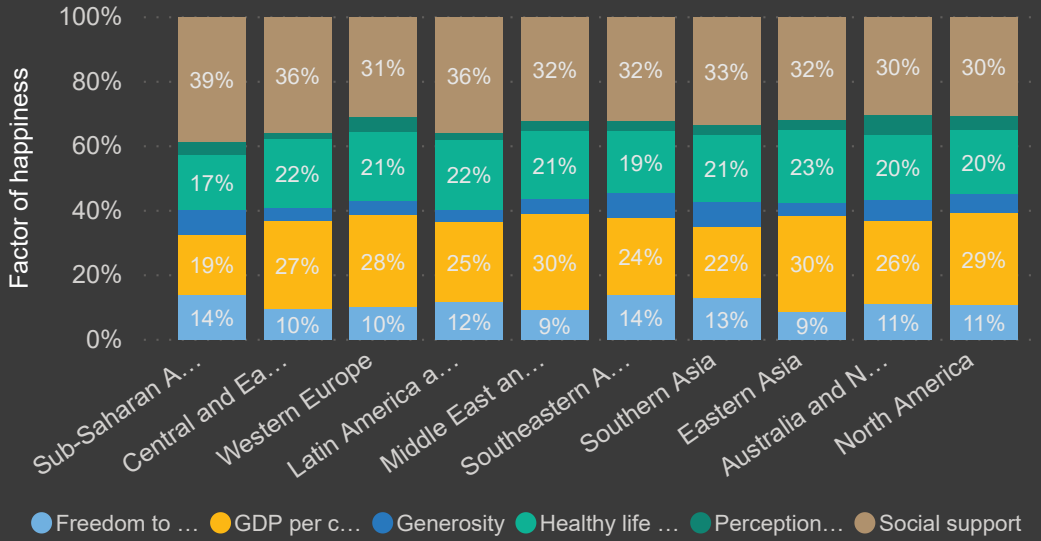


Data by region

The average happiness score by region



Share of happiness index factors in 2019



Data for leading countries

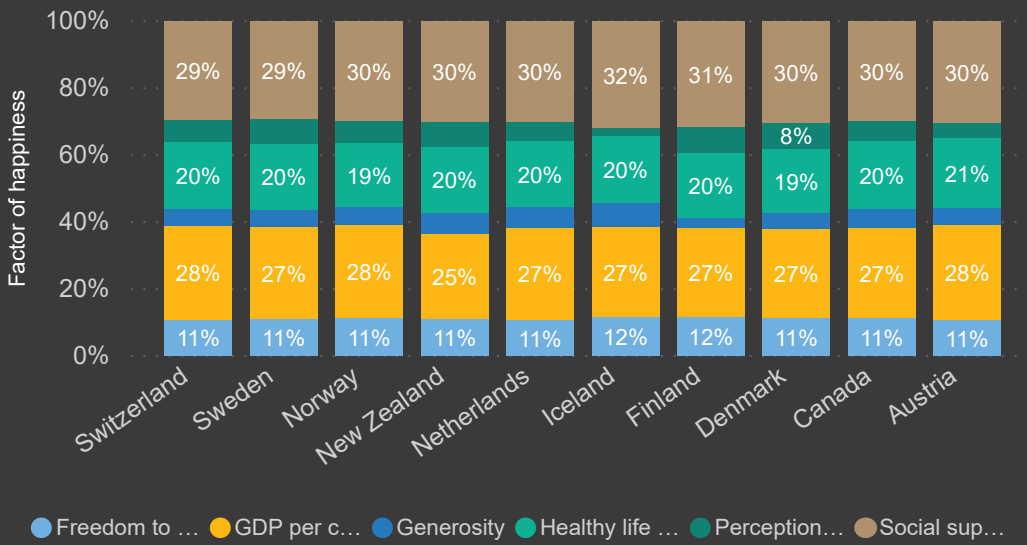
Matrix data by country leaders (Happiness score)

Country	2015	2016	2017	2018	2019
Switzerland	7,59	7,51	7,49	7,49	7,48
Sweden	7,36	7,29	7,28	7,31	7,34
Norway	7,52	7,50	7,54	7,59	7,55
New Zealand	7,29	7,33	7,31	7,32	7,31
Netherlands	7,38	7,34	7,38	7,44	7,49
Iceland	7,56	7,50	7,50	7,50	7,49
Finland	7,41	7,41	7,47	7,63	7,77
Denmark	7,53	7,53	7,52	7,56	7,60
Canada	7,43	7,40	7,32	7,33	7,28
Austria					7,25
Australia	7,28	7,31	7,28	7,27	

Matrix data by country leaders (Happihess rank)

Country	2015	2016	2017	2018	2019
Switzerland	1	2	4	5	6
Sweden	8	10	9	9	7
Norway	4	4	1	2	3
New Zealand	9	8	8	8	8
Netherlands	7	7	6	6	5
Iceland	2	3	3	4	4
Finland	6	5	5	1	1
Denmark	3	1	2	3	2
Canada	5	6	7	7	9
Austria					10
Australia	10	9	10	10	

Share of happiness index factors in 2019



The interaction of the factors of happiness with GDP per capita

