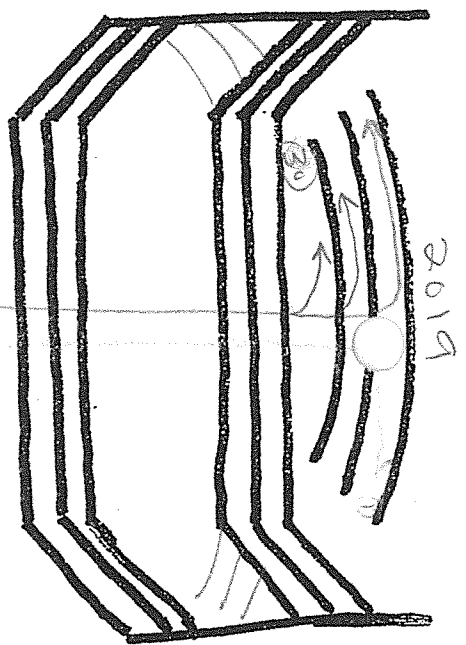


Juniors
 Juniors
 Juniors
 Juniors (CC)
 Juniors (CC) ①
 TB ③④
 TB
 TB
 TB ①
 10B/JR/SR ①
 ① 10B/JR/SR



K+ Jr - Bas. Sop
 Seniors CC Non TB/GN ①
 Seniors ③⑤
 Non
 CC/10B/GN ①
 Treble ⑤⑤
 Treble
 Treble
 Treble
 Treble
 GN ①
 GN ①

Rows:
 3-6/5/B

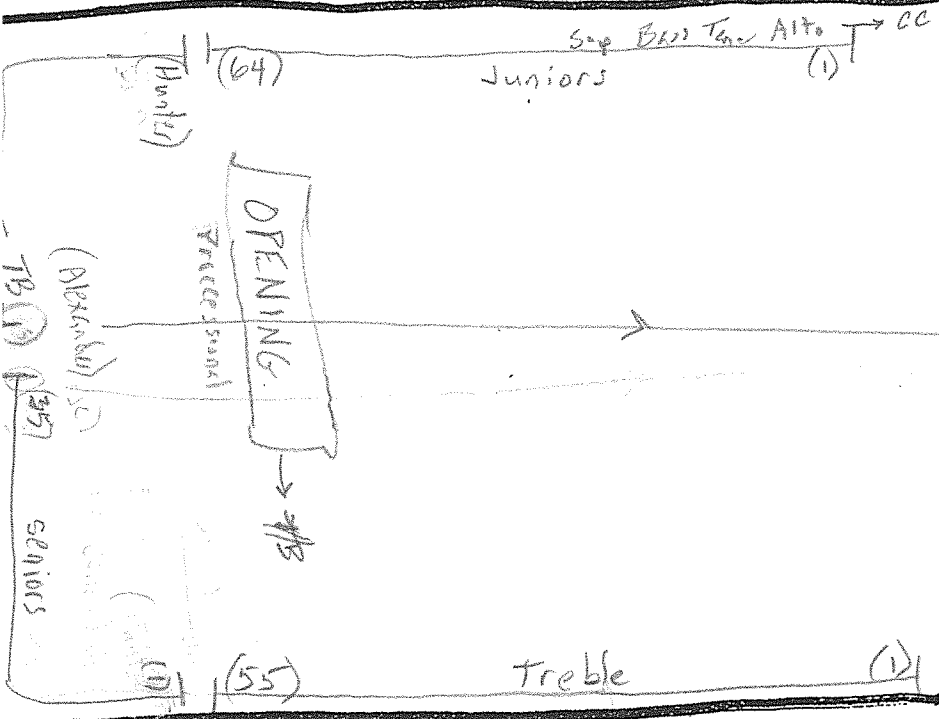
SL Top: Pew 3 us ①
 SR Bottom: Pew 6 DS ⑤⑦

7-11 Juniors

SL Top: Pew 7 us ①
 SR Bottom: Pew 11 DS ⑤⑦
 CC: Pew 1-8

1-2 10B JR/SR
 SL 13: Pew 1 DS ①
 SR 12: Pew 2 us ⑦

①



Rows:

3-7 Treble

SR bottom: Pew 3 us ①
 SL Top: Pew 7 DS ⑤⑦

8-10 Seniors Non CC/10B/GN

SR Bottom: Pew 8 us ①
 SL Top: Pew 10 DS ③⑤

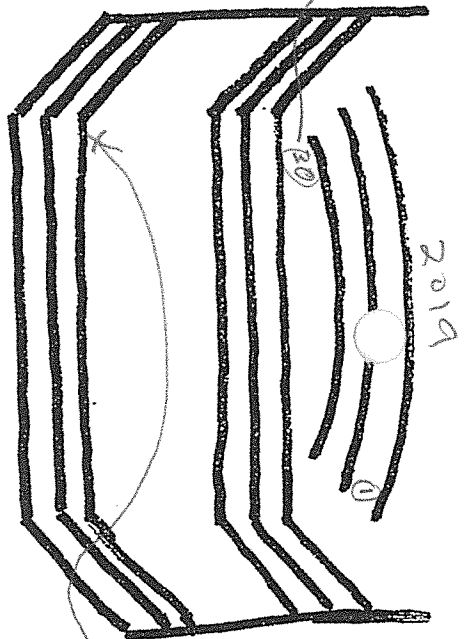

11 Seniors CC-Non 10B/GN

SR Top: Pew 11 DS ①
 SL Bottom: Pew 11 us ⑤

1-2 GN

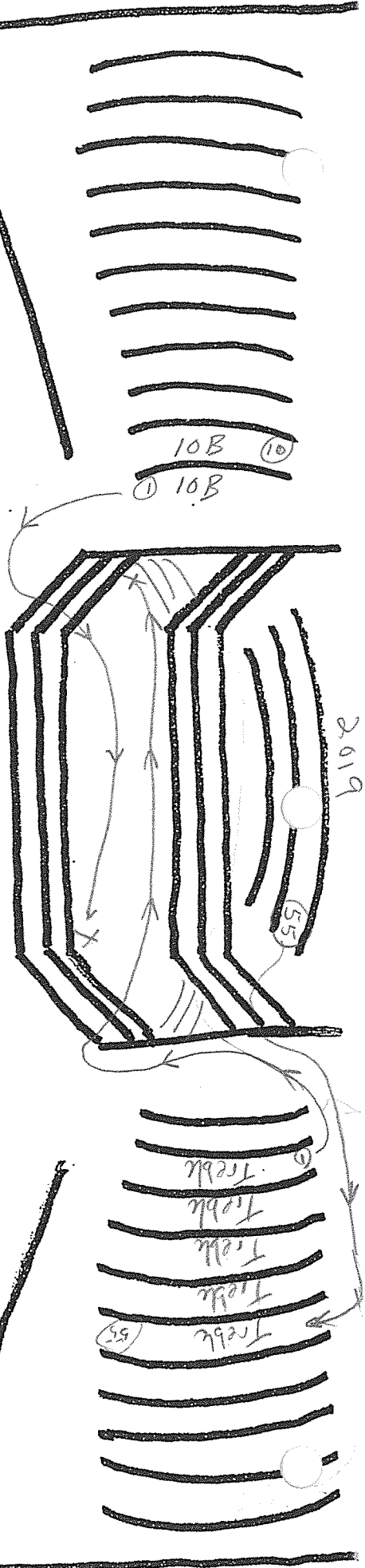
SR 13: Pew 1 DS ①
 SL 13: Pew 2 us ③⑤

1. Perform
2. ③D leads wall side to Row 6
3. Normally, CC would join Rows but Will is the only CC & he is also 16B.
4. GN will perform as you exit
 1. ① enters SL
 2. GN exits SR
 3. Kirsten & Rachel? move to stage



②

T/B CHOIR → Treble
(GN)



1. SR Bottom = Row 3 US ①
- SL Top = Row 7 DS ⑤⑤
2. GN performs as you enter
(Kristen joins after GN)

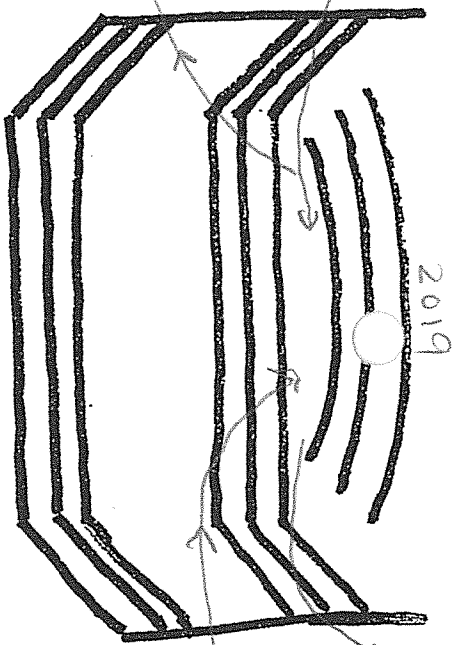
After 10B performs:

3. ① Leads Wall side to SR bottom
4. Perform
5. ⑤⑤ leads wall side to Row 7
CC goes to risers
6. 10B performs as you exit
 1. ① enters SR
 2. ①⑤ exits SL
 3. CC moves to risers

TREBLE CHAIR
(10B)

③

26) Juniors CC
Juniors CC ①




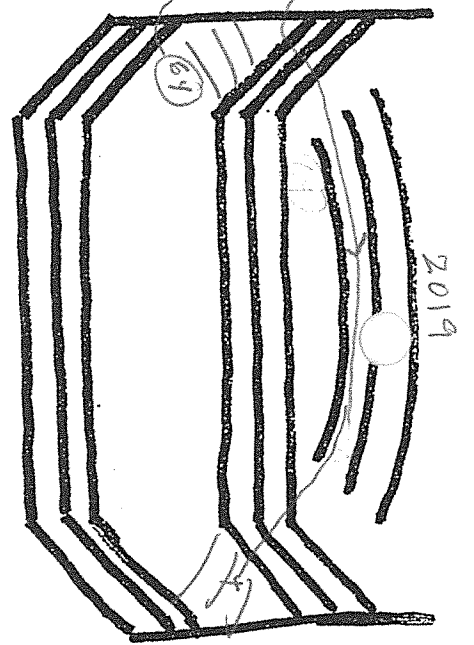

GN CC
GN CC
Seniors CC/Non 10B/12B ②

1. 10B performs as you enter.
2. Treble Chorus CC moves to position
3. Row 7 (HL) enters SR wall
4. GN CC enters from Rows 1, 2 (HR) SL
5. Row 11 (HR) enters SL
6. 10B CC moves to place after performing
7. 10B Non CC exits SR to Rows 1, 2.
8. Perform
9. Seniors & Treble exit SL wall
10. 10B exit SR
11. Juniors stay on stage
12. GN performs as you exit

CHAMBER CHOIR

(GN)


(4)



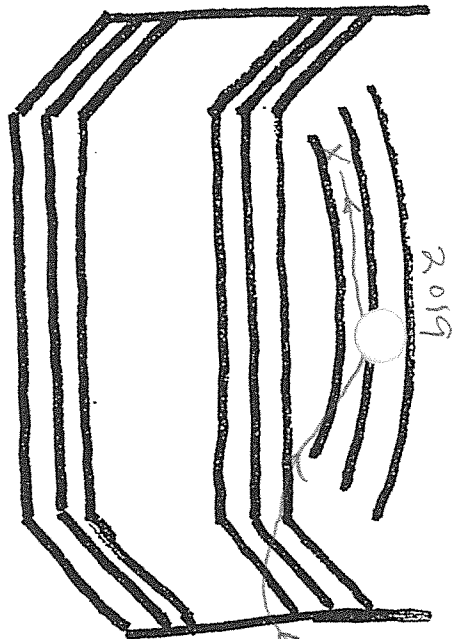
1. GN performs as you enter
2. Juniors CC remain on risers
3. Paws 9-11 enter wall (27)
4. Perform
5. 64 exits SR wall
6. 10B performs as you exit.

(5)

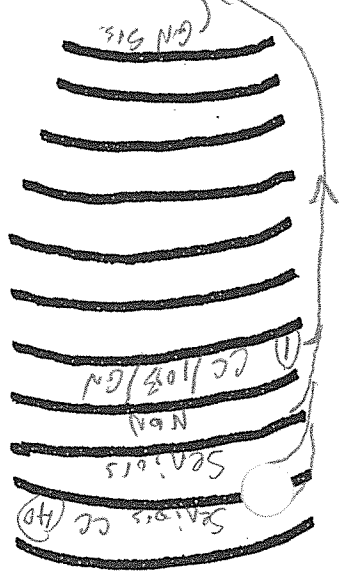
JUNIORS
(10B) → Seniors



1. 10B performs as you enter
2. GN seniors enter SL wall
3. ① enters from Pen 8 wall
- SL
4. 10B seniors move to risers
5. Perform
6. Begin Thanksgiving




2019

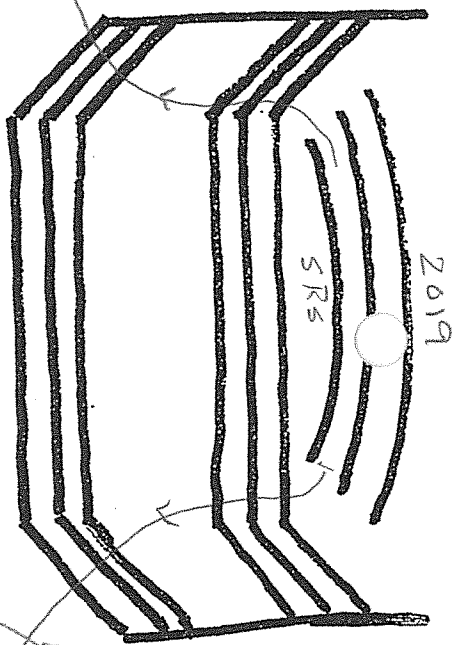


SENIORS → A11


6



1. Senior T/B start song
2. When All Seniors start the chorus, ALL stand together start moving
3. When we start the chorus
4. 10B/Juniors go 1st from HL
5. GA/Treble 1st from HR
6. SEs walk down to complete the circle.
7. DO NOT WALK on the "Hold on" sections.



Scrapped



THANKSGIVING

7