

Sign-up/Sign-in Demo Script

Info

Persona	<ol style="list-style-type: none">1. I'm a developer who wants to take advantage of the Fortellis developer network features. <p>OR</p> <ol style="list-style-type: none">2. I'm an entity principal, a manager in charge of a company's automotive business on Fortellis. <p>OR</p> <ol style="list-style-type: none">3. I'm a consumer who wants to purchase a solution (app) on the marketplace.
Motivation	<p>Developer: access to automotive APIs and the ability to publish a software solution, API implementation or API spec.</p> <p>Entity principal: access to entity management on the Fortellis platform</p> <p>Consumer: the ability to purchase solutions on Marketplace, Fortellis' ecommerce platform.</p>
Assumptions	I have a working email address that has not already been used to sign up on Fortellis.

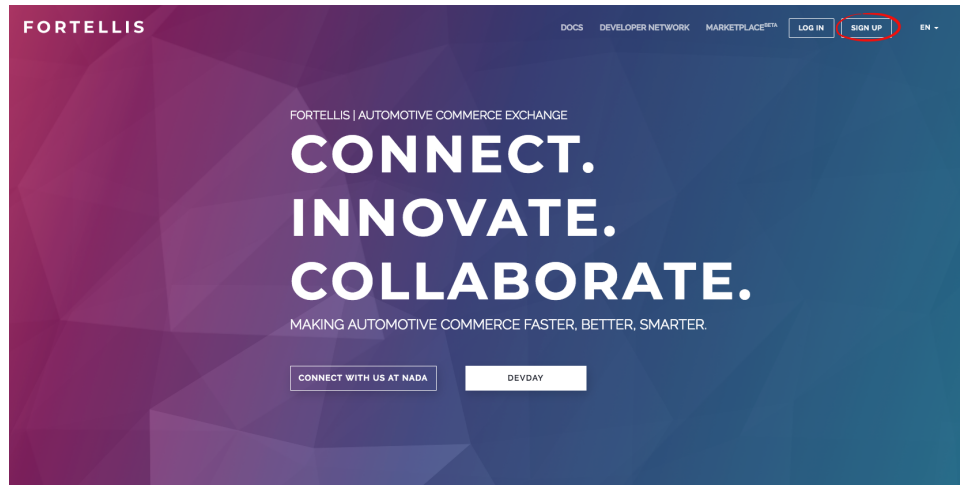
Links

Global landing page	https://fortellis.io
---------------------	---

Script

Navigate to Fortellis.io.	Go to https://fortellis.io
---------------------------	---

Click "SIGN UP".

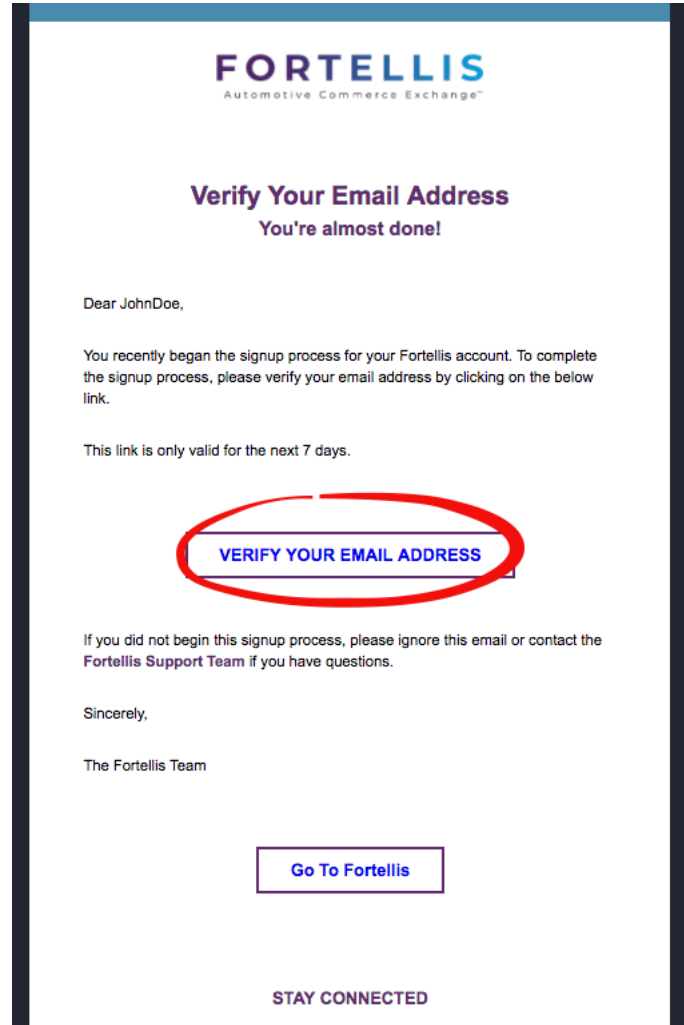


Enter your user information, agree to the developer terms, and click submit.

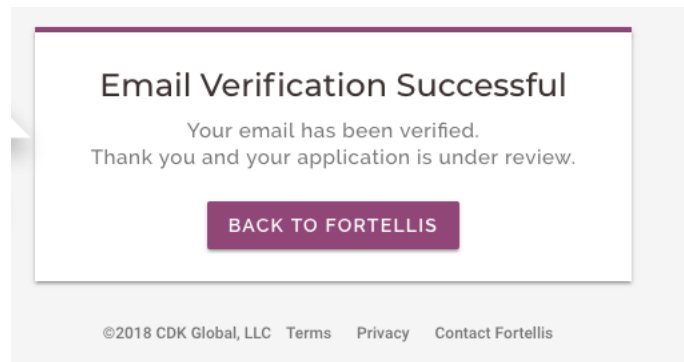
The image shows the Fortellis account creation form. The header includes a back arrow and the Fortellis logo. The main heading is "Create a Fortellis Account" with a subtext: "Your email address will be your Fortellis ID for the developer API portal and marketplace on the Fortellis platform." The form is divided into two main sections: "User Information" and "Security Question". The "User Information" section includes fields for First name*, Last name*, Phone number*, Email*, Enter new password*, and Confirm password*. Below these fields is a note: "Must be at least 8 characters long, have mixed capitalization, have at least 1 number and must not contain your email." The "Security Question" section includes a dropdown for "Choose a Question*" and a text field for "Answer*". Below these fields are two checkboxes: "I agree to the Developer Terms*" (unchecked) and "Subscribe to our updates (optional)" (checked). At the bottom of the form, there is a text input for "To continue, please confirm you are not a robot." and a CAPTCHA widget with the text "I'm not a robot" and the reCAPTCHA logo. A "SUBMIT" button is located at the bottom right of the form. A link "Already have an account? Log In" is located at the bottom left of the form.

Check your email
for a new
message from
Fortellis.

Click “VERIFY YOUR EMAIL ADDRESS”.



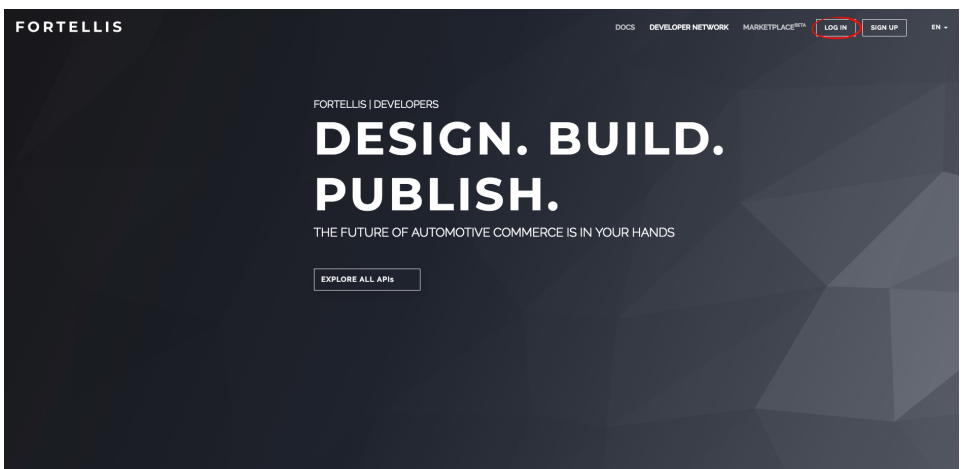
Your registration was successful. Click “BACK TO FORTELLIS”.



Before you can access the features of the Fortellis developer network your account will have to be approved by a Fortellis representative.



Click “LOG IN” in the upper righthand corner.



Enter your Fortellis login information and click "LOG IN".

Fortellis Account

Welcome to your Fortellis Automotive Commerce Exchange Account.

Please enter your email and password to log in.

Email*

johnDoe@gmail.com

Enter Password*

.....

LOG IN

Don't have an Account? [Sign Up.](#)

[Forgot Your Password?](#)