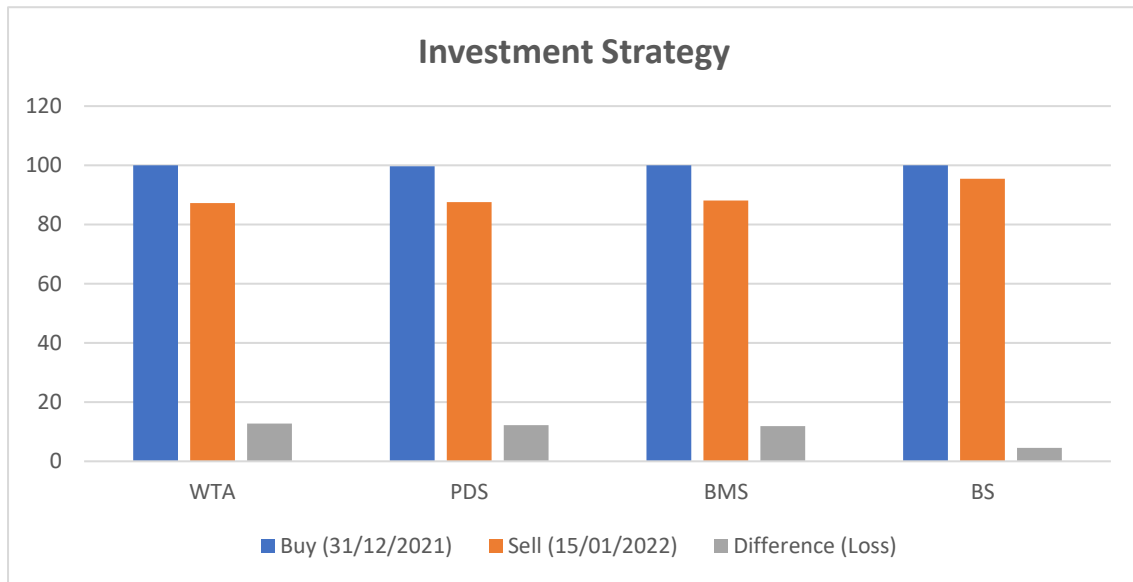


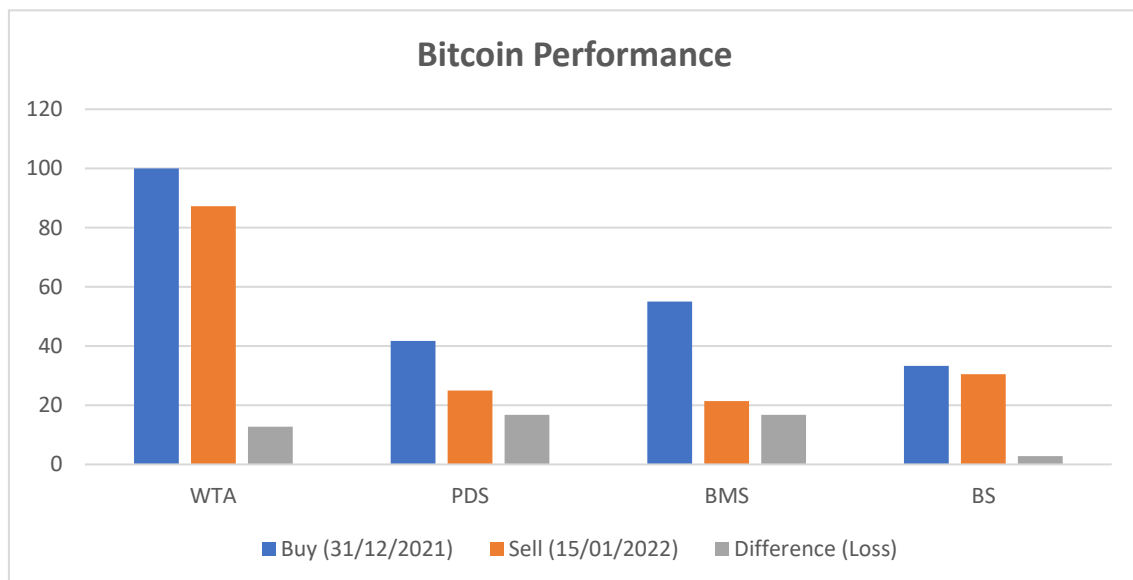
### Investment Strategy Data

Strategy	Buy (31/12/2021)	Sell (15/01/2022)	Difference (Loss)	
WTA	100	87.27	12.73	
PDS	99.7	87.52	12.18	
BMS	100	88.14	11.86	
BS	100	95.46	4.54	



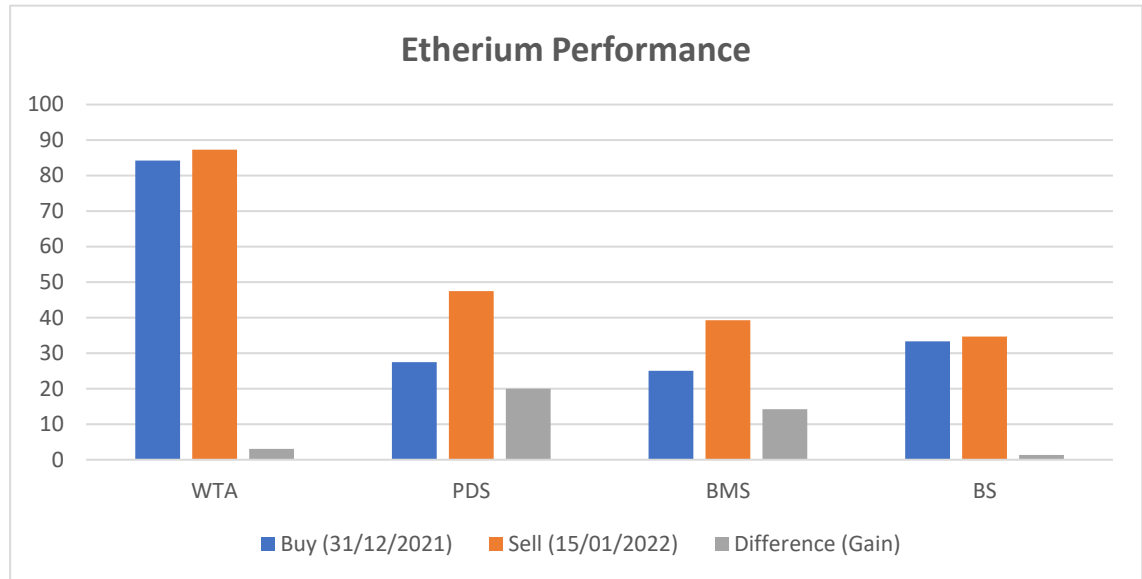
### Bitcoin Performance Data

Strategy	Buy (31/12/2021)	Sell (15/01/2022)	Difference (Loss)	
WTA	100	87.27	12.73	
PDS	41.7	24.98	16.72	
BMS	55	21.43	16.72	
BS	33.3	30.47	2.83	



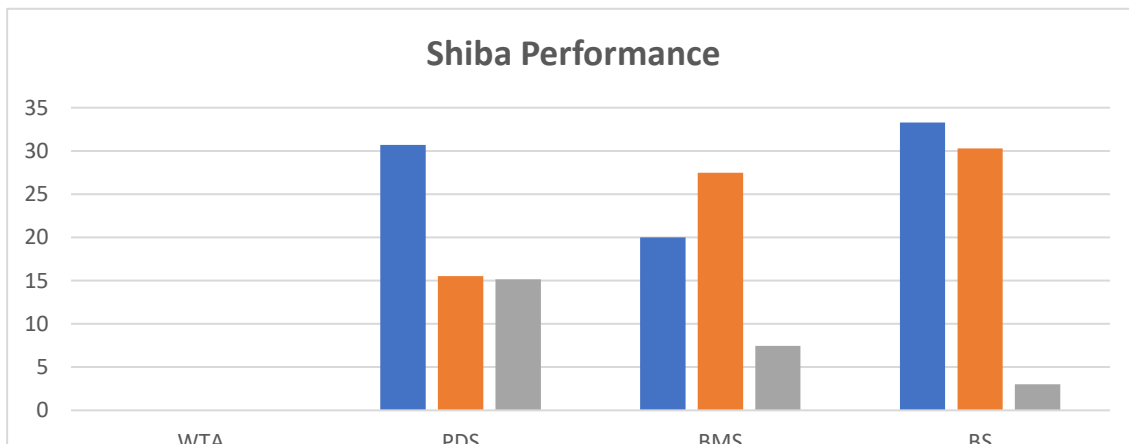
### Etherium Performance Data

Strategy	Buy (31/12/2021)	Sell (15/01/2022)	Difference (Gain)	
WTA	84.19	87.27	3.08	
PDS	27.5	47.5	20	
BMS	25	39.25	14.25	
BS	33.3	34.69	1.39	



### Shiba Performance Data

Strategy	Buy (31/12/2021)	Sell (15/01/2022)	Difference (Loss)	
WTA	0	0	0	
PDS	30.7	15.54	15.16	
BMS	20	27.46	7.46	
BS	33.3	30.3	3	



WTA

FDS

DIVIS

DS

■ Buy (31/12/2021) ■ Sell (15/01/2022) ■ Difference (Loss)