

Sales Dashboard

Item Type

All

Outlet Identifier

All

Outlet Size

High

Small

Medium

\$1,20M

TOTAL SALES



\$141

AVG SALES



8 523

NUM OF ITEMS



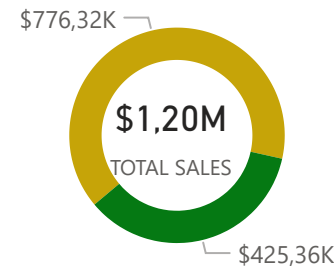
3,9

AVG RATING



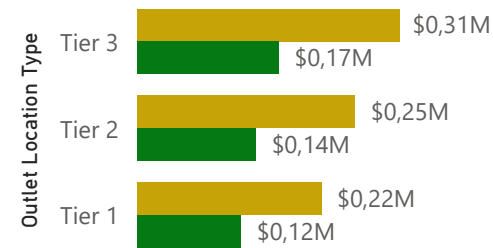
FAT CONTENT

Low Fat Regular

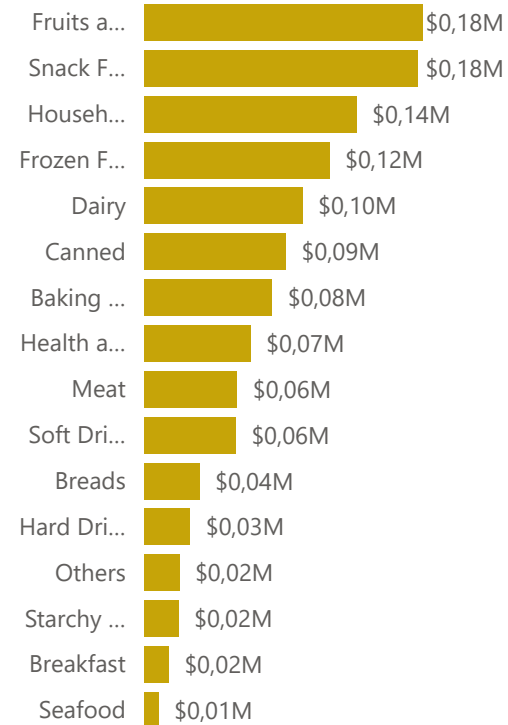


FAT BY OUTLET

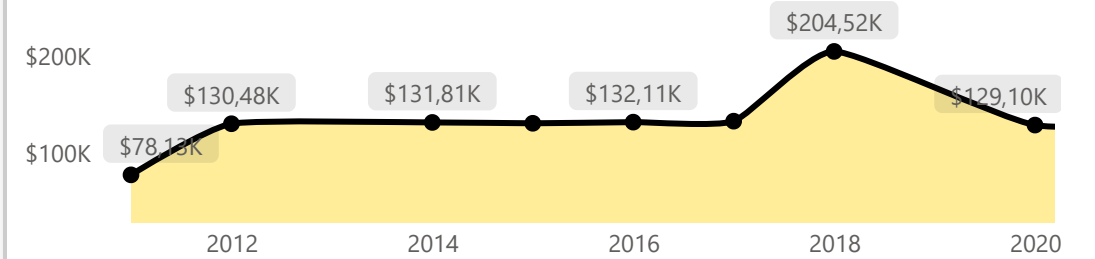
Low Fat Regular



Item Type

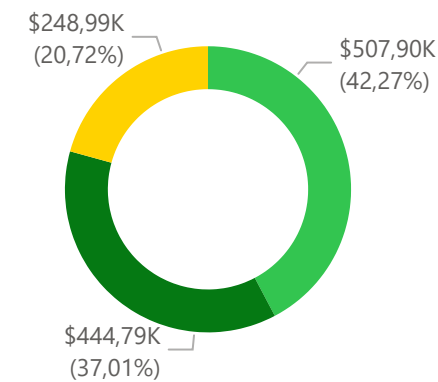


Outlet Establishment

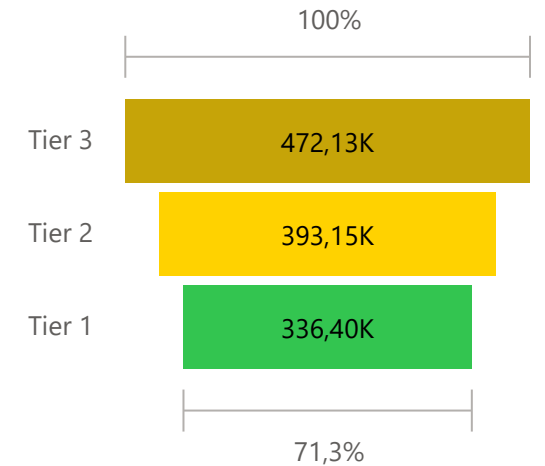


Outlet Size

Medium Small High



Outlet Location



OUTLET TYPE

Outlet Type	Total Sales	Num of items	Avg SALES	Avg Rating	Item Visibility
Supermarket Type2	\$131K	928	\$142	3,93	0,06
Supermarket Type3	\$131K	935	\$140	3,91	0,06
Grocery Store	\$152K	1 083	\$140	3,93	0,10
Supermarket Type1	\$788K	5 577	\$141	3,92	0,06