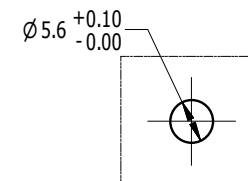
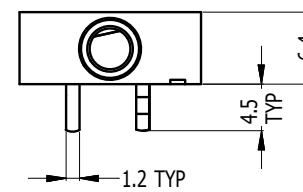
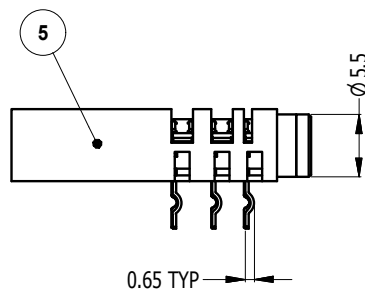
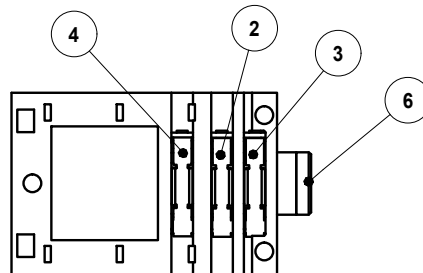
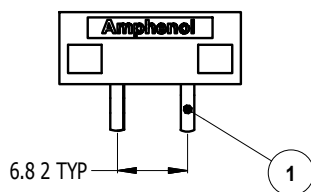
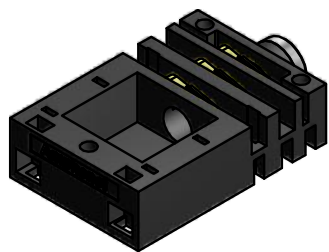


3D VIEW

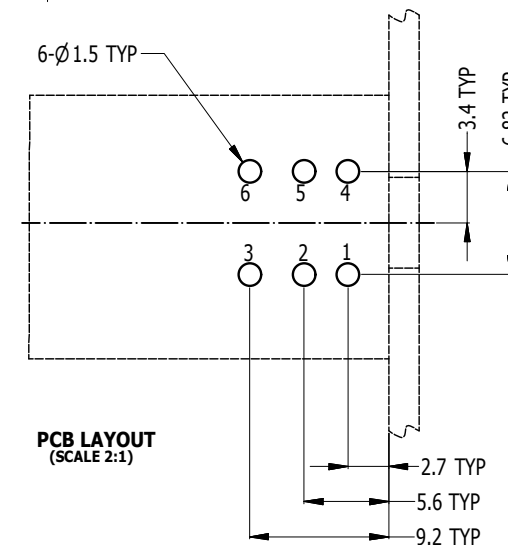
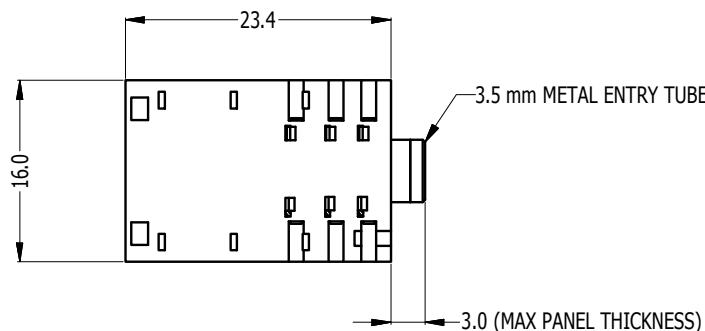


PANEL CUTOUT
(SCALE 1:1)



SCHEMATIC CHART

ACJM-NH35	ACJS-NH35



PCB LAYOUT
(SCALE 2:1)

PART NUMBER TABLE	
PART NUMBER	DESCRIPTION
ACJM-NH35	3.5mm MONO PHONE JACK
ACJS-NH35	3.5mm STEREO PHONE JACK

6	METAL TUBE	BRASS - Ni PLATED	1
5	HOUSING	PA66 - BLACK	1
4	TIP CONTACT	65Mn T=0.3mm - Ag PLATED	1
3	SLEEVE CONTACT	65Mn T=0.3mm - Ag PLATED	1
2	RING CONTACT	65Mn T=0.3mm - Ag PLATED	1
1	CONTACT SHUNTS	H62(C2680) T=0.3mm - Ag PLATED	3
ITEM	DESCRIPTION	MATERIAL	QTY

UNLESS OTHERWISE SPECIFIED TOLERANCE TO BE	
LINEAR	ANGULAR
X ±0.50	X° ±1
X,X ±0.25	X,X° ±30°
X,X,X ±0.10	X,X,X° ±15°

THIS DOCUMENT IS THE PROPERTY OF AMPHENOL AUSTRALIA PTY. LTD.
. NO PART THEREOF MAY BE REPRODUCED AND USED
WITHOUT THE PRIOR WRITTEN CONSENT OF THE OWNER

CAD FILE	55010385000111	DRN:	T.N	DATE:	28/09/06
MATL:	REFER TO COMPONENT	CKD:	M.H	DATE:	24/01/11
FINISH:	REFER TO COMPONENT	APP'D:	P.M	DATE:	24/01/11

BREAK ALL SHARP EDGES
AND REMOVE ALL BURRS

DO NOT SCALE

DIMENSIONS IN MILLIMETRES

THIRD ANGLE
PROJECTION

REVISION HISTORY				
1	CORRECT PCB PROFILE FROM STRAIGHT TO RETAINER STYLE, REF LOCATION 4D	MH	24/01/11	8978
0	FIRST ISSUED	M.H	09/02/09	8798
REV	DESCRIPTION	BY	DATE	CHG NOTE
TITLE:				
3.5mm HORIZONTAL JACK		Amphenol		
DRAWING NO.		55010385-001-1		
SIZE: A4		SHEET 1/1		

SEE TABLE

Mouser Electronics

Authorized Distributor

Click to View Pricing, Inventory, Delivery & Lifecycle Information:

[Amphenol:](#)

[ACJM-NH35](#) [ACJS-NH35](#)