

FRANKRIS ANALYSIS OF THE DJIA STOCK MARKET DATA FROM 2006 - 2018

STOCKS/COMPANY

All

NO. OF SHARES

All

HIGH COST

All

LOW COST

All

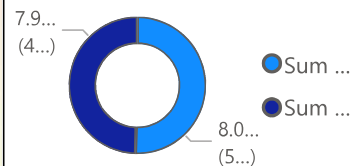
OPENING PRICE

All

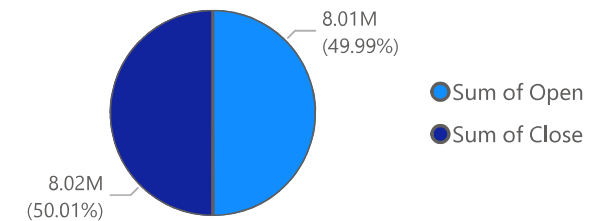
CLOSING PRICE

All

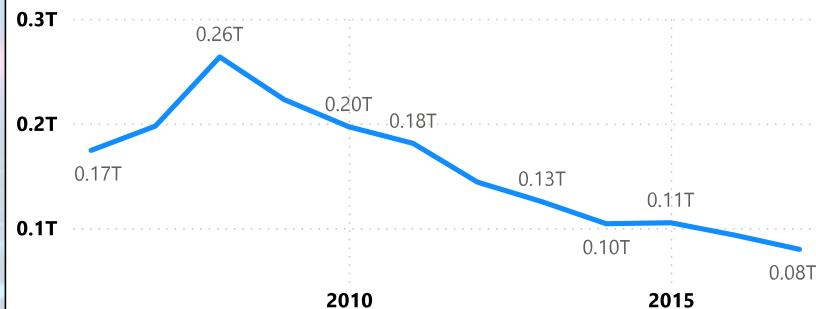
TOTAL STOCK PRICE WHEN
HIGH AND WHEN LOW



TOTAL STOCK PRICE WHEN OPEN AND WHEN
CLOSED



TOTAL NUMBER OF SHARES TRADED PER YEAR



CURRENT PRICE OF STOCK

