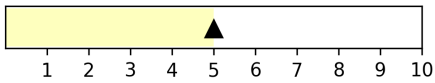


Startup: Useblocks

Score Breakdown & Explanations:

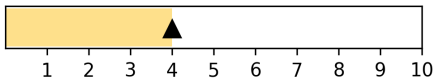
Founder Traits (Weight: 30.0%)

Vision Clarity: 5.0/10



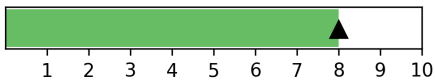
Average performance. Some strengths, but also some weaknesses.

Leadership Presence: 4.0/10



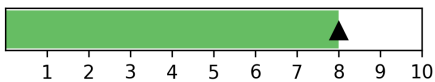
Average performance. Some strengths, but also some weaknesses.

Passion & Industry Knowledge: 8.0/10



Strong performance. This is a key strength of the team.

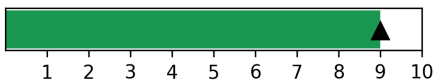
Soft Skills & Coachability: 8.0/10



Strong performance. This is a key strength of the team.

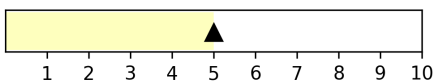
Execution Ability (Weight: 30.0%)

Hustle & Problem-Solving: 9.0/10



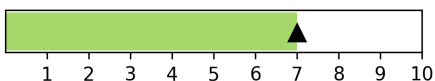
Strong performance. This is a key strength of the team.

Team Completeness: 5.0/10



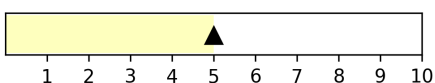
Average performance. Some strengths, but also some weaknesses.

Market Sentiment: 7.0/10



Strong performance. This is a key strength of the team.

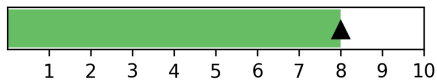
Team Balance & Dynamics: 5.0/10



Average performance. Some strengths, but also some weaknesses.

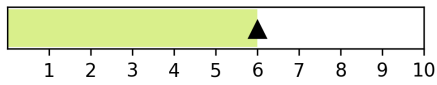
Industry & Network Strength (Weight: 25.0%)

Industry Experience: 8.0/10



Strong performance. This is a key strength of the team.

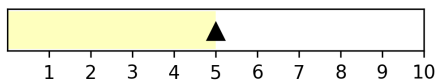
Network & Ability to Attract Talent: 6.0/10



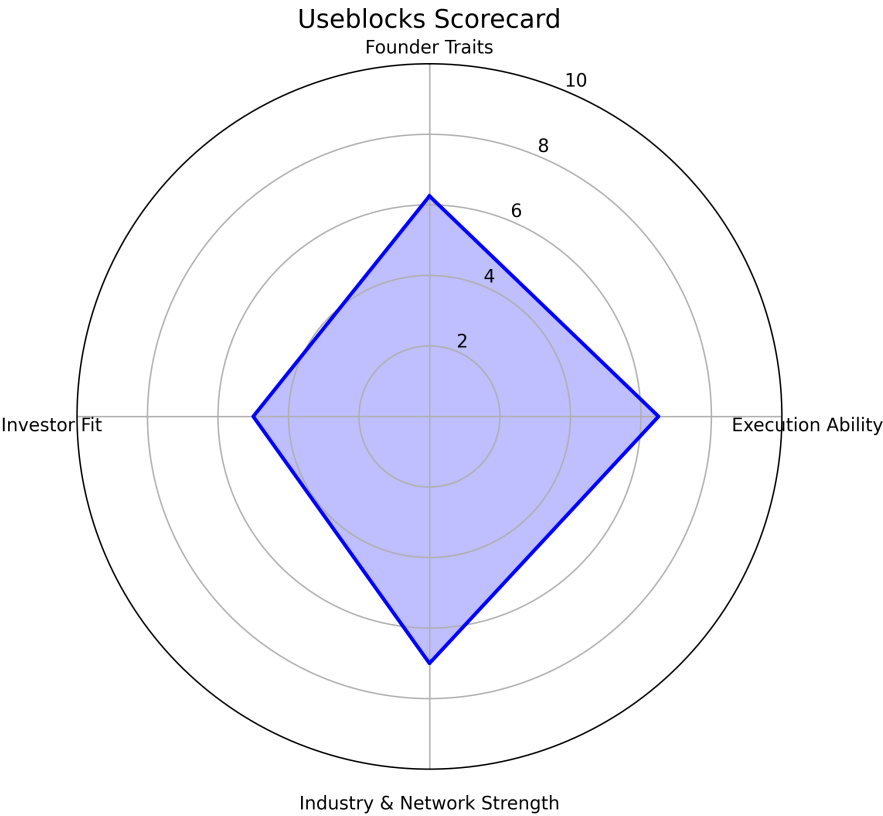
Average performance. Some strengths, but also some weaknesses.

Investor Fit (Weight: 15.0%)

Investor Confidence: 5.0/10



Average performance. Some strengths, but also some weaknesses.



Final Score: 6.33/100

High Risk: Major concerns. Needs substantial changes.