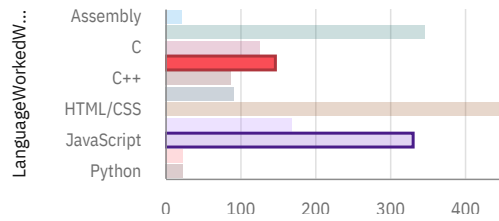
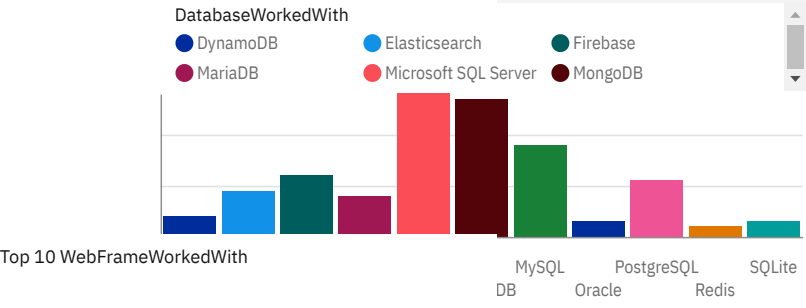


Current Technology Usage

LanguageWorkedWith



DatabaseWorkedWith



2

PlatformWorkedWith

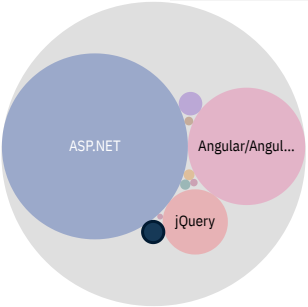

Top 10 WebFrameWorkedWith

PlatformWorkedW...

PlatformWorkedWith



(no value)



4

Filter(s) applied to the visualization(s) on the previous page:

Widget 1

WebFrameWorkedWith Includes: Express
LanguageWorkedWith Includes: C#
LanguageWorkedWith Top 10

Widget 2

WebFrameWorkedWith Includes: Express
LanguageWorkedWith Includes: C#
DatabaseWorkedWith Top 10

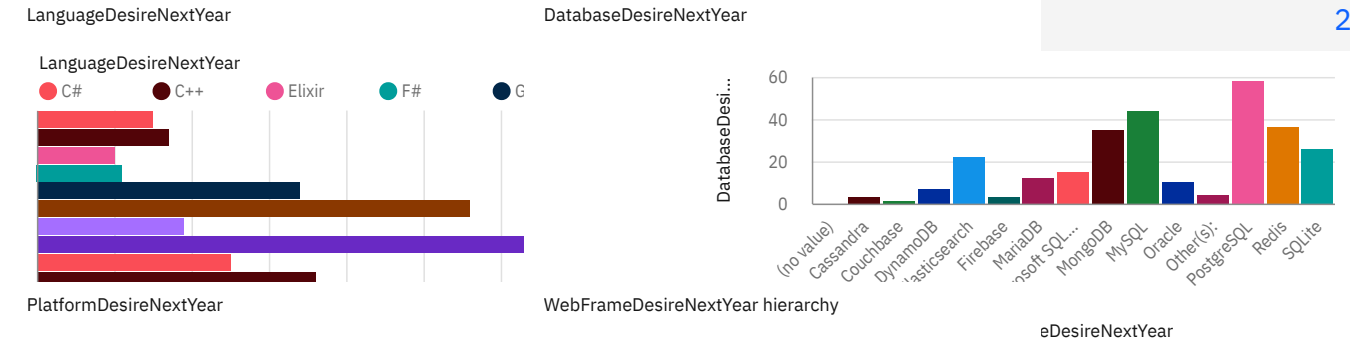
Widget 3

WebFrameWorkedWith Includes: Express
LanguageWorkedWith Includes: C#

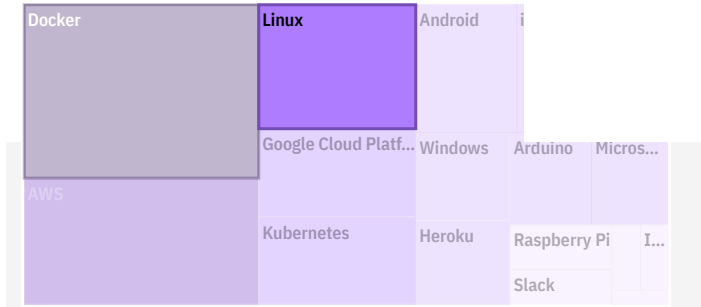
Widget 4

WebFrameWorkedWith Includes: Express
LanguageWorkedWith Includes: C#
WebFrameWorkedWith Top 10

Future Technology Trend



2



4

Filter(s) applied to the visualization(s) on the previous page:

Widget 1

PlatformDesireNextYear Includes: Linux
WebFrameDesireNextYear Includes: React.js
LanguageDesireNextYear Top 10

Widget 2

PlatformDesireNextYear Includes: Linux
WebFrameDesireNextYear Includes: React.js

Widget 3

PlatformDesireNextYear Includes: Linux
WebFrameDesireNextYear Includes: React.js

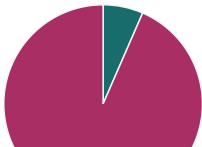
Widget 4

PlatformDesireNextYear Includes: Linux
WebFrameDesireNextYear Includes: React.js
WebFrameDesireNextYear Top 10

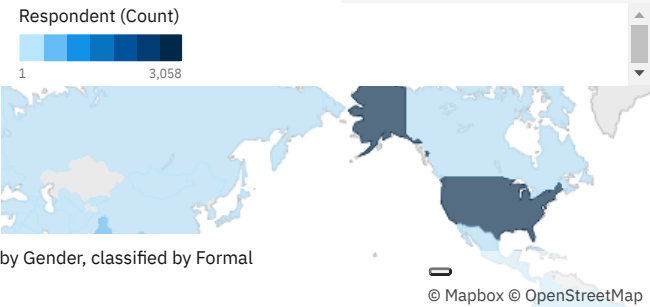
Demographics

Respondent by Gender

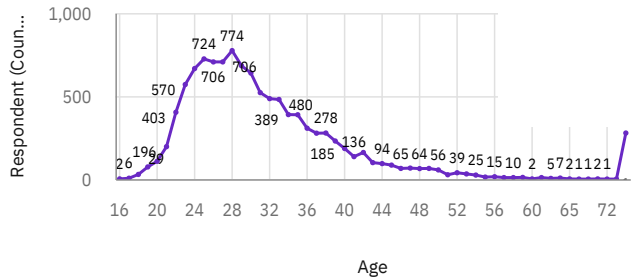
Gender
● Woman ● Man



Respondent for Country regions



Respondent by Age



Respondent Count by Gender, classified by Formal Education Level

