



CREDIT CARD REPORT

State Code

Occupation

Education Level

Marital Status

Number of Customer

10.1K

Total Transaction Volume

655.7K

Average Satisfaction Score

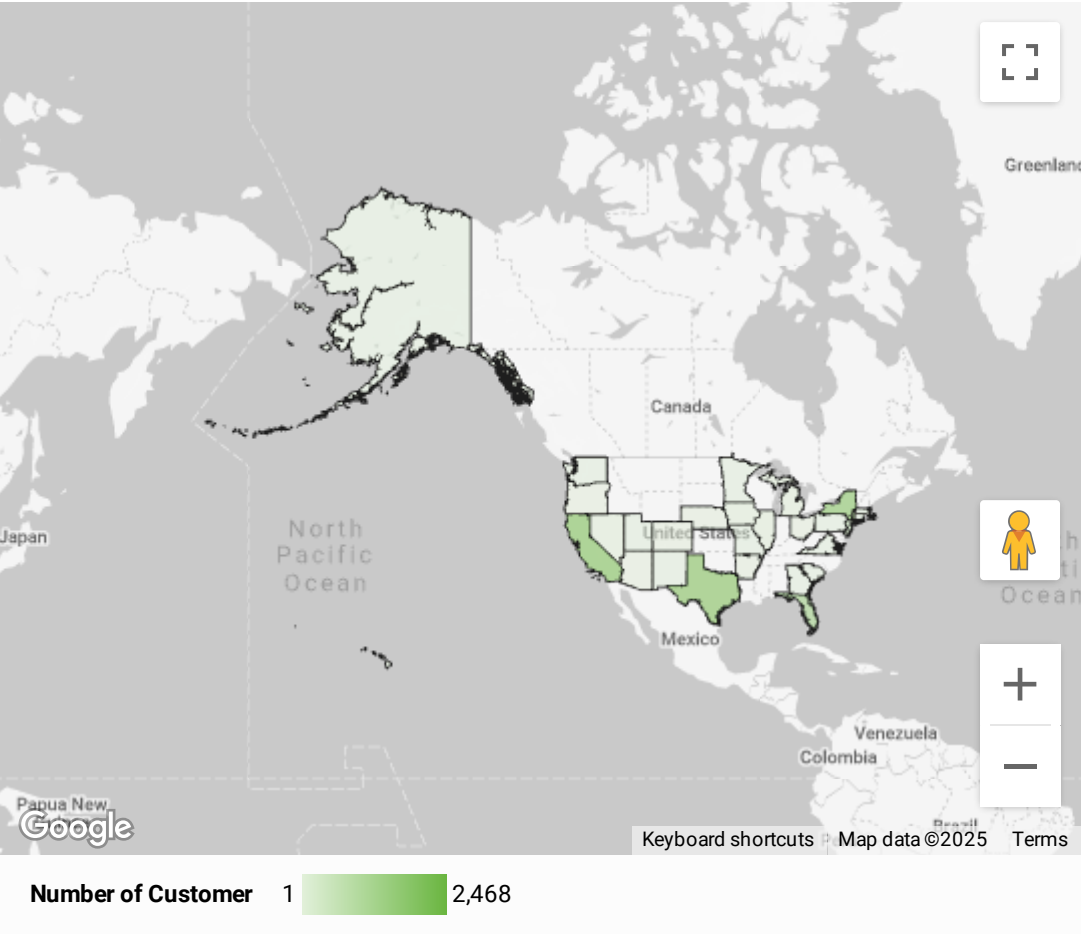
3.19

Total Transaction Amount

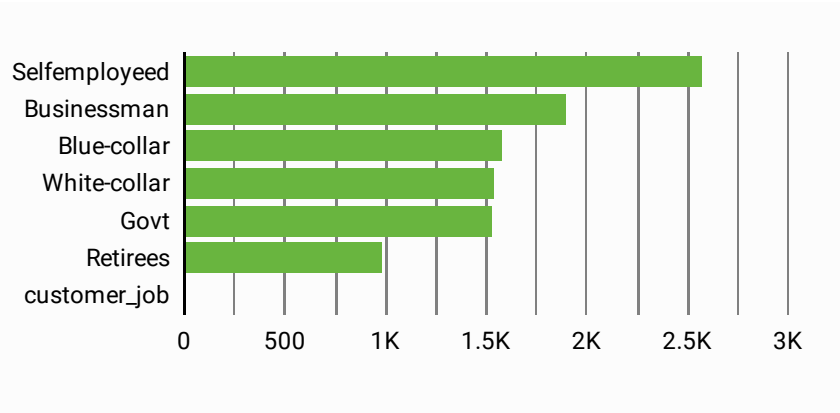
\$44.52M

Customers Demographic

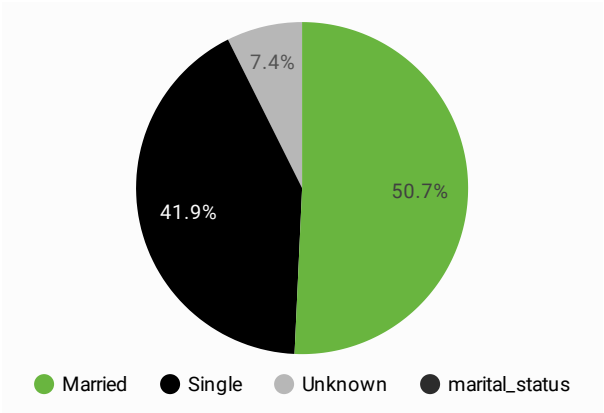
Customer by State



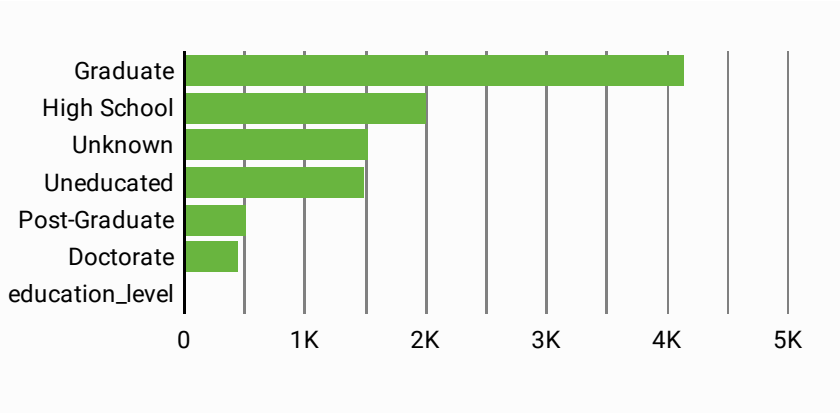
Customer by Occupation



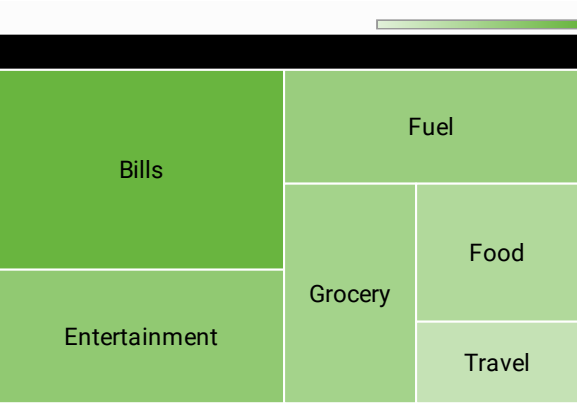
Customer by Marital Status



Customers by Education Level

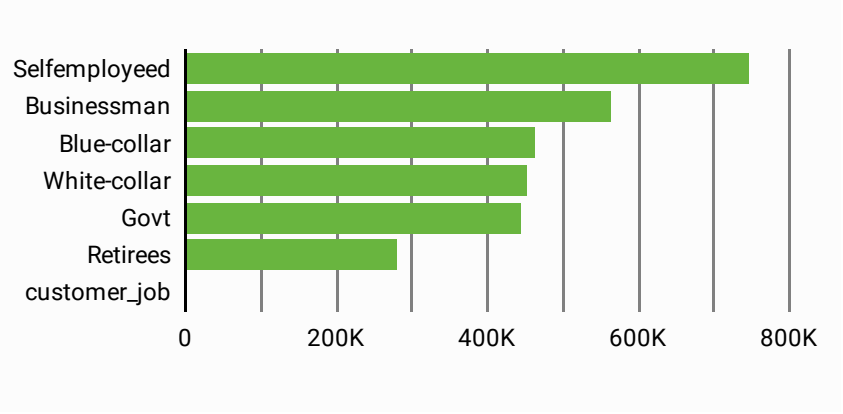


Customer by Expenses

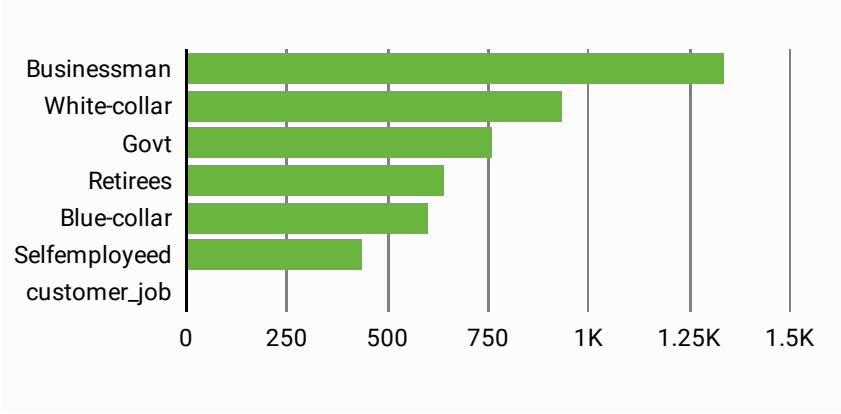


Customers Revenue Profile

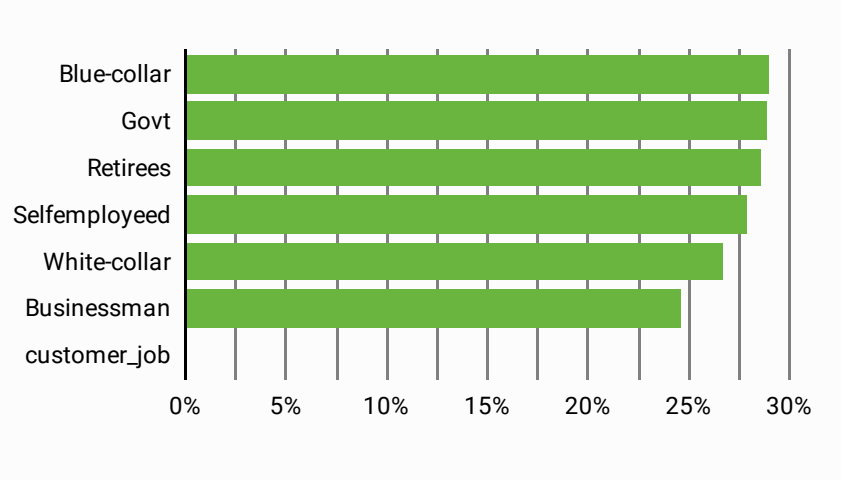
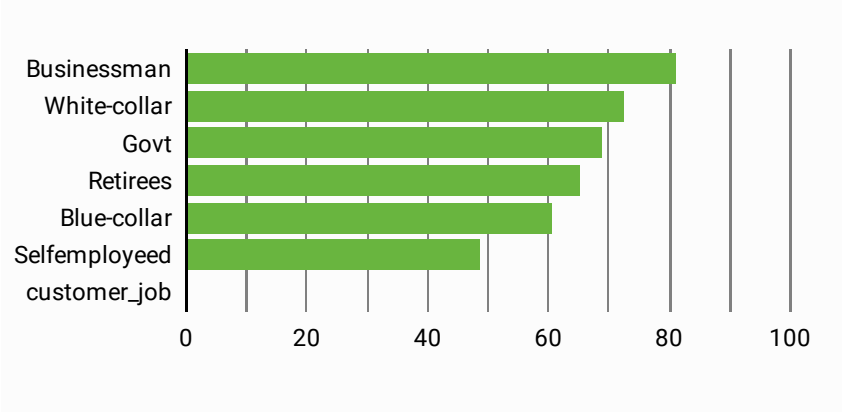
Annual Fee by Occupation



Average Interest Earned Distribution

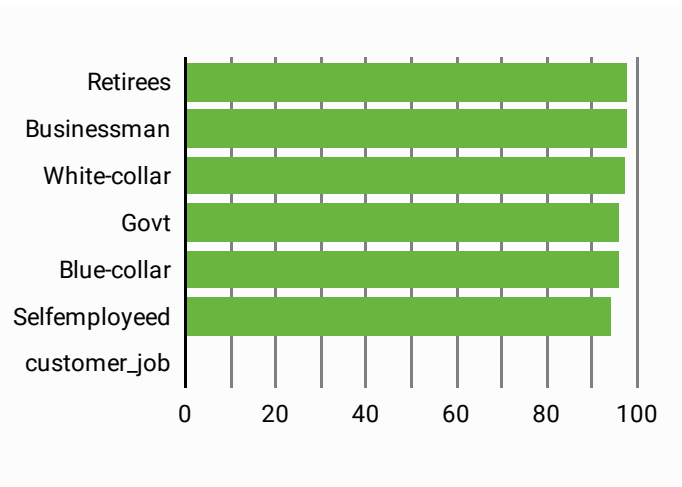


Average Transaction



customer_job	Post-Graduate	Unknown	High School	Graduate	Uneducated	Doctorate	education_le...
Businessman	78.87	83.21	80.9	80.68	80.89	82.03	-
White-collar	72.77	72.49	72.66	72.15	73.29	71.38	-
Govt	70.12	67.05	71.13	68.58	66.96	68.74	-
Retirees	64.68	64.92	65.64	64.93	66.48	64.57	-
Blue-collar	63.61	60.95	59.9	60.19	60.96	60.71	-
Selfemployed	52.95	49.05	49.07	48.73	46.56	44.79	-

Customers Risk Profile



State ...	Delinquent A...
1... CA	5.88%
2... TX	6.02%
3... NY	6.78%
4... FL	5.26%
5... NJ	6.28%
6... MI	7.94%
7... "	1.78%

Occupation	Doctorate	Unknown	Uneducated	Post-Gradu...	Graduate	High School	ec
Govt	0.09	0.09	0.09	0.05	0.07	0.05	
Selfemployed	0.11	0.07	0.07	0.08	0.06	0.06	
Retirees	0.05	0.09	0.07	0.04	0.05	0.07	
White-collar	0.04	0.04	0.07	0.05	0.06	0.05	
Blue-collar	0.04	0.08	0.05	0.06	0.05	0.05	
Businessman	0.06	0.07	0.05	0.07	0.06	0.03	