

Sales overview

Customer City

Tout

Sub Category

Tout

Category

Tout

Product Name

Tout

Year

2019 2020 2021

Month

January February March April

16M

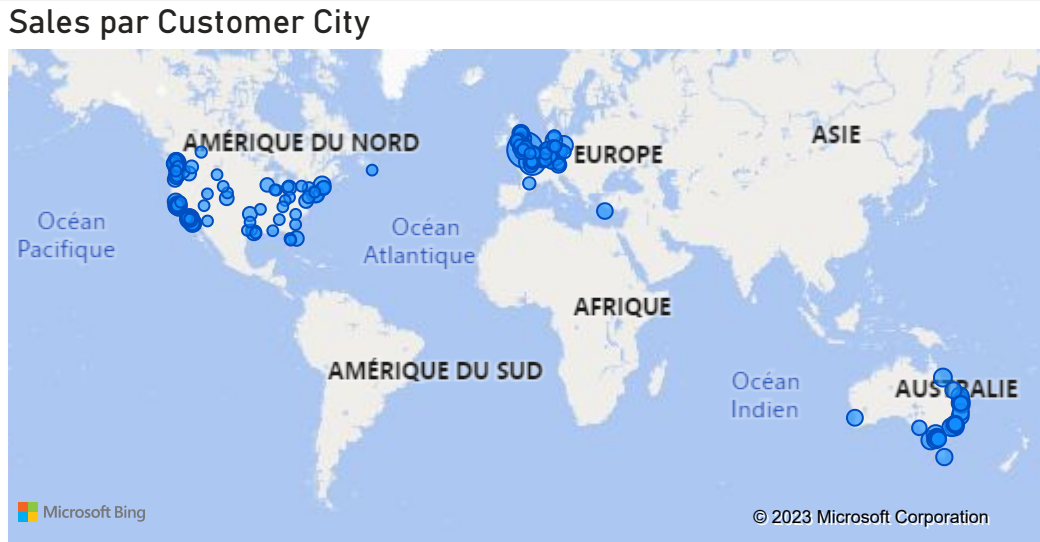
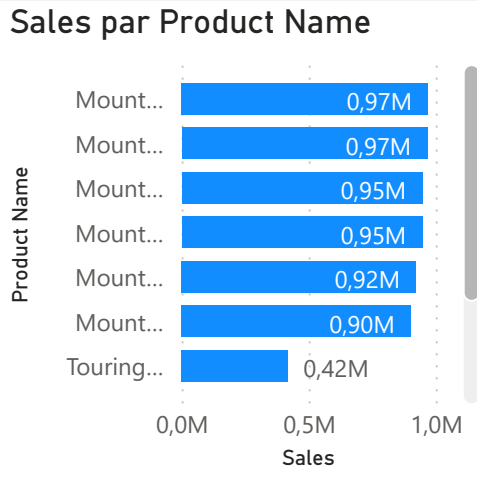
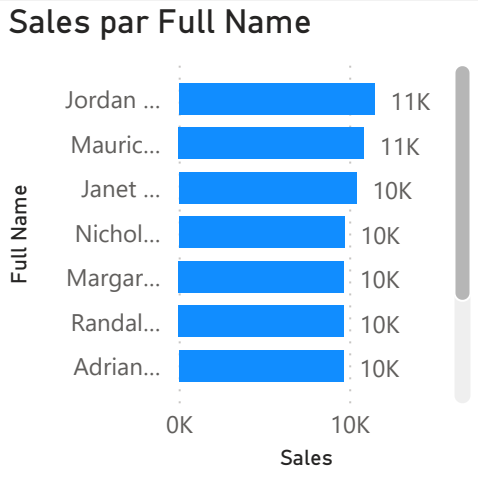
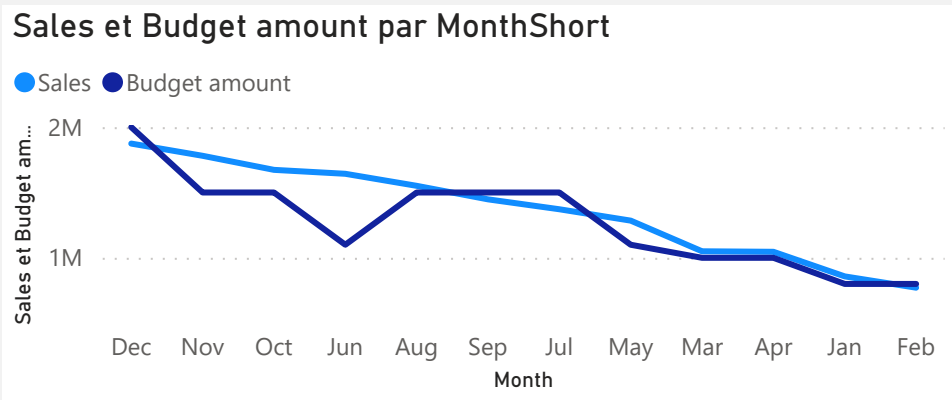
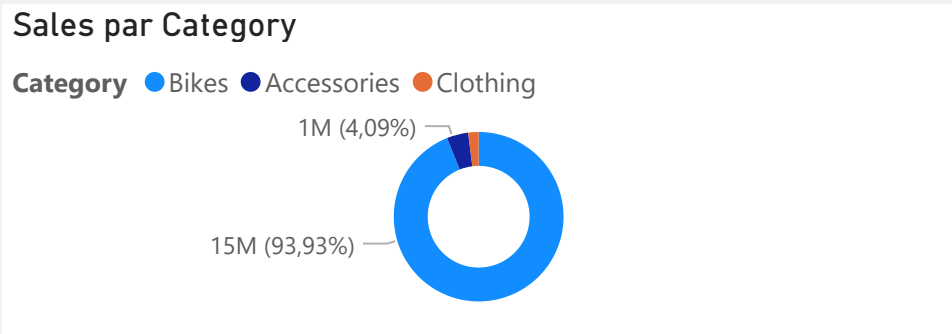
Sales

15M

Budget amount

106,...

Sales / Budget am...



Customer overview

Customer City

Tout

Sub Category

Tout

Category

Tout

Product Name

Tout

2019

2020

2021

Month

(Vide)

January

February

March

22M

Sales

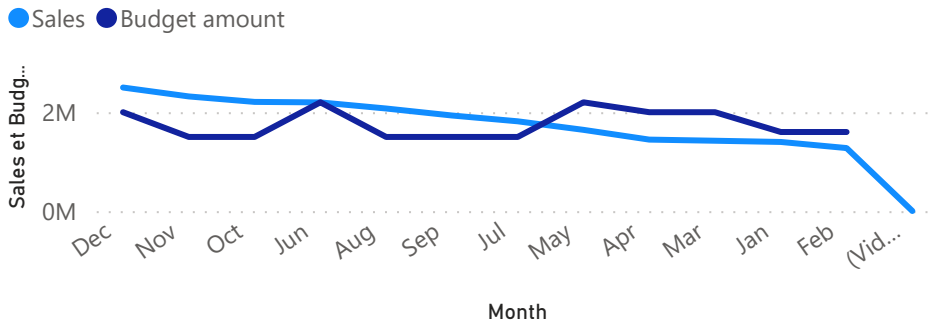
21M

Budget amount

105,...

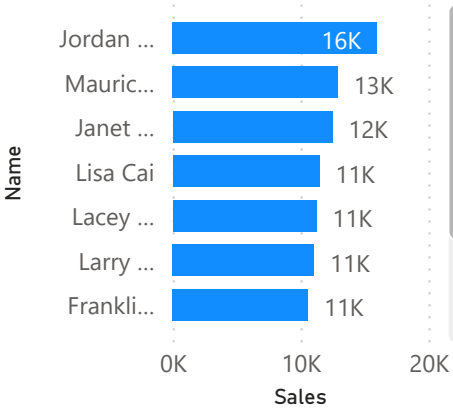
Sales / Budget am...

Sales et Budget amount par MonthShort

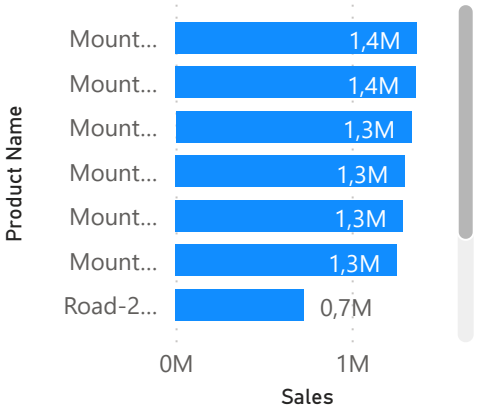


Customer Name	January	February	March	April	May
Aaron Adams				118	
Aaron Alexander					
Aaron Baker					
Aaron Bryant				59	
Aaron Butler					
Aaron Campbell					
Total	2854	1398749	1275489	1423390	1446358

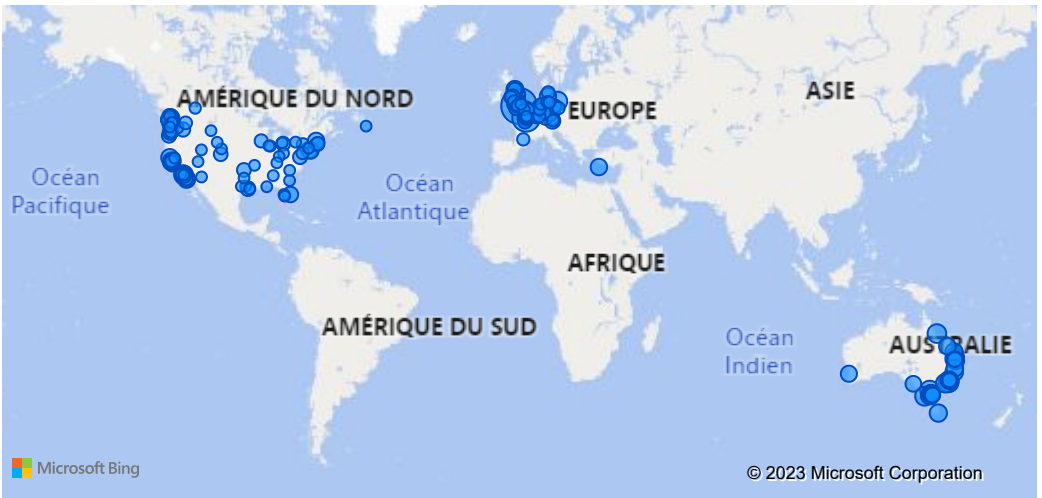
Sales par Name



Sales par Product Name



Sales par Customer City



Hotel overview

02/01/2018

25/10/2019

country

Tout

hotel

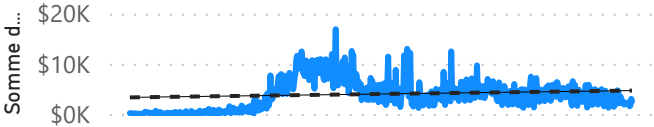
☐ City Hotel

Somme de Revenue

00,19

Moyenne de adr

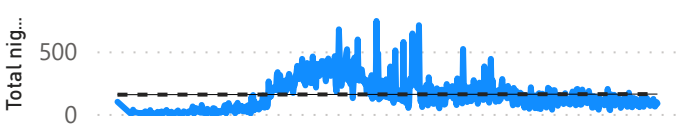
Somme de adr par Année, Trimestre, Mois et Jour



94K

Total nights

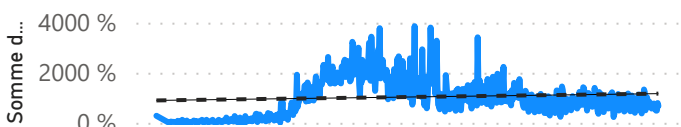
Total nights par Année, Trimestre, Mois et Jour



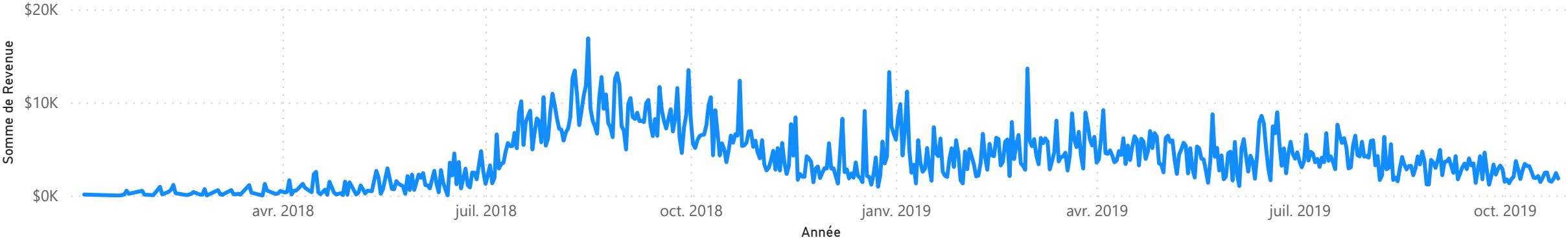
25,79 %

Moyenne de Discount

Somme de Discount par Année, Trimestre, Mois et Jour



Somme de Revenue par Année, Trimestre, Mois et Jour



Année

Somme de Revenue par hotel

Année	Somme de Revenue	Parking percentage
2018	\$1 266 318,514500009	2,40 %
City Hotel	\$416 564,6210000007	0,97 %
Resort Hotel	\$849 753,8935000006	3,20 %
2019	\$1 242 169,775999999	0,20 %
Total	\$2 508 488,290500009	1,45 %

