

HR ANALYTICS DASHBOARD

Human Resources

Research &
Development

Sales

Attrition By Gender

Male

Female

140

79

Count Of Employees

1470

Attrition

237

Attrition_Rate

16.1%

Avg Age

37

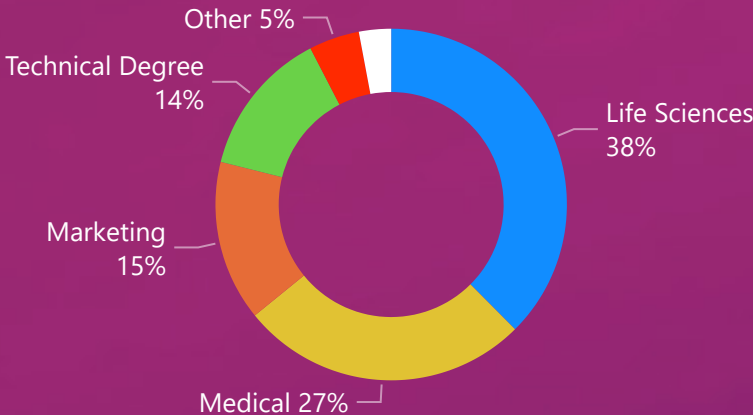
Avg Salary

6.5K

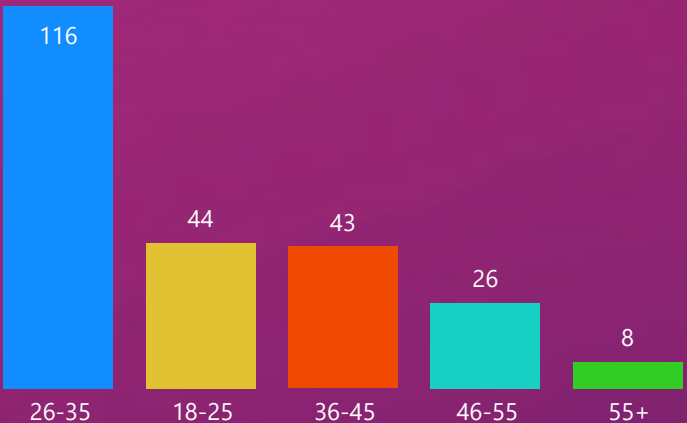
Avg Years

7.0

Attrition By Education



Attrition By Age



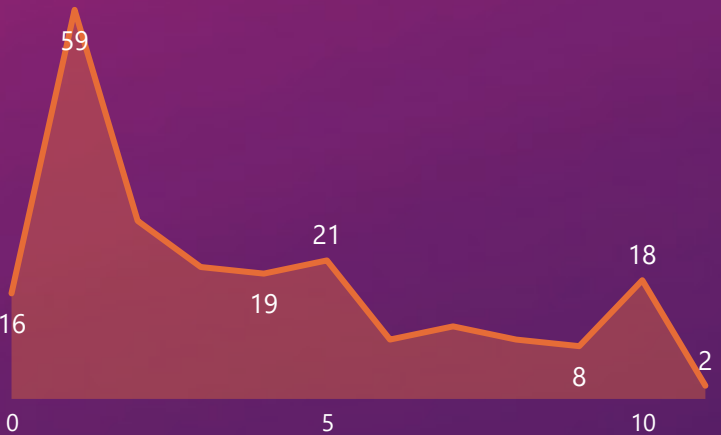
Job Satisfaction Based On Job Role

JobRole	1	2	3	4	Total
Healthcare Representative	2	2	1	4	9
Human Resources	5	2	3	2	12
Laboratory Technician	20	8	21	13	62
Manager	1	2	1	1	5
Manufacturing Director	2	2	4	2	10
Research Director	0	1	1	0	2
Research Scientist	13	10	15	9	47
Sales Executive	16	9	18	14	57
Sales Representative	7	10	9	7	33
Total	66	46	73	52	237

Attrition By Salary Slab



Attrition By Years At Company



Attrition By Job Role

