

# HR ANALYTICS DASHBOARD - ATTRITION

COUNT OF  
EMPLOYEES

1480

ATTRITION

238

ATTRITION RATE

16.08%

AVG AGE

36.92

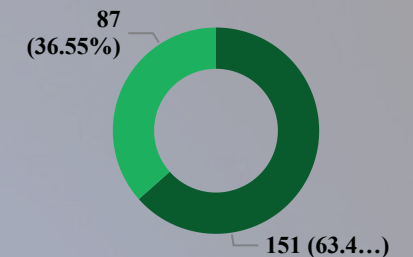
AVG SALARY

6.50K

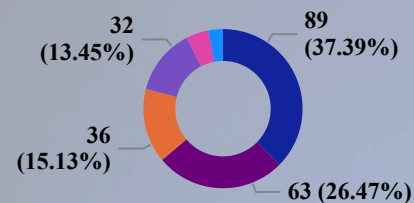
AVG TENURE

7.01

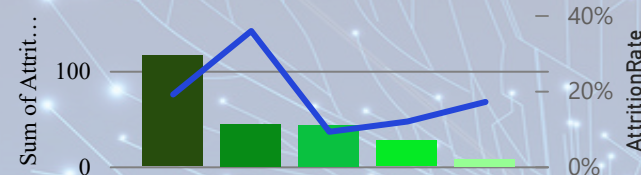
Attrition Count by Gender



Attrition by Education



Attrition Count And Rate By AgeGroup



JobRole	1	2	3	4	5	Total
Research Director			0	0	2	2
Manager			2	0	3	5
Healthcare Representative			3	5	1	9
Manufacturing Director			5	5	0	10
Human Resources	10	0	2			12
Sales Representative	32	1				33
Research Scientist	45	2	0			47
Sales Executive		36	18	4		58
Laboratory Technician	56	5	1			62
Total	143	52	33	5	5	238

AgeGroup

All

BusinessTravel

All

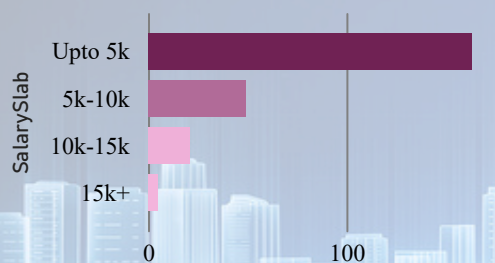
Department

All

EducationField

All

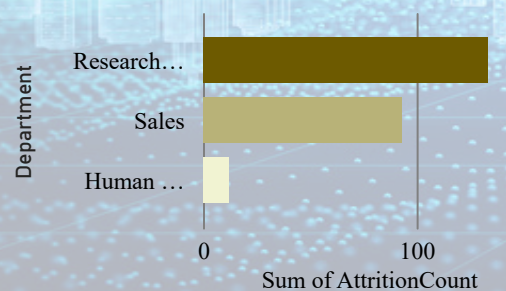
Attrition Count By Salary Slab



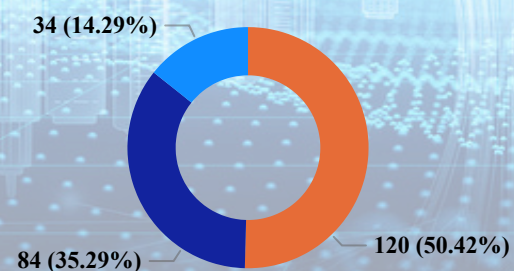
Attrition Years At Company



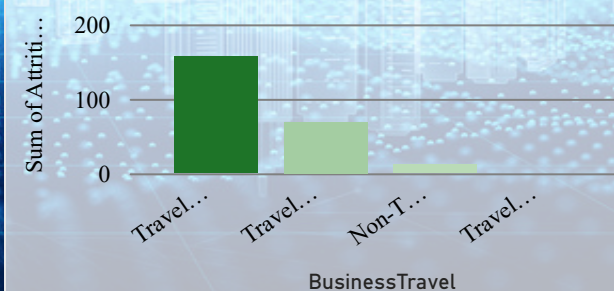
Attrition Count By Department



Sum of AttritionCount by MaritalStatus



AttritionCount by BusinessTravel



Your HR  
Data,  
Visualized.