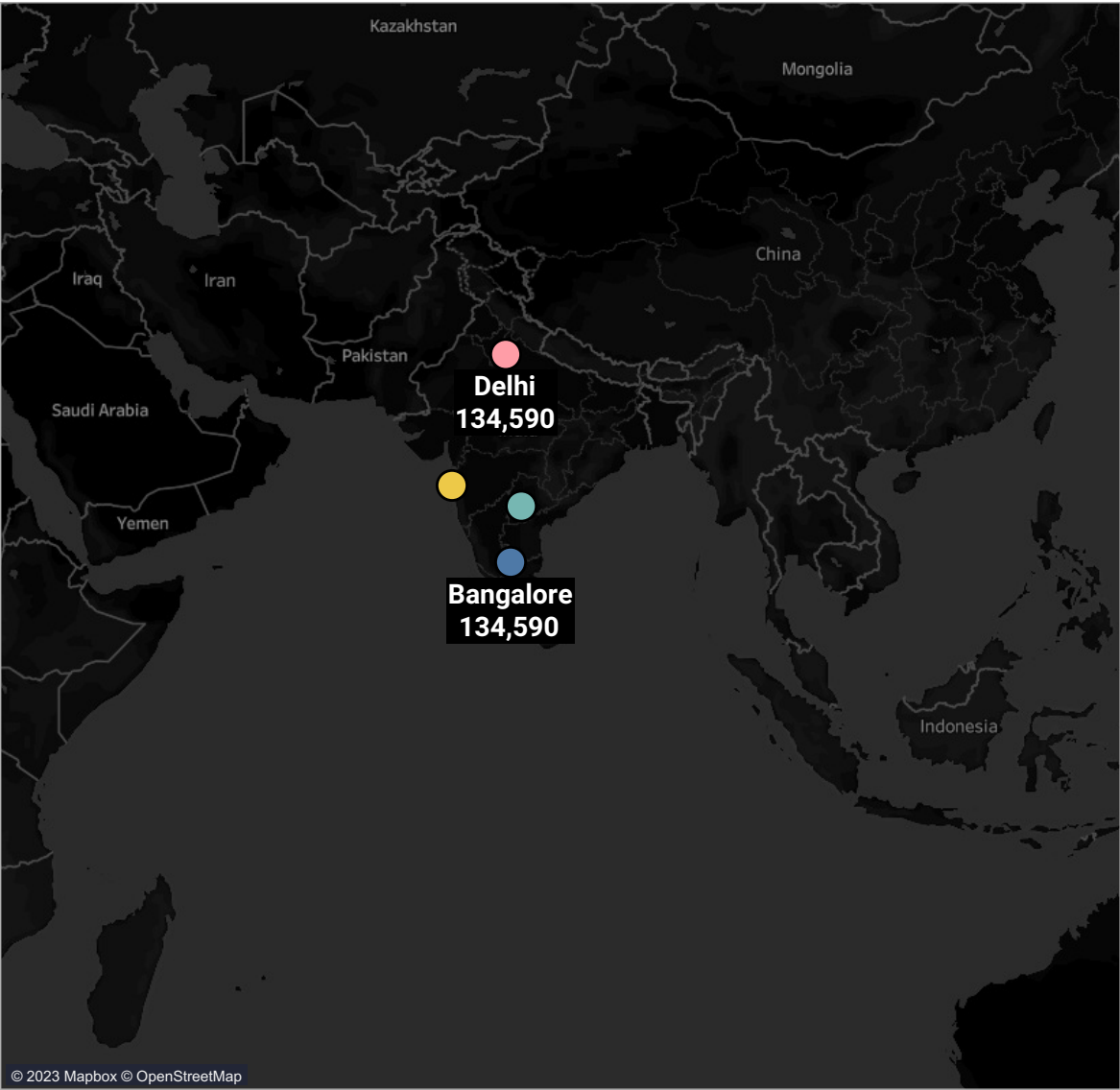


Radisson Analysis Story

Mumbai has Highest No of Successful Bookings -43455	Elite & Premium room Classes are the top to Highest Revenue contributors	Other platform And Make your trip contributed 42% of the total checked out Bookings	All the properties have Average 25% cancellation Rate and 50% occupancy Rate	Mumbai has the highest in Radisson Exotica in 66%
---	--	---	--	---



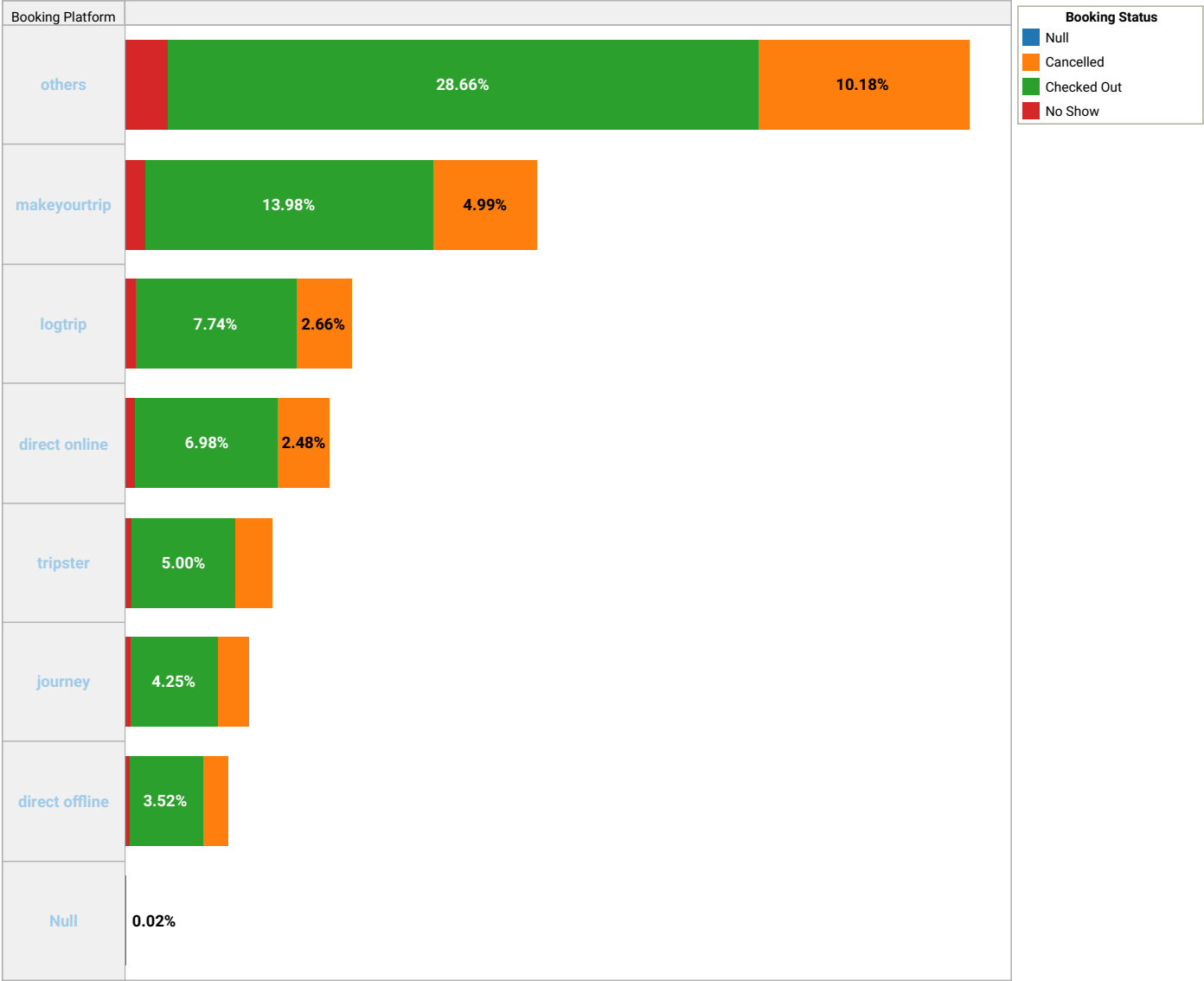
Radisson Analysis Story

Mumbai has Highest No of Successful Bookings -43455	Elite & Premium room Classes are the top to Highest Revenue contributors	Other platform And Make your trip contributed 42% of the total checked out Bookings	All the properties have Average 25% cancellation Rate and 50% occupancy Rate	Mumbai has the highest in Radisson Exotica in 66%
---	--	---	--	---



Radisson Analysis Story

Mumbai has Highest No of Successful Bookings -43455	Elite & Premium room Classes are the top to Highest Revenue contributors	Other platform And Make your trip contributed 42% of the total checked out Bookings	All the properties have Average 25% cancellation Rate and 50% occupancy Rate	Mumbai has the highest in Radisson Exotica in 66%
---	--	---	--	---



Radisson Analysis Story

Elite & Premium room Classes are the top to Highest Revenue contributors	Other platform And Make your trip contributed 42% of the total checked out Bookings	All the properties have Average 25% cancellation Rate and 50% occupancy Rate	Mumbai has the highest in Radisson Exotica in 66%	The average occupancy is highest on weekend of 73%
--	---	--	---	--

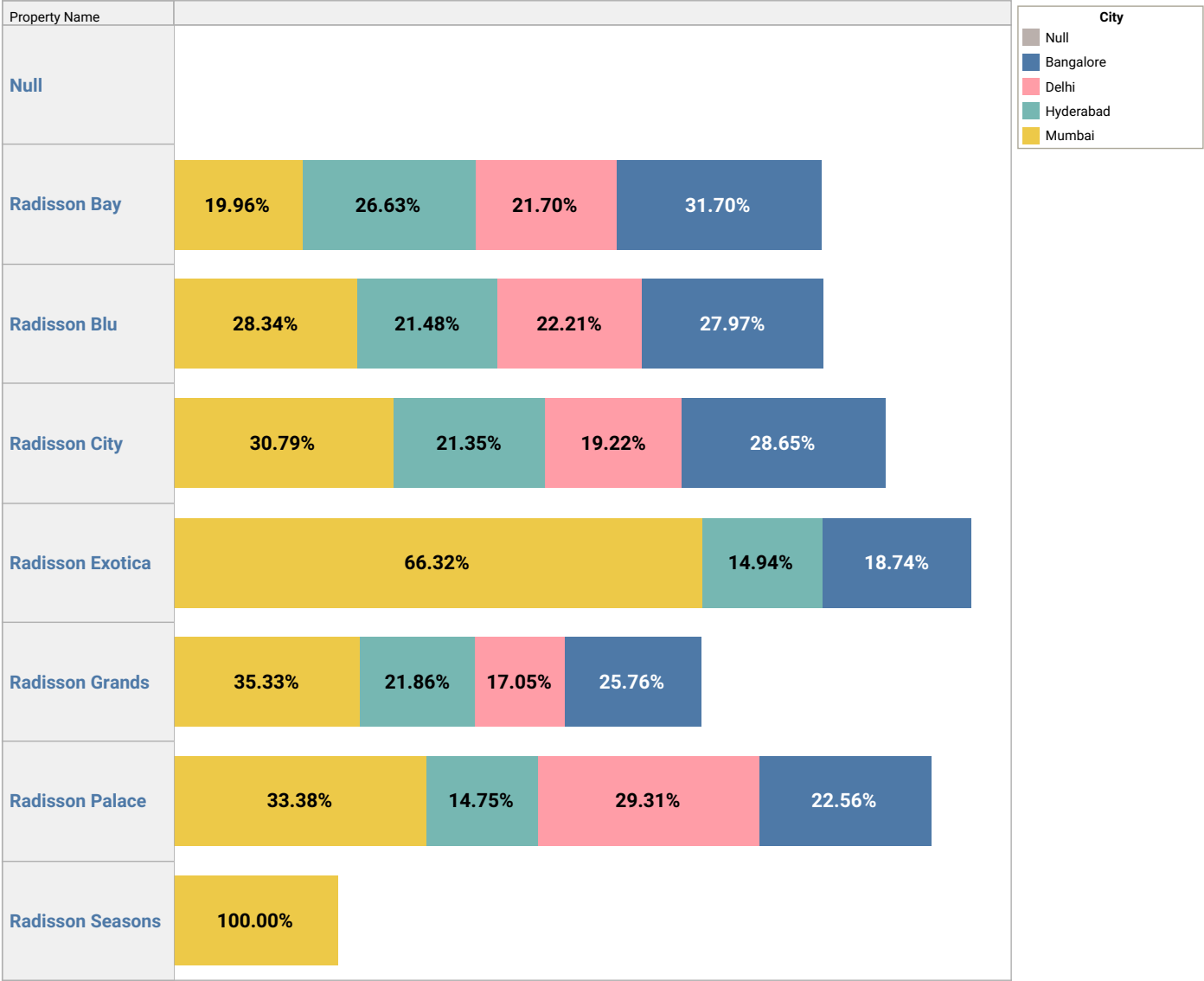
Property Name	Property Id	Revenue	Capacity	Successful Bookings	Occupancy%
Elite	RT2	Null	Null	Null	Null
Premium	RT3	Null	Null	Null	Null
Presidential	RT4	Null	Null	Null	Null
Radisson Bay	16562	56.44M	9,016.00	4,820.00	53.46%
	17562	51.91M	7,636.00	3,424.00	44.84%
	18562	69.26M	11,132.00	7,333.00	65.87%
	19562	82.44M	8,832.00	5,812.00	65.81%
Radisson Blu	16561	57.93M	6,716.00	4,418.00	65.78%
	17561	73.92M	7,820.00	5,183.00	66.28%
	18561	56.04M	9,844.00	6,458.00	65.60%
	19561	72.96M	10,764.00	5,736.00	53.29%
Radisson City	16560	54.93M	8,740.00	4,693.00	53.70%
	17560	88.00M	11,316.00	6,013.00	53.14%
	18560	61.01M	10,028.00	6,638.00	66.19%
	19560	81.88M	9,108.00	5,979.00	65.65%
Radisson Exotica	16559	118.45M	11,132.00	7,338.00	65.92%
	17559	94.00M	9,292.00	6,142.00	66.10%
	18559	47.84M	11,776.00	5,256.00	44.63%
	19559	60.02M	8,740.00	4,705.00	53.83%
Radisson Grands	16558	36.06M	4,784.00	3,153.00	65.91%
	17558	74.73M	9,384.00	5,036.00	53.67%
	18558	46.25M	8,372.00	4,475.00	53.45%
	19558	54.49M	9,844.00	4,371.00	44.40%
Radisson Palace	16563	89.14M	10,764.00	7,147.00	66.40%
	17563	101.51M	9,568.00	6,337.00	66.23%
	18563	44.84M	8,924.00	4,728.00	52.98%
	19563	68.60M	10,120.00	5,413.00	53.49%
Radisson Seasons	17564	66.13M	8,924.00	3,982.00	44.62%
room_class	room_id	Null	Null	Null	Null
Standard	RT1	Null	Null	Null	Null

Blank

Null

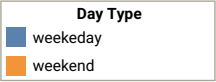

Radisson Analysis Story

Other platform And Make your trip contributed 42% of the total checked out Bookings	All the properties have Average 25% cancellation Rate and 50% occupancy Rate	Mumbai has the highest in Radisson Exotica in 66%	The average occupancy is highest on weekend of 73%	The Total Occupancy Along table across 57% in City of Mumbai
---	--	---	--	--



Radisson Analysis Story

All the properties have Average 25% cancellation Rate and 50% occupancy Rate	Mumbai has the highest in Radisson Exotica in 66%	The average occupancy is highest on weekend of 73%	The Total Occupancy Along table across 57% in City of Mumbai	The Luxury lis the Highest Revenue along the Table
--	---	--	--	--



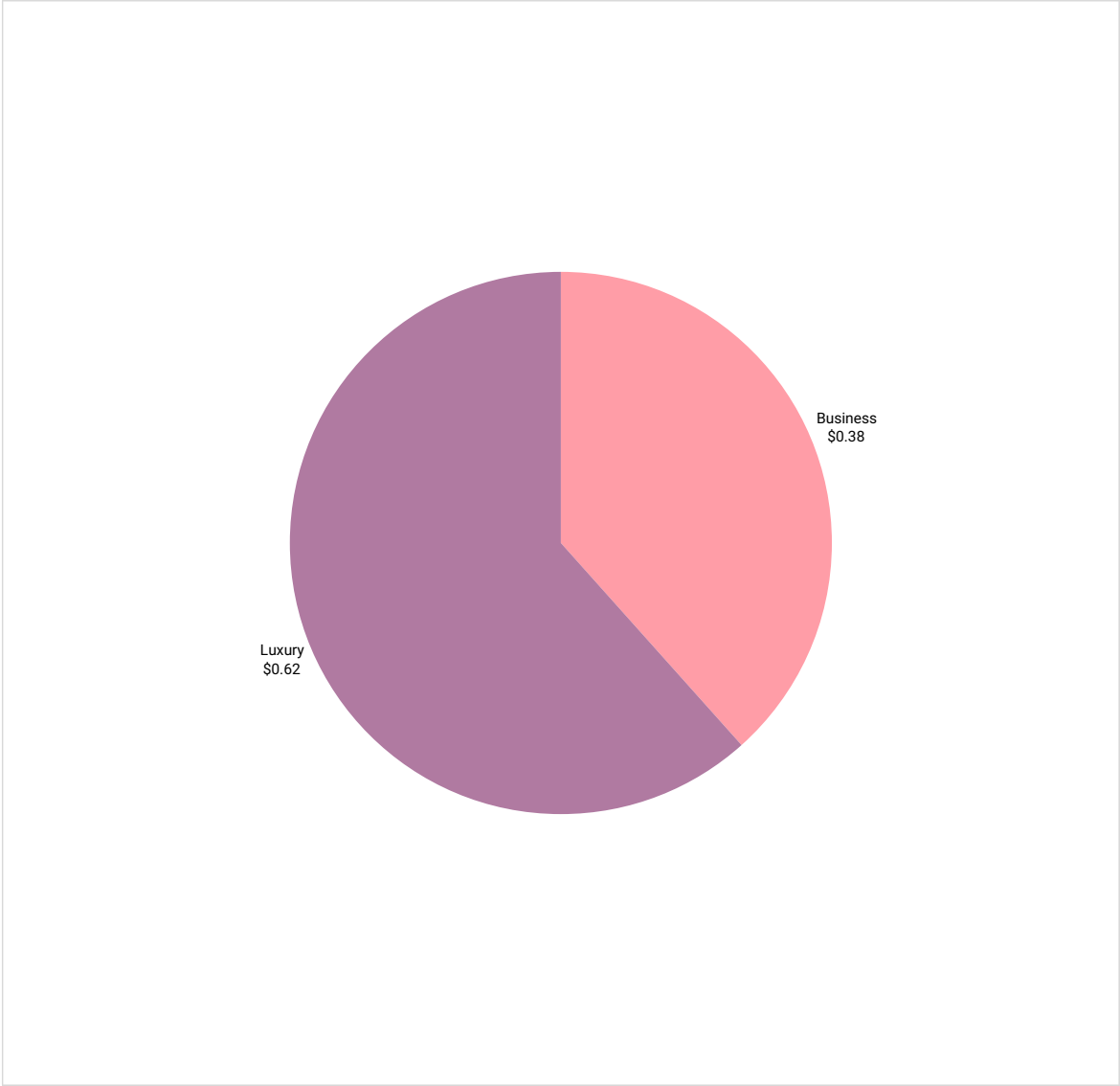
Radisson Analysis Story

Mumbai has the highest in Radisson Exotica in 66%	The average occupancy is highest on weekend of 73%	The Total Occupancy Along table across 57% in City of Mumbai	The Luxury lis the Highest Revenue along the Table	The successful Bookings of the Mumbai city is 654
---	--	--	--	---



Radisson Analysis Story

The average occupancy is highest on weekend of 73%	The Total Occupancy Along table across 57% in City of Mumbai	The Luxury lis the Highest Revenue along the Table	The successful Bookings of the Mumbai city is 654	The revenue is consider as in Dollar in 1708
--	--	--	---	--



Revenue
1,708,771,229.00

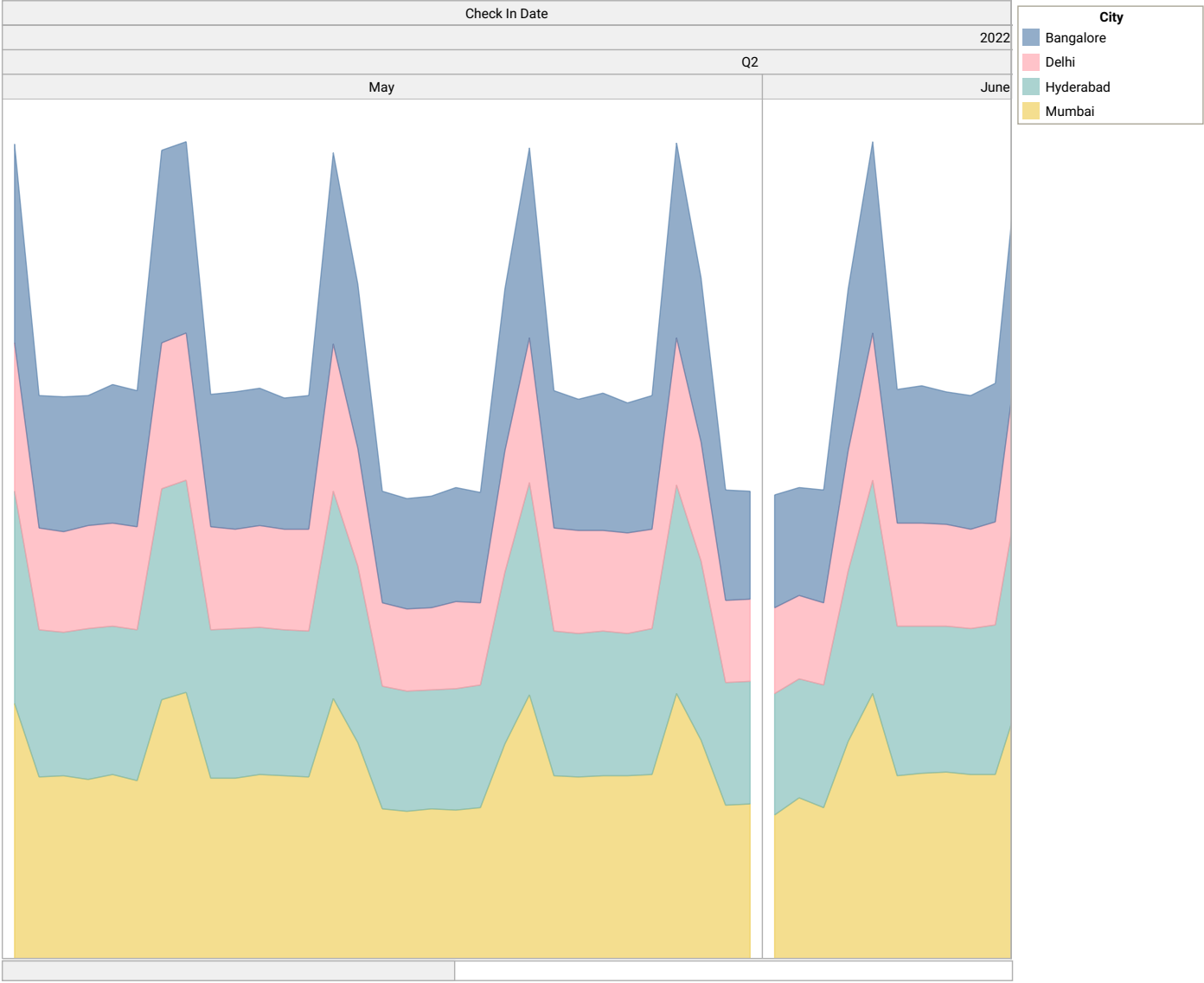
Category

Business

Luxury

Radisson Analysis Story

The Total Occupancy Along table across 57% in City of Mumbai	The Luxury lis the Highest Revenue along the Table	The successful Bookings of the Mumbai city is 654	The revenue is consider as in Dollar in 1708	The Successful bookings is 134.59
--	--	---	--	-----------------------------------



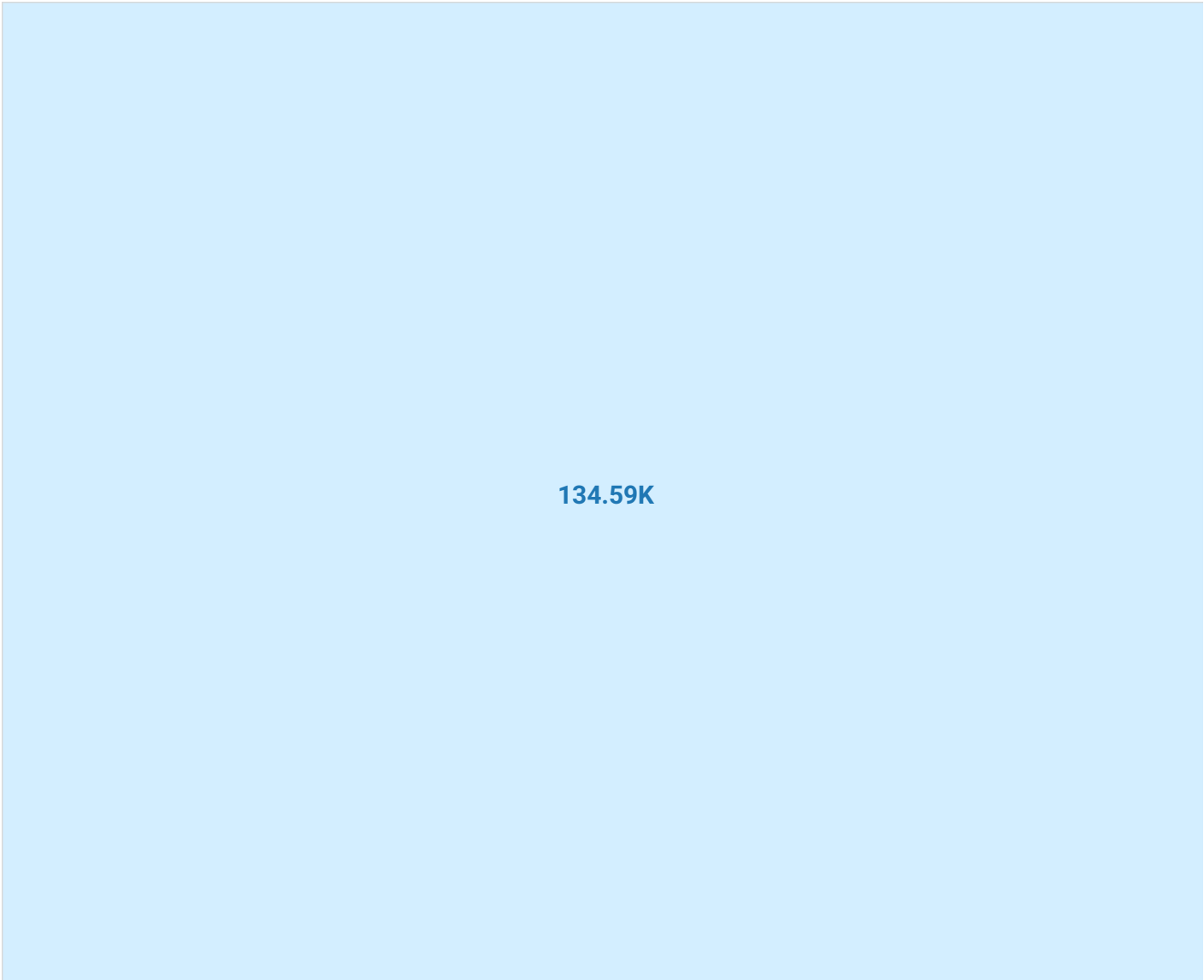
Radisson Analysis Story

The Luxury lis the Highest Revenue along the Table	The successful Bookings of the Mumbai city is 654	The revenue is consider as in Dollar in 1708	The Successful bookings is 134.59	The Occupancy in Percentage is 57.87
--	---	--	-----------------------------------	--------------------------------------

\$1,708.77M

Radisson Analysis Story

The Luxury lis the Highest Revenue along the Table	The successful Bookings of the Mumbai city is 654	The revenue is consider as in Dollar in 1708	The Successful bookings is 134.59	The Occupancy in Percentage is 57.87
--	---	--	-----------------------------------	--------------------------------------



Radisson Analysis Story

The Luxury lis the Highest Revenue along the Table	The successful Bookings of the Mumbai city is 654	The revenue is consider as in Dollar in 1708	The Successful bookings is 134.59	The Occupancy in Percentage is 57.87
--	---	--	-----------------------------------	--------------------------------------

57.87%