

# Credit Card Transaction Report

Revenue  
55.32M

Total  
Intrest  
8M

Tranfered  
Amount  
45M

Tranfer Count  
656K

| card_category | Sum of Revenue | Sum of total_trans_amt | Sum of interest_earned |
|---------------|----------------|------------------------|------------------------|
| Silver        | 55,86,332.28   | 4586746                | 812081                 |
| Platinum      | 11,35,608.05   | 953314                 | 161629                 |
| Gold          | 24,54,072.16   | 2024078                | 373784                 |
| Blue          | 4,61,39,397.74 | 36957875               | 6495888                |
| Total         | 5,53,15,410.23 | 44522013               | 7843382                |

Q4

Q3

Q2

Q1

Silver

Blue

Gold

Platinum

week\_start\_date

All

F

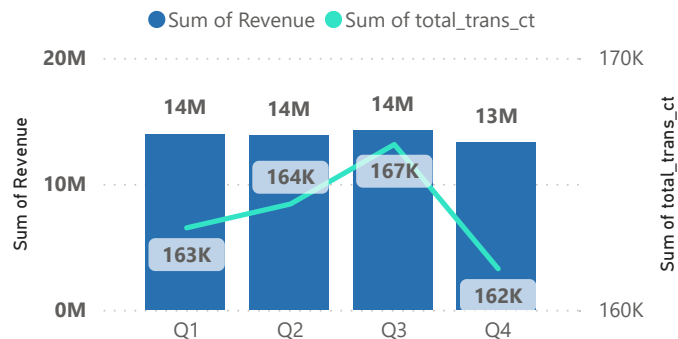
M

Med

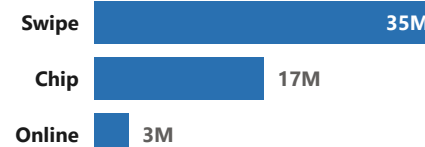
Low

High

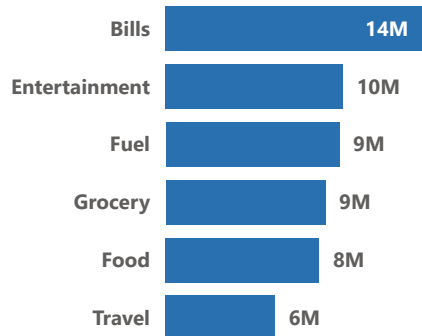
QTR Revenue and Total Transaction Amount



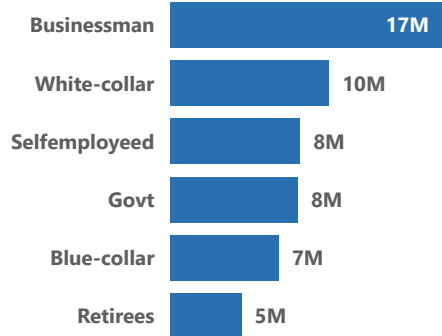
Revenue by Use Type



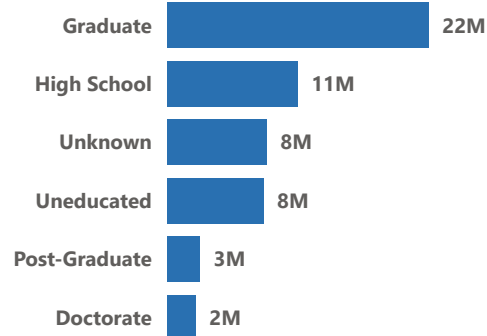
Revenue by Expenditure Type



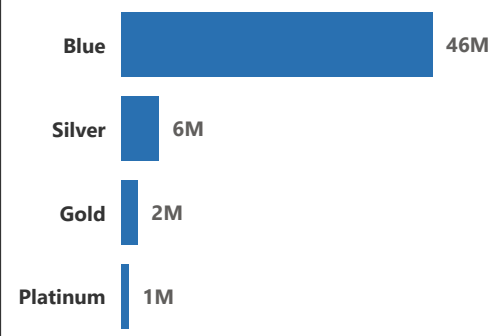
Revenue by Customer Job



Revenue by Education Level



Revenue by Card Category



Build a visual



Visual types



☐ Off Suggest a type

Data

+Add data

# Credit Card Customer Report

Revenue  
55.32M

Total  
Intrest  
8M

Income  
576M

Rating  
3.19

Q4 Q3 Q2 Q1

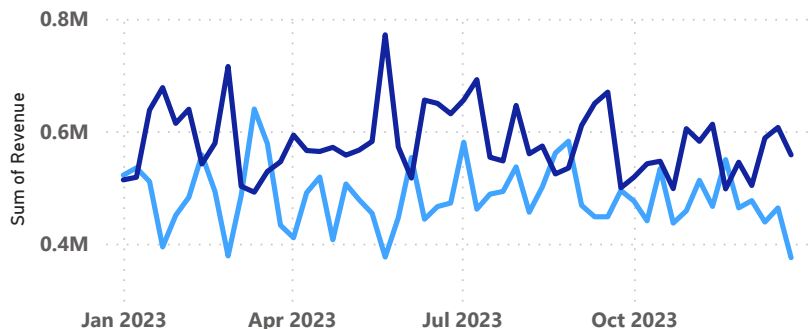
Silver Blue Gold Platinum

Swipe Online Chip

week\_start\_date  
All

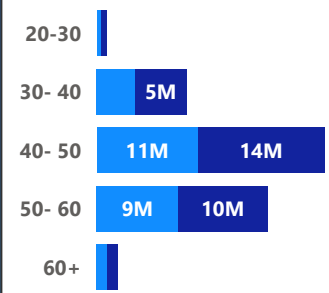
M 30.22M F 25.09M

Revenue by Week

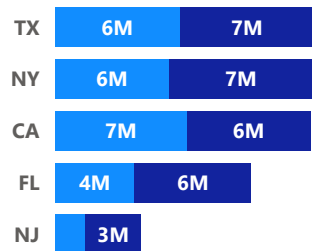


| customer_job  | Sum of Revenue | Sum of income | Sum of interest_earned |
|---------------|----------------|---------------|------------------------|
| Blue-collar   | 69,04,278.57   | 72262158      | 952801                 |
| Businessman   | 1,73,87,832.31 | 186959919     | 2539390                |
| Govt          | 81,11,701.37   | 88773989      | 1160016                |
| Retirees      | 45,35,184.24   | 48675030      | 630359                 |
| Selfemployeed | 82,61,757.81   | 75313288      | 1119742                |
| White-collar  | 1,01,14,655.93 | 103930055     | 1441074                |
| Total         | 5,53,15,410.23 | 575914439     | 7843382                |

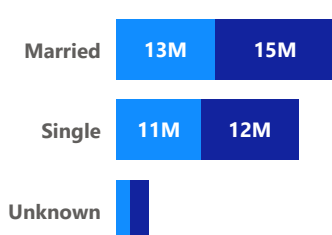
Revenue by Age Group



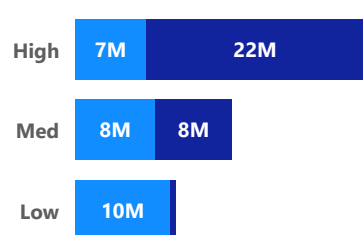
Revenue by Top State



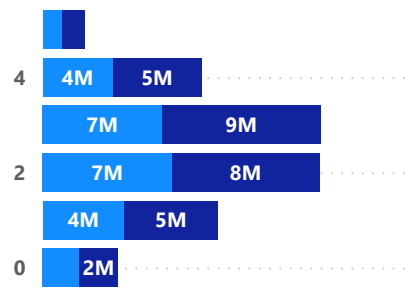
Revenue by Marital Status



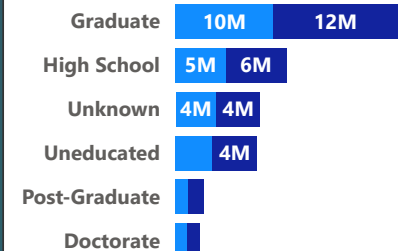
Revenue by Income Group



Revenue by Dependent

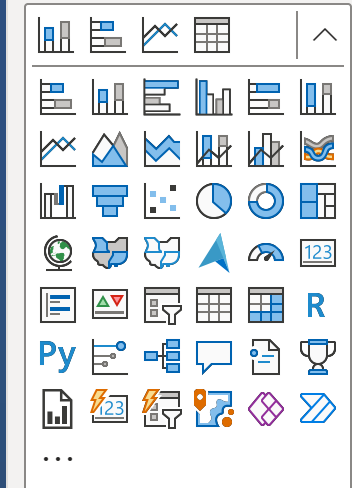


Revenue by Education



Build a visual ... >>

Visual types



Off Suggest a type

Data

+Add data