



chrome selenium最佳实践


首先看自己电脑上的chrome版本号

关于 Chrome

 Google Chrome

 Chrome 已是最新版本
版本 113.0.5672.93 (正式版本) (64 位)

获取有关 Chrome 的帮助 

报告问题 

在chromedriver下载地址下载版本对应的驱动

For more information on selecting the right version of ChromeDr

ChromeDriver 114.0.5735.16

Supports Chrome version 114

For more details, please see the [release notes](#).

ChromeDriver 113.0.5672.63

Supports Chrome version 113



- Resolved issue 4205: Same object ids in Classic and BiDi [Pri-1]
- Resolved issue 4302: Don't assume that Mapper is in the first t
- Resolved issue 4356: Chrome 110 not utilizing pref value "dow

For more details, please see the [release notes](#).

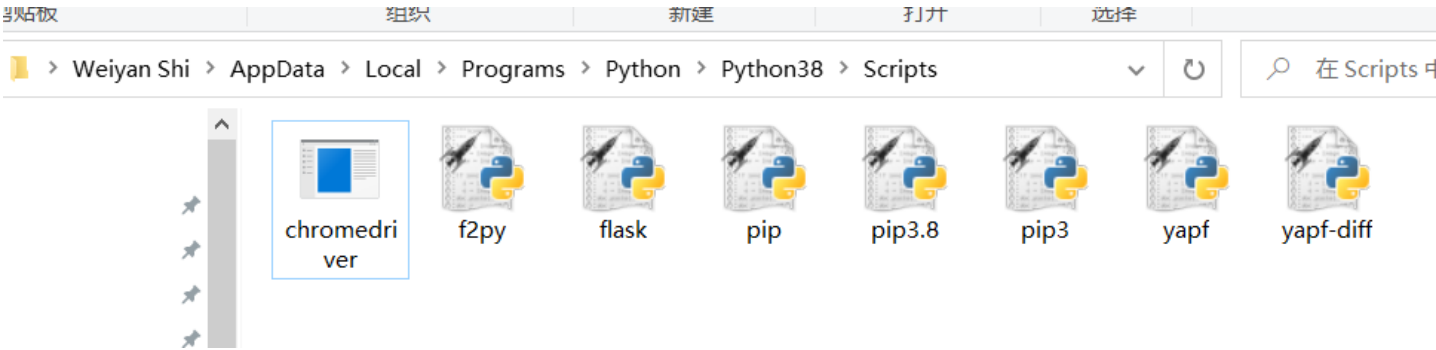
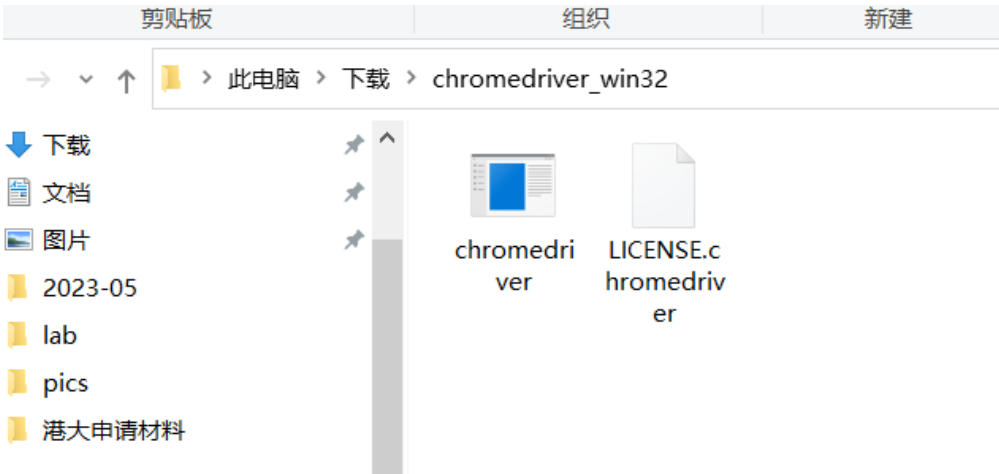
at ... 113.0.5672.63

根据自己电脑的操作系统下载

Index of /113.0.5672.63/

	<u>Name</u>	Last modified		Size	
	Parent Directory			-	
	chromedriver_linux64.zip	2023-05-03	09:24:07	6.98MB	b64b1d
	chromedriver_mac64.zip	2023-05-03	09:24:10	8.81MB	5597f9
	chromedriver_mac_arm64.zip	2023-05-03	09:24:13	8.06MB	f91bb4
	chromedriver_win32.zip	2023-05-03	09:24:16	6.81MB	47853f
	notes.txt	2023-05-03	09:24:22	0.00MB	7a6ae8

下载完后解压放到某个文件夹里，并且把这个路径加入系统的PATH，达到以下的效果



```
(d2l) C:\Users\86178>whereis chromedriver
chromedriver: /c/Users/86178/AppData/Local/Programs/Python/Python38/Scripts/chromedriver.exe

(d2l) C:\Users\86178>
```

最后运行web scraping chrome就可以了！