

# Assessment 2 - Part 1 Webpage Design

<a href="#">Home</a>	<a href="#">Part 1 Booking</a>	<a href="#">Part 1 Wireframe</a>	<a href="#">Part 2 Game</a>	<a href="#">Part 2 Wireframe</a>
----------------------	--------------------------------	----------------------------------	-----------------------------	----------------------------------


## Parakai Springs


### Part 1 - Booking System


## Part 1 Booking System Design

### Reserved Area Booking

Description of reserved areas at Parakai Springs

Check In:  
 

Check Out:  
 

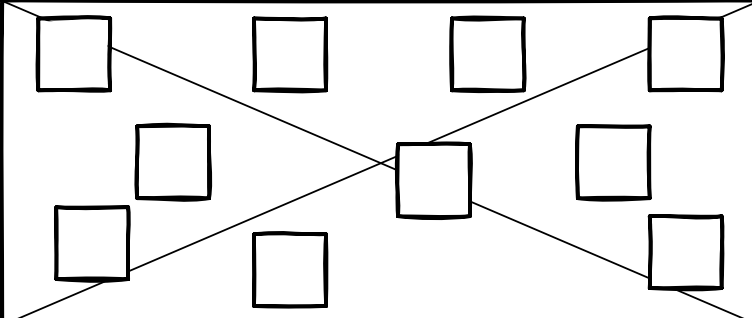
Capacity  
 

Search

#### Book a Reserved Area

Instructions for how to use the booking system.  
Following steps include:

1. Set the Check In and Check Out dates
2. Enter capacity required
3. Click Search to see available areas
4. Hover over areas to see details
5. Select an available area
6. Submit your booking



## Assessment 2 - Part 1 Wireframe By George Holman