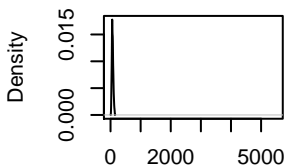
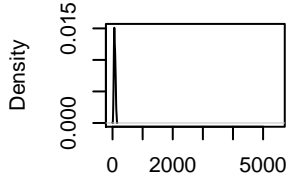
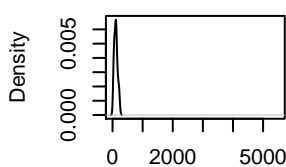


Sentiment Analysis

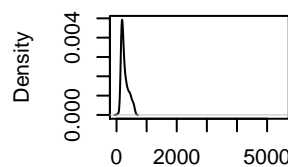
N = 145 Bandwidth = 7.122

Trending Topics

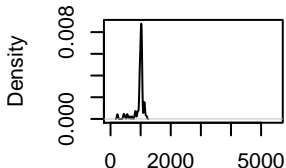
N = 186 Bandwidth = 7.939

Spike Detection

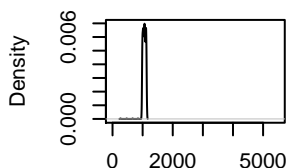
N = 37 Bandwidth = 22.85

Log Processing

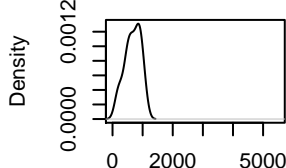
N = 359 Bandwidth = 33.71

Word Count

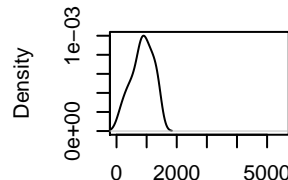
N = 103 Bandwidth = 17.01

Spam Filter

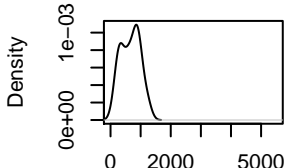
N = 1088 Bandwidth = 12.29

Fraud Detection

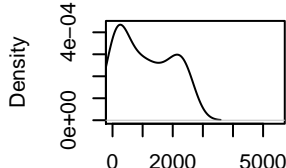
N = 40 Bandwidth = 113.2

Click Analytics

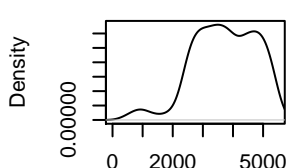
N = 44 Bandwidth = 151.2

Machine Outlier

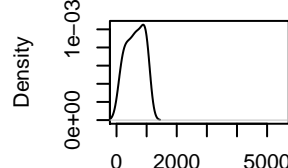
N = 41 Bandwidth = 134.5

Ads Analytics

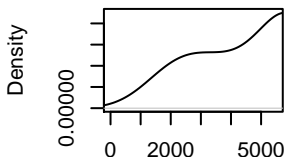
N = 42 Bandwidth = 375.9

Bargain Index

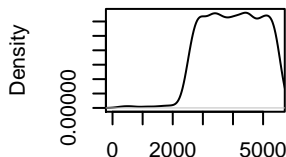
N = 671 Bandwidth = 255.3

Reinforcement Learner

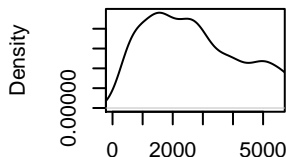
N = 34 Bandwidth = 133.1

Smart Grid

N = 9 Bandwidth = 986.4

Traffic Monitoring

N = 1423 Bandwidth = 197.6

VoIPStream

N = 708 Bandwidth = 384.8