

Cucumber Report

07-Apr-2025, 7:03:43 pm

Start : Apr 07, 7:02:56.187 pm

End : Apr 07, 7:03:41.977 pm

Duration : 45.790 s

Features

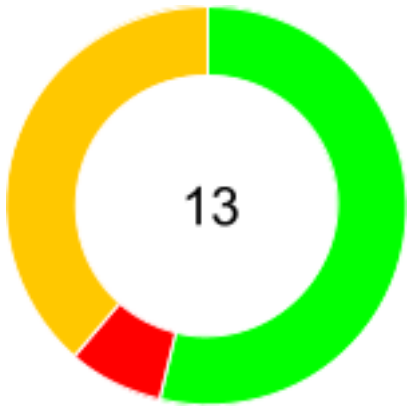
Scenarios

Steps

PASSED - 0
FAILED - 1
SKIPPED - 0

PASSED - 0
FAILED - 1
SKIPPED - 0

PASSED - 7
FAILED - 1
SKIPPED - 5



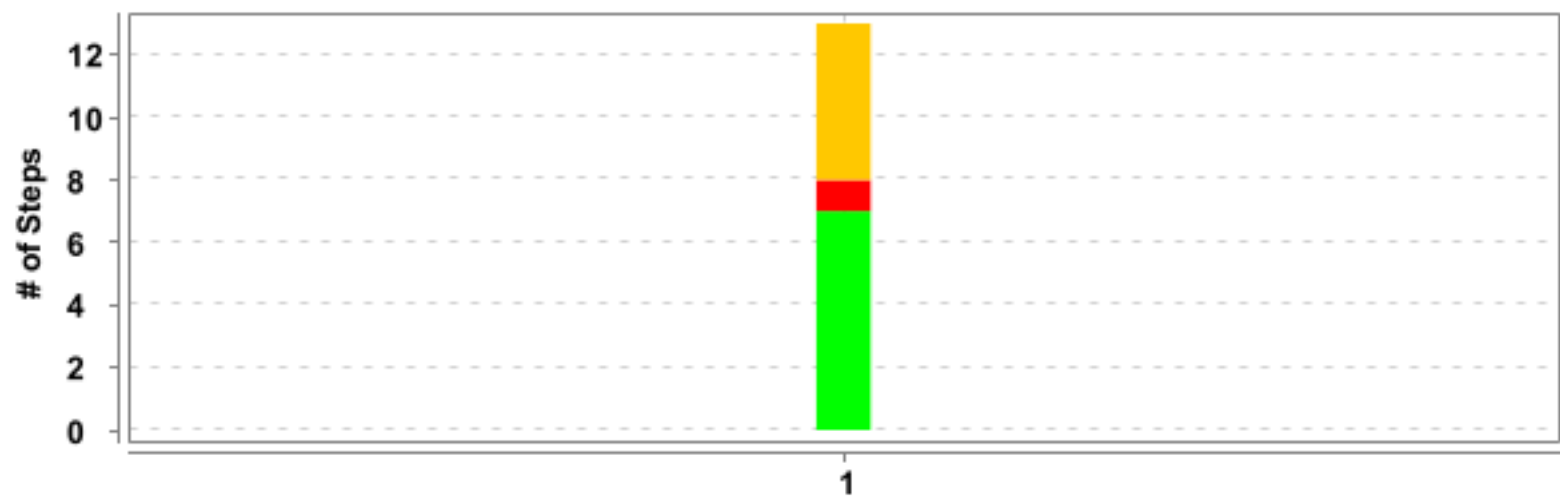
Feature		Scenario				Step			
Name	Duration	T	P	F	S	T	P	F	S
<u>Notebook Checkout Process</u>	45.790 s	1	0	1	0	13	7	1	5

#	Feature Name	Scenario Name
1	<u>Notebook Checkout Process</u>	<u>Complete notebook checkout with Excel data</u>

TAG	Scenario				Feature			
Name	T	P	F	S	T	P	F	S
@NotebookCheckout	1	0	1	0	1	0	1	0


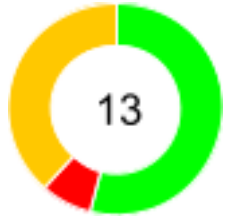


#	Feature Name	T	P	F	S	Duration
1	<u>Notebook Checkout Process</u>	1	0	1	0	45.790 s

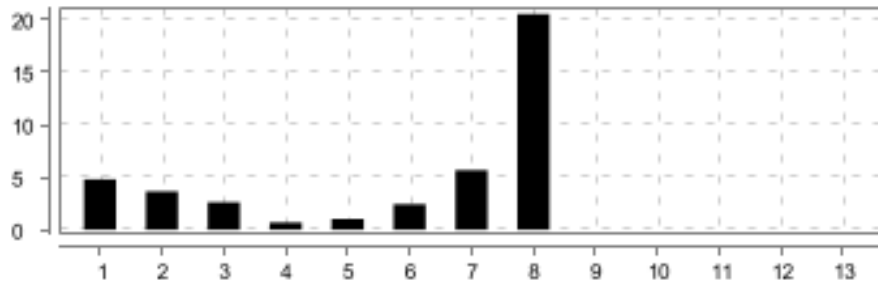
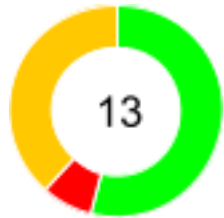


#	Feature Name	Scenario Name	T	P	F	S	Duration
1	<u>Notebook Checkout Process</u>	<u>Complete notebook checkout with Excel data</u>	13	7	1	5	45.787 s

Notebook Checkout Process

FAILED	DURATION - 45.790 s	Scenarios Total - 1 Pass - 0 Fail - 1 Skip - 0		Steps Total - 13 Pass - 7 Fail - 1 Skip - 5	
/ 7:02:56.187 pm // 7:03:41.977 pm /					

Complete notebook checkout with Excel data

<div>FAILED</div> <div>DURATION - 45.787 s</div>			<div>Steps</div> <div>Total - 13</div> <div>Pass - 7</div> <div>Fail - 1</div> <div>Skip - 5</div>	
/ 7:02:56.190 pm // 7:03:41.977 pm /				
Notebook Checkout Process				
@NotebookCheckout				

#	Step / Hook Details	Status	Duration
1	Given I am on the login page	PASSED	4.796 s
2	When I login with username "hariabi2502@gmail.com" and password "hariabi2502"	PASSED	3.646 s
3	And I navigate to the Notebooks category via Computers	PASSED	2.609 s
4	And I add the first notebook to cart	PASSED	0.699 s
5	And I navigate to the shopping cart	PASSED	1.032 s
6	And I accept terms and initiate checkout	PASSED	2.423 s
7	And I select new billing address	PASSED	5.659 s
8	Then I fill billing address from Excel file "src/test/resources/CheckoutData.xlsx" sheet "BillingAddress"	FAILED	20.530 s
	org.openqa.selenium.TimeoutException: Expected condition failed: waiting for visibility of [[ChromeDriver: chrome on windows (45ee0ce63ffae2642fe37b168b2ed32d)] -> xpath: //*[@id='billing-address-select']] (tried for 20 second(s) with 500 milliseconds interval) Build info: version: '4.30.0', revision: '509c7f17cc*' System info: os.name: 'Windows 11', os.arch: 'amd64', os.version: '10.0', java.version: '21.0.6' Driver info: org.openqa.selenium.chrome.ChromeDriver Capabilities {acceptInsecureCerts: false, browserName: chrome, browserVersion: 135.0.7049.41, chrome: {chromedriverVersion: 135.0.7049.42 (0f351bbd2617..., userDataDir: C:\Users\GOWRIS~1\AppData\L..., fedcm:accounts: true, goog:chromeOptions: {debuggerAddress: localhost:51800}, networkConnectionEnabled: false, pageLoadStrategy: normal, platformName: windows, proxy: Proxy(), se.cdp: ws://localhost:51800/devtoo..., se.cdpVersion: 135.0.7049.41, setWindowRect: true, strictFileInteractability: false, timeouts: {implicit: 0, pageLoad: 300000, script: 30000}, unhandledPromptBehavior: dismiss and notify, webauthn:extension:credBlob: true, webauthn:extension:largeBlob: true, webauthn:extension:minPinLength: true, webauthn:extension:prf: true,		

#	Step / Hook Details	Status	Duration
	webauthn:virtualAuthenticators: true} Session ID: 45ee0ce63ffae2642fe37b168b2ed32d at org.openqa.selenium.support.ui.WebDriverWait.timeoutException(WebDriverWait.java:84) at org.openqa.selenium.support.ui.FluentWait.until(FluentWait.java:228) at com.pages.CheckoutPage.waitForElement(CheckoutPage.java:75) at com.pages.CheckoutPage.selectNewBillingAddress(CheckoutPage.java:84) at com.action.CheckoutActions.fillBillingAddressFromExcel(CheckoutActions.java:15) at com.defenitions.LoginPagDefenitions.i_fill_billing_address_from_excel_file_sheet(LoginPagDefenitions.java:116) at ?.I fill billing address from Excel file "src/test/resources/CheckoutData.xlsx" sheet "BillingAddress"(file:///C:/Users/GOWRISANKAR/eclipse-cucumber/shop_website/src/test/resources/feature/checkout.feature:12) * Not displayable characters are replaced by '?'.		
9	And the user clicks the In Store Pickup checkbox and clicks the Continue button	SKIPPED	0.000 s
10	And the user chooses Cash on Delivery as the payment method and clicks the Continue button	SKIPPED	0.000 s
11	And the user clicks the Continue button under Payment Information	SKIPPED	0.000 s
12	And the user clicks the Confirm button under Confirm Order	SKIPPED	0.000 s
13	Then the user should see the order confirmation message	SKIPPED	0.000 s