

Overall

Vehicle Type

Revenue

Cancellation

Ratings

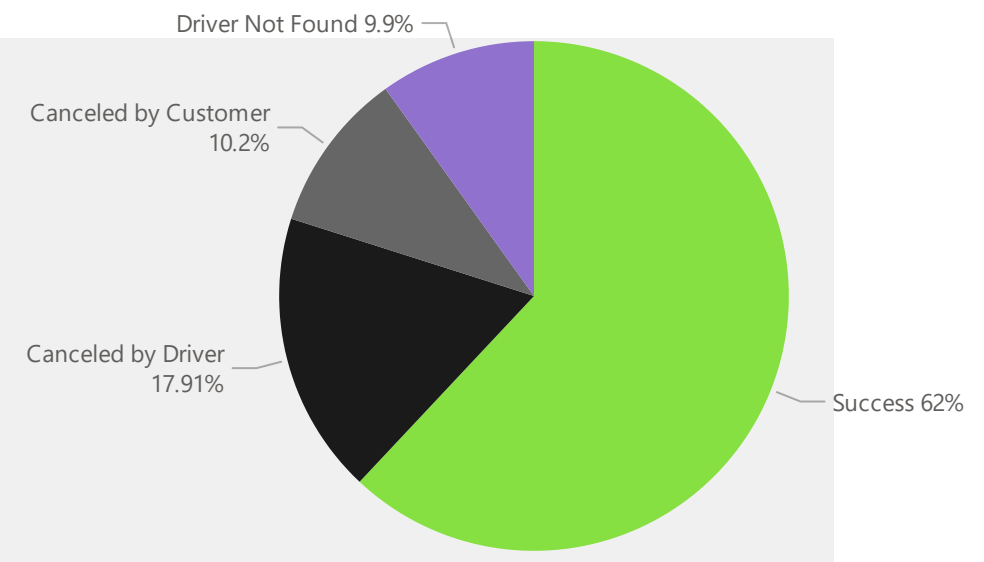
7/1/2024

7/30/2024

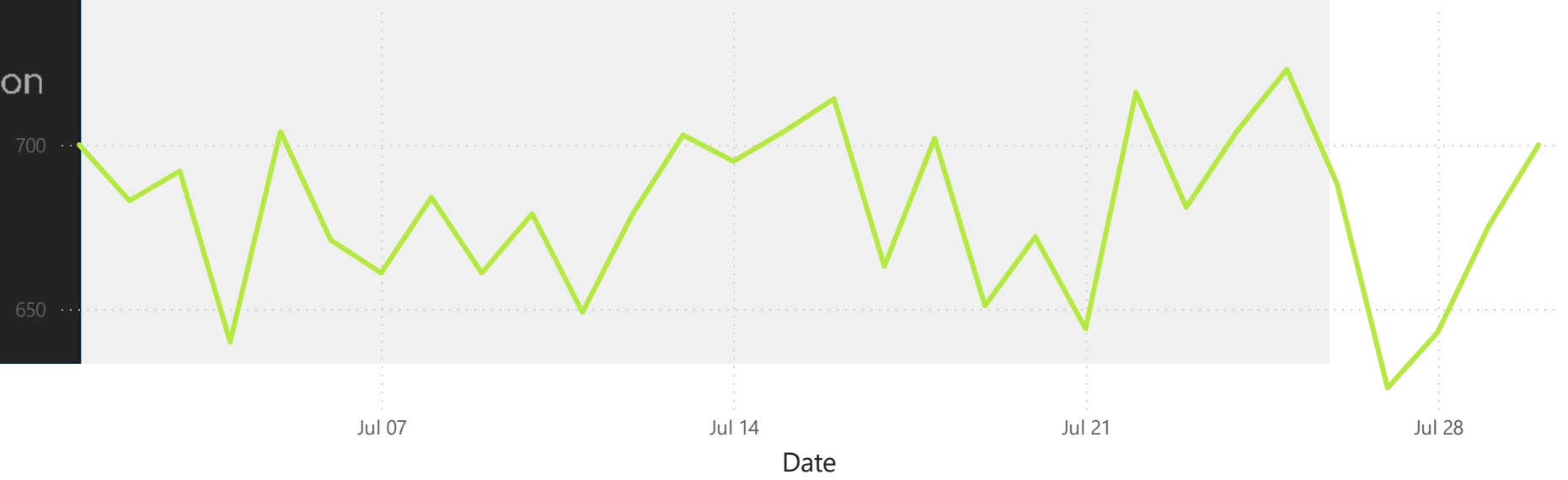
Total Bookings  
**20407**

Booking Value  
**11M**

Booking Status Breakdown



Ride Volume Over Time





Overall



Vehicle Type



Revenue



Cancellation



Ratings

| Vehicle Type  | Total Booking Value | Success Booking Value | Avg. Distance Travelled | Total Distance Travelled |
|---|---------------------|-----------------------|-------------------------|--------------------------|
| <br>Prime Sedan | 1.67M               | 1.06M                 | 15.27                   | 44.97K                   |
| <br>Prime SUV   | 1.58M               | 962.25K               | 15.19                   | 44.73K                   |
| <br>Prime Plus  | 1.54M               | 934.88K               | 14.87                   | 41.46K                   |
| <br>Mini        | 1.57M               | 973.65K               | 15.72                   | 45.06K                   |
| <br>Auto        | 1.59M               | 992.78K               | 6.21                    | 18.12K                   |
| <br>Bike      | 1.58M               | 985.07K               | 16.16                   | 47.64K                   |
| <br>E-Bike     | 1.62M               | 994.76K               | 15.68                   | 46.99K                   |



Overall



Vehicle Type



Revenue

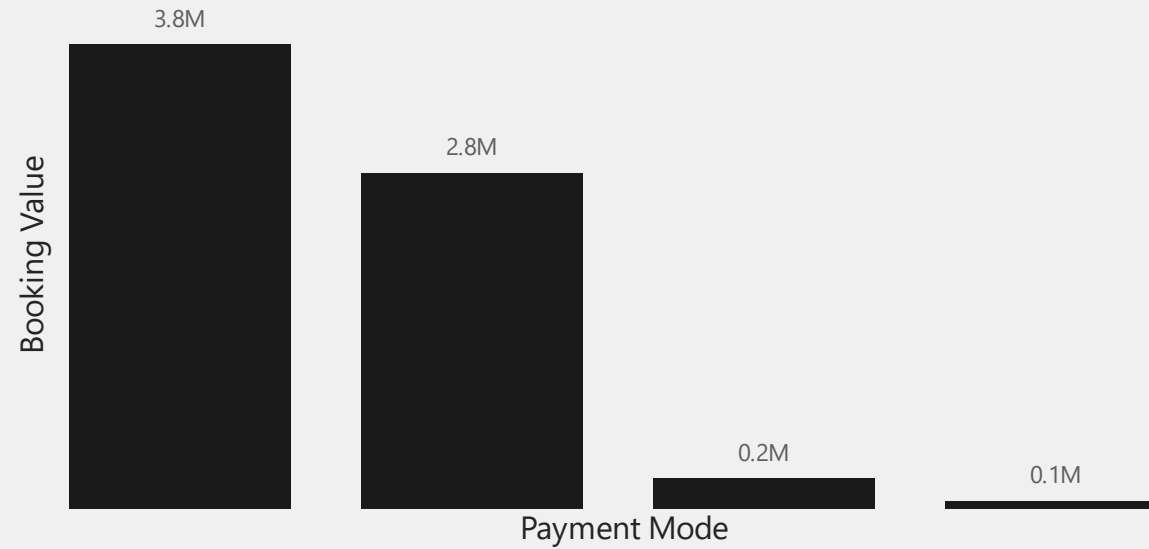


Cancellation



Ratings

## Mode of Payment



7/1/2024



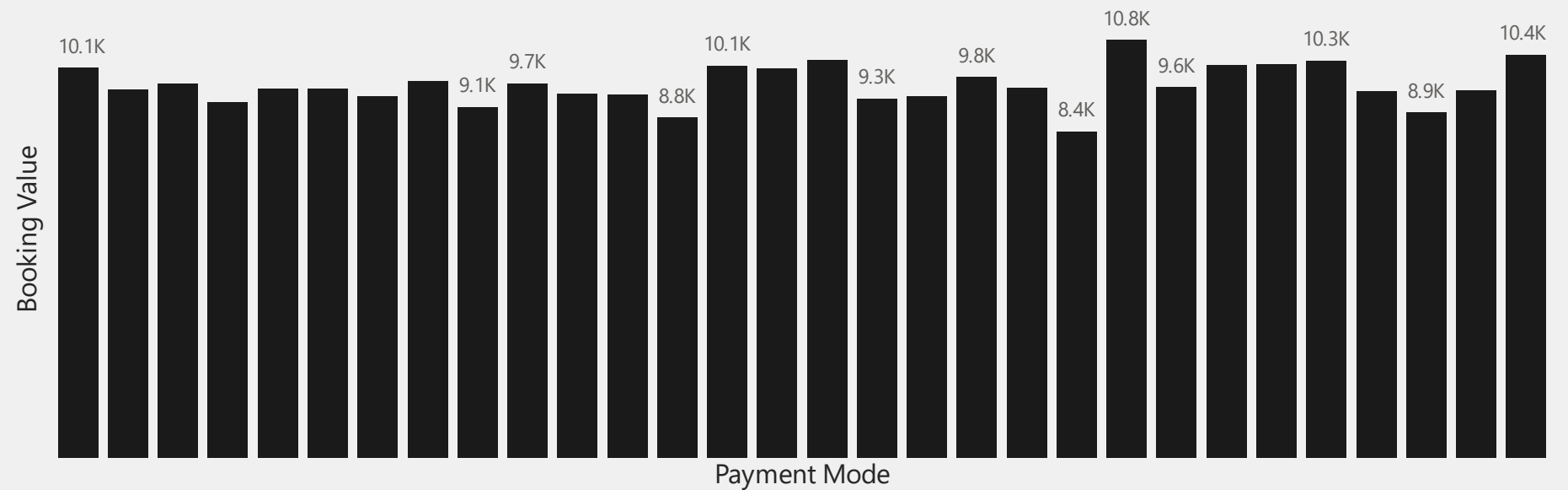
7/30/2024



## Top Customers

| Customer ID | Booking Value |
|-------------|---------------|
| CID307511   | 3242          |
| CID367635   | 3098          |
| CID449284   | 2999          |
| CID836942   | 3757          |
| CID940408   | 3182          |
| Total       | 16278         |

## Mode of Payment





Overall



Vehicle Type



Revenue



Cancellation



Ratings

7/1/2024

7/30/2024

Total Bookings

**20407**

Success Bookings

**12652**

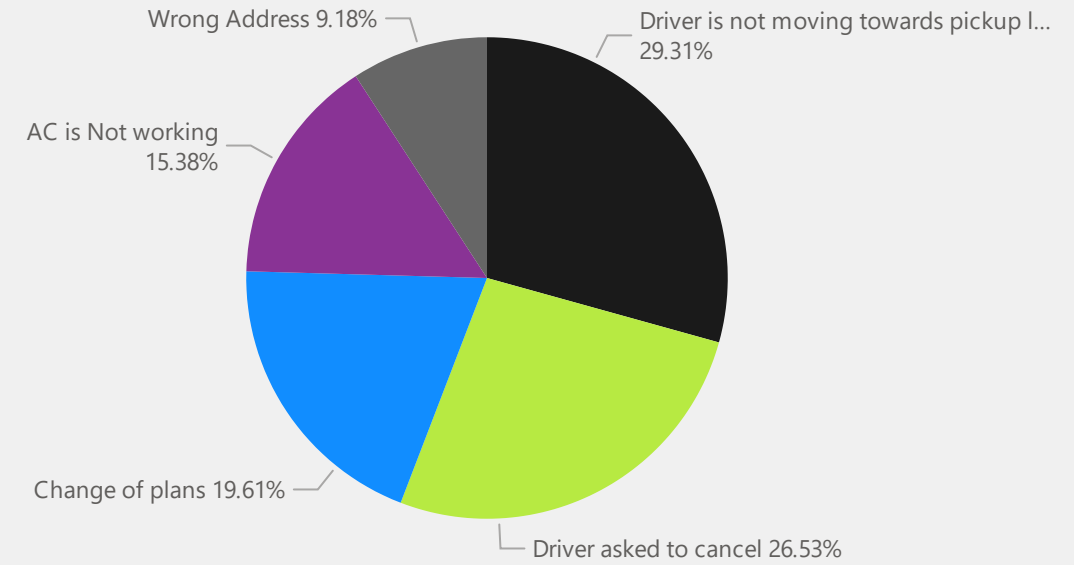
Canceled Bookings

**5735**

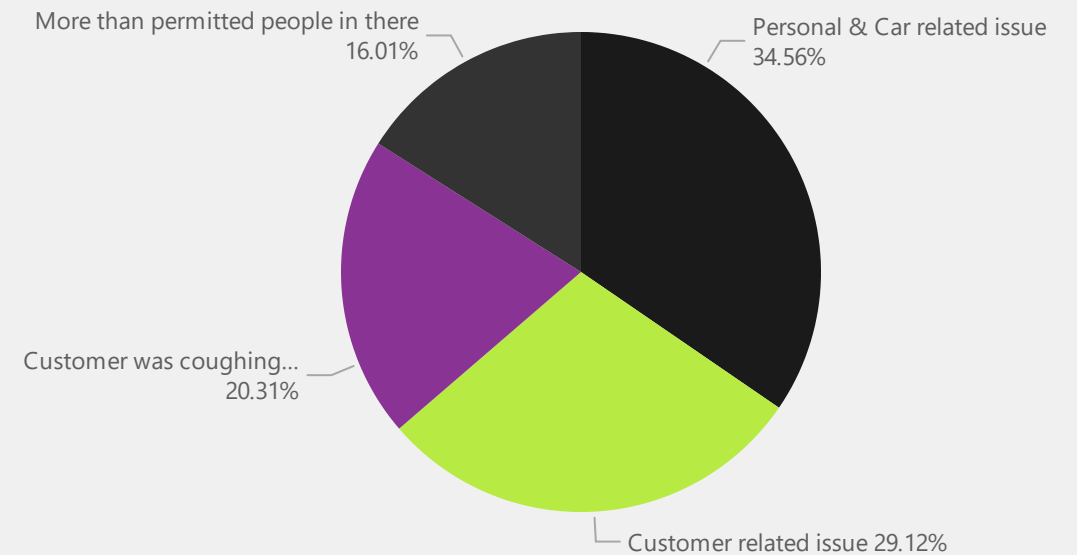
Cancellation Rate

**28%**

## Canceled by Customer



## Canceled by Driver





Overall



Vehicle Type



Revenue



Cancellation



Ratings

7/1/2024



7/30/2024



## Drivers Ratings

|             |           |            |      |      |      |        |
|-------------|-----------|------------|------|------|------|--------|
|             |           |            |      |      |      |        |
| Prime Sedan | Prime SUV | Prime Plus | Mini | Auto | Bike | E-Bike |
| 4.00        | 4.00      | 4.01       | 3.99 | 3.99 | 3.99 | 4.00   |

## Customers Ratings

|             |           |            |      |      |      |        |
|-------------|-----------|------------|------|------|------|--------|
|             |           |            |      |      |      |        |
| Prime Sedan | Prime SUV | Prime Plus | Mini | Auto | Bike | E-Bike |
| 3.99        | 3.98      | 4.00       | 4.02 | 4.00 | 3.98 | 3.98   |