

BANK LOAN REPORT | SUMMARY

SUMMARY

OVERVIEW

Details

STATE

All

GRADE

All

PURPOSE

All

Total Loan Application

38.6K

MTD

4.3K

MoM

6.9%

Total Funded Amount

\$435.8M

MTD

\$54.0M

MoM

13%

Total Amount Recived

\$473.1M

MTD

\$58.1M

MoM

16%

Average Intrest Rate

12%

MTD

12%

MoM

3%

Average DTI

13.3%

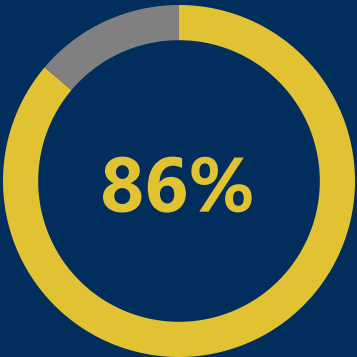
MTD

13.7%

MoM

2.7%

Good Loan Issues



33K

Good Loan Applications

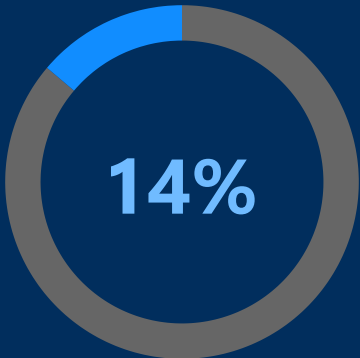
\$370M

Good Loan Funded Amount

\$436M

Good Loan Recived Amount

Bad Loan Issues



5K

Bad Loan Applications

\$66M

Bad Loan Funded Amount

\$37M

Bad Loan Recived Amount

LOAN STATUS

Loan Status	Amount Received	Funded Amount	Loan Applications	MTD Funded Amount	PMTD Amount Received	Avg Interest Rate	Avg DTI
Fully Paid	\$411,586,256	\$351,358,350	32145	\$41,302,025	\$42,420,451	12%	13.2%
Charged Off	\$37,284,763	\$65,532,225	5333	\$8,732,775	\$3,994,065	14%	14.0%
Current	\$24,199,914	\$18,866,500	1098	\$3,946,625	\$3,717,514	15%	14.7%
Grand Total	\$473,070,933	\$435,757,075	38576	\$53,981,425	\$50,132,030	12%	13.3%

BANK LOAN REPORT | OVERVIEW

SUMMARY

OVERVIEW

Details

SELECT MEASURE

Total Funded Am... ▾

STATE

All ▾

GRADE

All ▾

GOOD v BAD LOAN

All ▾

Total Loan Application

38.6K

MTD

4.3K

MoM

6.9%

Total Funded Amount

\$435.8M

MTD

\$54.0M

MoM

13%

Total Amount Recived

\$473.1M

MTD

\$58.1M

MoM

16%

Average Intrest Rate

12%

MTD

12%

MoM

3%

Average DTI

13.3%

MTD

13.7%

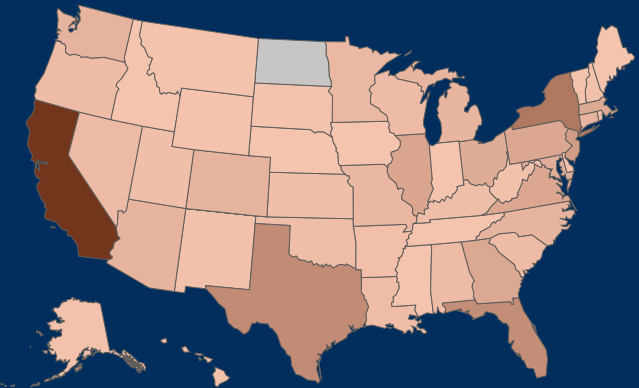
MoM

2.7%

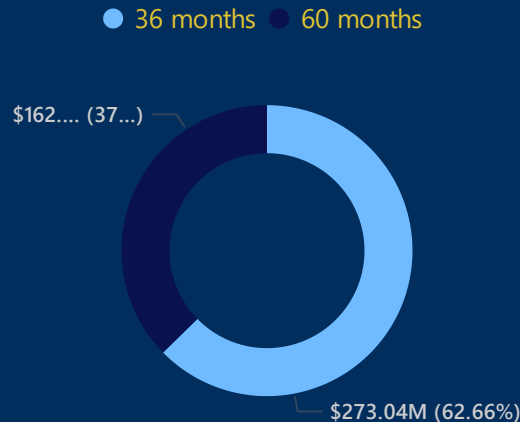
Total Funded Amount by Month



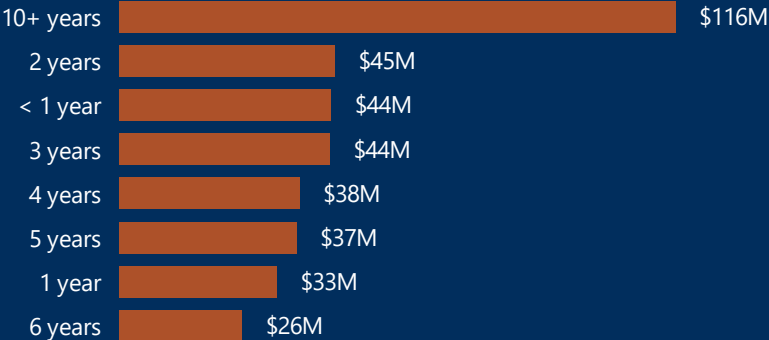
Total Funded Amount by State



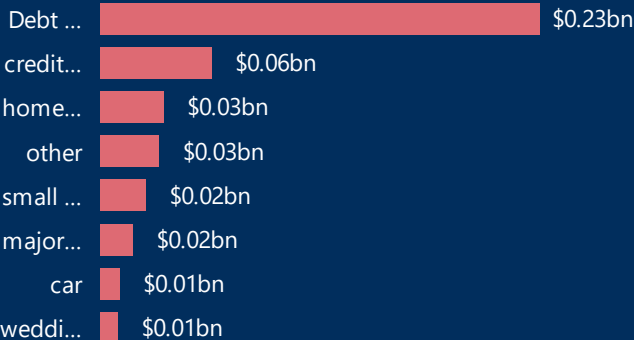
Total Funded Amount by Term




Total Funded Amount by Employee Length



Total Funded Amount by Purpose



Total Funded Amount by Home Ownership



BANK LOAN REPORT | DETAILS

SUMMARY

OVERVIEW

Details

SELECT MEASURE

Total Amount Rec... ▾

STATE

All ▾

GRADE

All ▾

GOOD v BAD LOAN

All ▾

Total Loan Application

38.6K

MTD MoM

4.3K 6.9%

Total Funded Amount

\$435.8M

MTD MoM

\$54.0M 13%

Total Amount Recived

\$473.1M

MTD MoM

\$58.1M 16%

Average Intrest Rate

12%

MTD MoM

12% 3%

Average DTI

13.3%

MTD MoM

13.7% 2.7%

ID	Purpose	HomeOwnership	Grade	Sub Grade	Issue Date	Funded Amount	Intrest Rate	Installment	Amount Received
54734	Debt consolidation	RENT	B	B4	8/9/2021	\$25,000	0.12	829.10	\$29,330
55742	credit card	RENT	B	B5	5/8/2021	\$7,000	0.11	228.22	\$8,216
57245	Debt consolidation	OWN	C	C2	3/10/2021	\$1,200	0.13	40.50	\$1,458
57416	Debt consolidation	RENT	C	C3	11/9/2021	\$10,800	0.14	366.86	\$13,208
58915	Debt consolidation	RENT	B	B3	4/8/2021	\$7,500	0.10	162.34	\$5,844
59006	credit card	MORTGAGE	C	C5	9/9/2021	\$3,000	0.14	102.92	\$3,705
61390	credit card	MORTGAGE	A	A5	2/10/2021	\$4,000	0.08	125.13	\$4,452
61419	Debt consolidation	RENT	D	D2	2/10/2021	\$5,600	0.15	194.02	\$6,475
62102	Debt consolidation	RENT	B	B1	4/10/2021	\$3,200	0.10	103.08	\$3,414
65426	car	MORTGAGE	B	B1	8/9/2021	\$4,000	0.11	131.22	\$2,755
65640	home improvement	MORTGAGE	C	C2	5/8/2021	\$5,000	0.11	87.19	\$3,154
66431	Debt consolidation	RENT	B	B5	2/9/2021	\$2,525	0.12	84.12	\$3,028
66749	Debt consolidation	MORTGAGE	C	C4	12/8/2021	\$10,625	0.13	360.43	\$12,975
66943	Debt consolidation	RENT	B	B4	8/10/2021	\$2,800	0.11	61.57	\$3,144
66964	Debt consolidation	MORTGAGE	D	D3	6/8/2021	\$7,500	0.13	253.58	\$8,138