

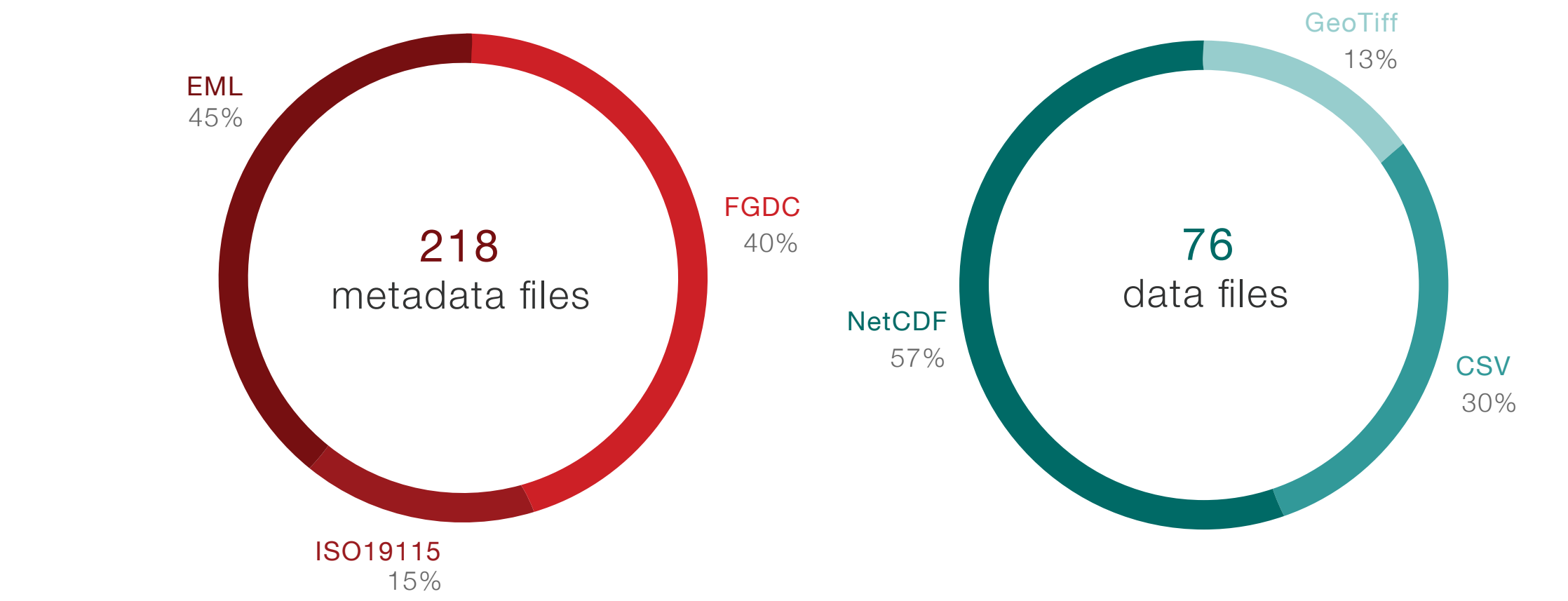
Dave Vieglais



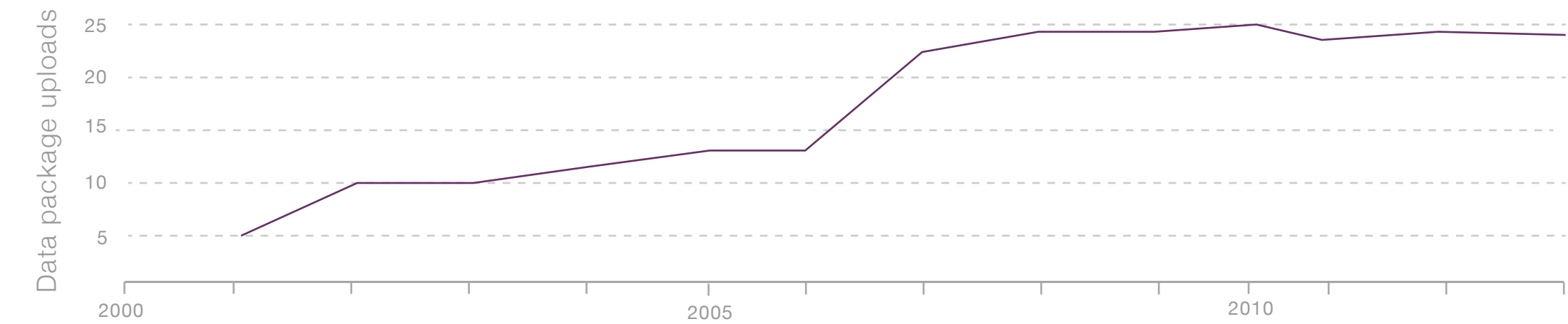
University of Kansas • Funded by NSF #1156743, NOAA #435215 • Contributor since 2012

Bio from identity registry. Lorem ipsum dolar sit amet illo error ipsum veritatis aut iste perspiciatis iste voluptas natus illo quasi odit aut natus consequuntur consequuntur, aut natus illo voluptatem odit perspiciatis laudantium rem doloreque totam voluptas. Voluptasdicta eaque beatae aperiam ut enim voluptatem explicabo explicabo, voluptas quia odit fugit accusantium totam totam architecto explicabo sit quasi fugit fugit, totam doloreque unde sunt sed dicta quae accusantium fugit voluptas nemo voluptas voluptatem rem quae aut veritatis quasi

✉ vieglais@ku.edu 🌐 http://www.vieglais.com



218 uploaded packages



768

metadata

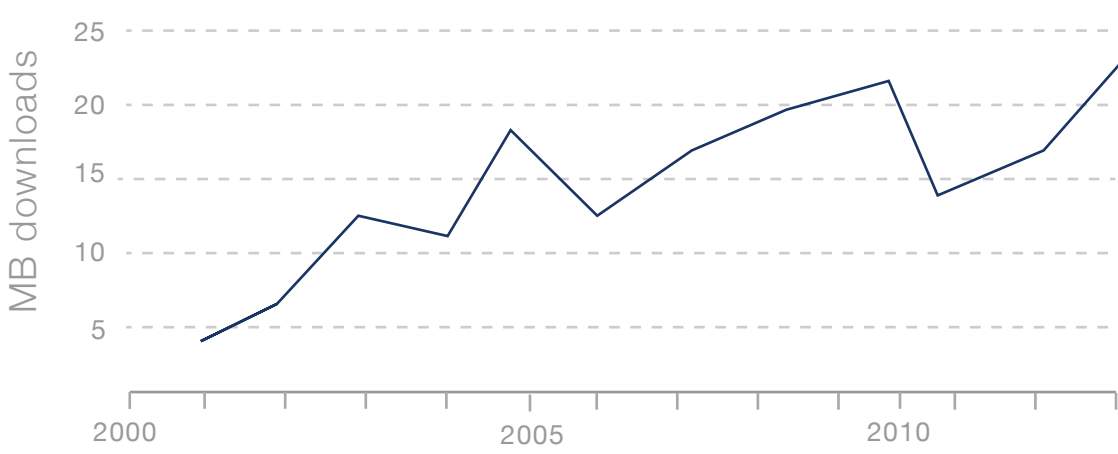
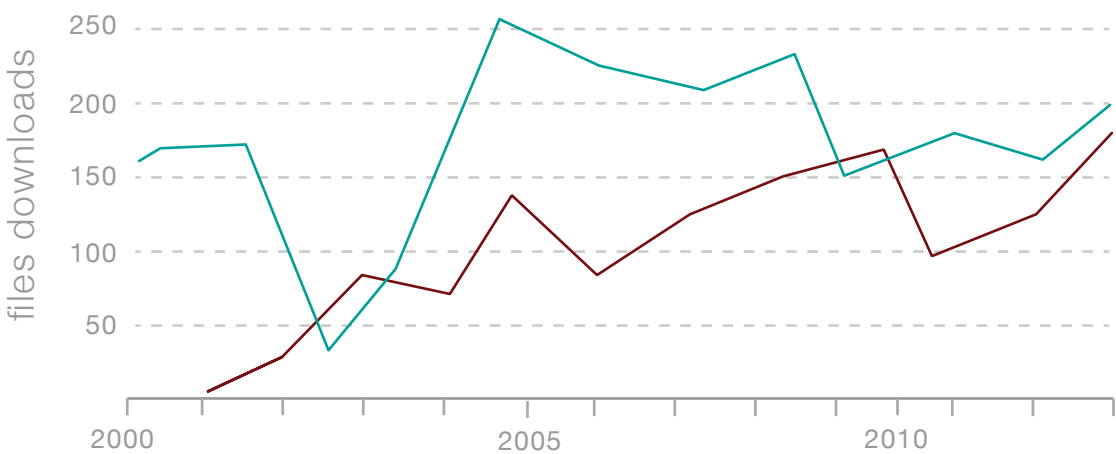
1,256

data

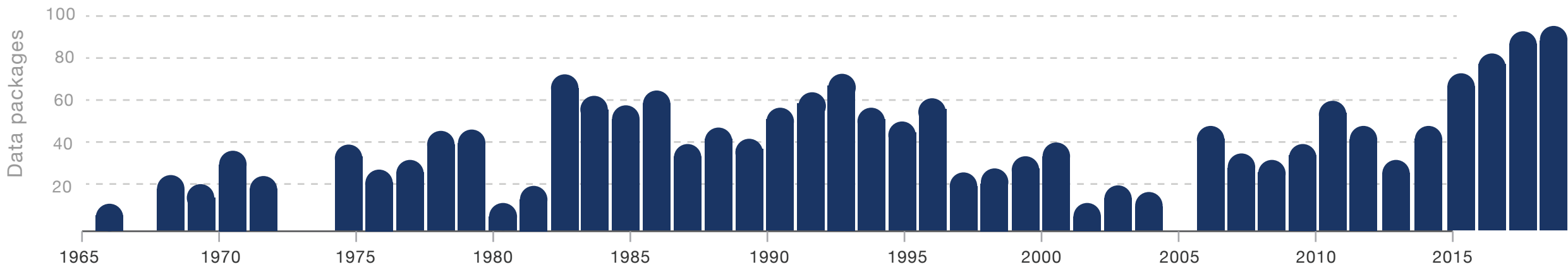
32.8

MB

downloaded



47 years of data coverage 1966-2013



Mapping 1 to 18 of 18 data packages



Prev 1 Next

Sort by Most recent

| | | | |
|--|--|---|--|
| | | Kevin Brennan. 2013. Injury Assessment to Herring around Kodiak Island and Alaska Peninsula - AWL data (1970-1990). df35b.140.6 | |
| | | 2013. C. Hart Merriam Climate Station Hourly RAW Data. paullheinrich.27.2 | |
| | | 2013. C. Hart Merriam Climate Station Daily RAW Data. paullheinrich.26.2 | |
| | | Paul Dijkstra. 2013. Position-specific metabolic tracer probing of soil metabolic networks (1 of 4) - Substrate. paullheinrich.18.3 | |
| | | Paul Dijkstra. 2013. Position-specific metabolic tracer probing of soil metabolic networks (2 of 4) - Anoxia. paullheinrich.17.4 | |
| | | Paul Dijkstra. 2013. Position-specific metabolic tracer probing of soil metabolic networks (4 of 4) - Soils Age Gradient. paullheinrich.15.5 | |
| | | Paul Dijkstra. 2013. Position-specific metabolic tracer probing of soil metabolic networks (3 of 4) - Litter. paullheinrich.19.2 | |
| | | Paul Dijkstra, and Rebecca Mau. 2013. CO2 production and the priming effect in different ecosystems. paullheinrich.13.2 | |
| | | South African Institute for Aquatic Biodiversity. 2013. Illustrations of fish specimens and fish morphology and anatomy, mostly of species occurring in the Western Indian Ocean, and estuaries and rivers of Africa. saiab.3.4 | |
| | | Jamie Brown. 2013. Trace Gas Exchange. paullheinrich.8.7 | |
| | | Lyssette E. Munoz-Villers. 2013. Continuous streamflow measurements from three different headwater tropical montane catchments in central Veracruz, Mexico (2008-2010). knb-enchilada.hydro1.5 | |