

Lucerne University of
Applied Sciences and Arts

HOCHSCHULE LUZERN

FH Zentralschweiz

Energy Dashboard

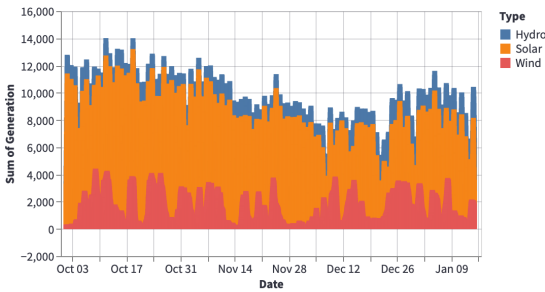
Rolling mean value:

10

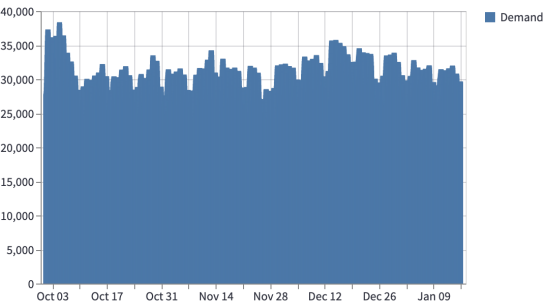
1

1273

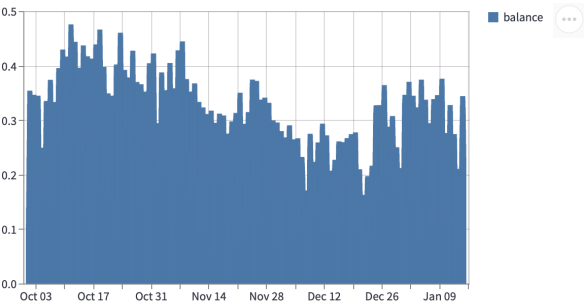
Energy Generation



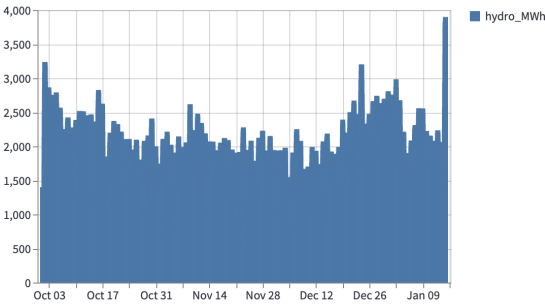
Energy Demand



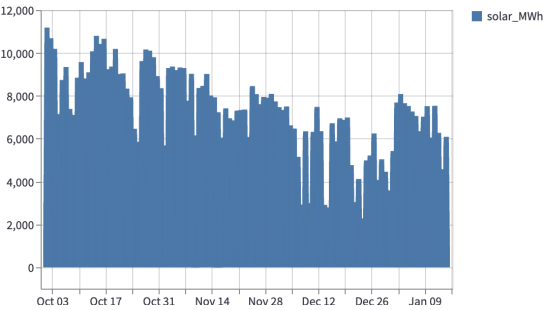
Net balance



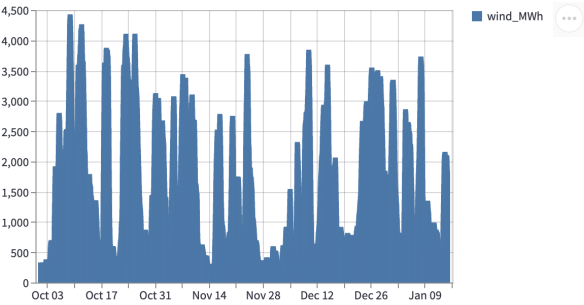
Energy Overview by Type: Hydro



Energy Overview by Type: Solar



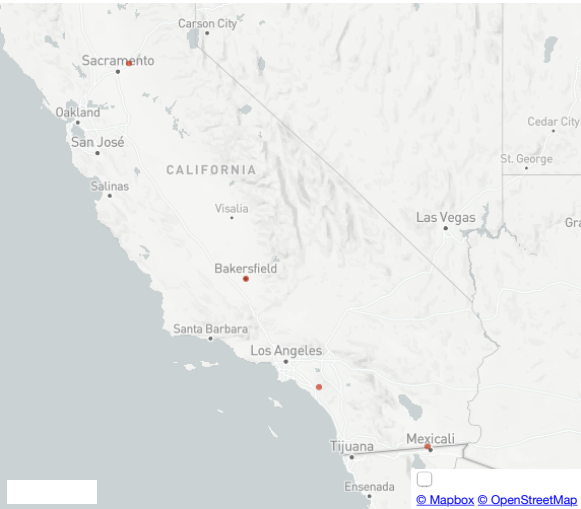
Energy Overview by Type: Wind



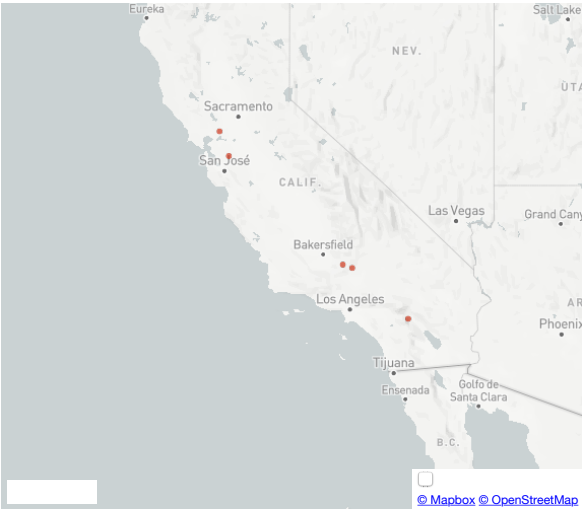
Energy Generation by Type and Location: Hydro



Energy Generation by Type and Location: Solar



Energy Generation by Type and Location: Wind



Weather description per location:

- Yosemite Valley | Mostly observed weather condition: Clouds
- Tahoe Vista | Mostly observed weather condition: Clouds
- Lassen | Mostly observed weather condition: Clouds
- Eldorado | Mostly observed weather condition: Clouds

Weather description per location:

- Calexico | Mostly observed weather condition: Clouds
- Los Angeles | Mostly observed weather condition: Clouds
- Bakersfield | Mostly observed weather condition: Mist
- Rancho Santa Margarita | Mostly observed weather condition: Clouds
- Citrus Heights | Mostly observed weather condition: Mist
- Red Bluff | Mostly observed weather condition: Clouds
- San Francisco | Mostly observed weather condition: Clouds

Weather description per location:

- Mojave | Mostly observed weather condition: Clouds
- Tehachapi | Mostly observed weather condition: Clouds
- Palm Springs | Mostly observed weather condition: Clouds
- Livermore | Mostly observed weather condition: Clouds
- Fairfield | Mostly observed weather condition: Mist

Last update of data: Sun Jan 16 11:11:32 2022 (UTC)

Update data?

Developed by Bezos Warehousing & Lakes Inc.
[Gabriel Stechschulte](#) | [Aristide Guldenschuh](#) | [Bernardo Freire Barboza da Cruz](#)