

## Face Recognition System (Website)

### Routes:

```
use App\Http\Controllers\AttendanceController;
use App\Http\Controllers\DashboardController;
use App\Http\Controllers\EmployeeInformationsController;
use App\Http\Controllers\LeavesController;
use App\Http\Controllers\LoginAuthController;
use App\Http\Controllers\OfficialBusinessController;
use App\Http\Controllers\OvertimesController;
use App\Http\Controllers\PayrollController;
use App\Http\Controllers\ProfileController;
use App\Http\Controllers\RegisterUserController;
use App\Http\Controllers\SideTopContentController;
use App\Http\Controllers\UndertimesController;
use App\Http\Controllers\UserAccountsController;
use Illuminate\Support\Facades\Route;

// Register
Route::get('/register', [RegisterUserController::class, 'index']);
Route::post('/register', [RegisterUserController::class, 'store'])->name('register');

// Login
Route::get('/login', [LoginAuthController::class, 'index']);
Route::post('/login', [LoginAuthController::class, 'authenticate'])->name('login');

// Logout
Route::get('/logout', [LoginAuthController::class, 'logout'])->name('logout');

// Dashboard
Route::get('/dashboard', [DashboardController::class, 'index'])->middleware(['auth'])->name('dashboard');

// Attendance
Route::get('/my_attendance', [AttendanceController::class, 'index'])->name('attendance');

// Official Business
Route::get('/my_official_business', [OfficialBusinessController::class, 'index'])->name('officialbusiness');

// Overtimes
Route::get('/my_overtimes', [OvertimesController::class, 'index'])->name('overtimes');

// Undertimes
Route::get('/my_undertimes', [UndertimesController::class, 'index'])->name('undertimes');

// Leaves
Route::get('/my_leaves', [LeavesController::class, 'index'])->name('leaves');

// Payroll
Route::get('/payroll', [PayrollController::class, 'index'])->name('payroll');

// Profile
Route::get('/profile', [ProfileController::class, 'index'])->name('profile');
Route::post('/profile/{id}/update', [ProfileController::class, 'update'])->name('mp_update');

// User Accounts
Route::get('/user_accounts', [UserAccountsController::class, 'index'])->name('user_accounts');
Route::post('/user_accounts', [UserAccountsController::class, 'store'])->name('add_user');
Route::get('/user_accounts/{id}/delete', [UserAccountsController::class, 'destroy'])->name('delete');
Route::get('/user_accounts/{id}/activate', [UserAccountsController::class, 'activate'])->name('activate');
Route::get('/user_accounts/{id}/edit', [UserAccountsController::class, 'edit'])->name('edit');
Route::post('/user_accounts/{id}/update', [UserAccountsController::class, 'update'])->name('update');

// Employee Informations
Route::get('/employee_informations', [EmployeeInformationsController::class, 'index'])->name('employee_informations');
Route::get('/employee_information/{id}/show', [ProfileController::class, 'show'])->name('edit_profile');

// SideTopContent
Route::post('/profile_image', [SideTopContentController::class, 'profile_image'])->name('upload_img');
```

## Register (View)

Blade File: register.blade.php

Controller: RegisterUserController.php

Create Account button: store()




Illustration of a person standing next to a calendar and various charts, representing a system or process.

### Sign up to DTC Attendance Monitoring System

**First Name**  **Last Name**

**Email**

**Password**

**Re-type Password**

☐ Creating an account means you're okay with our [Terms of Service](#), and [Privacy Policy](#).

Already a member? [Sign In](#).

[Create Account](#)

## Sign In (View)

Blade File: login.blade.php

Controller: LoginAuthController.php

Login button: authenticate()




Illustration of a person standing next to a calendar, representing a system or process.

### Sign in to DTC Attendance Monitoring System

**Email**

**Password**

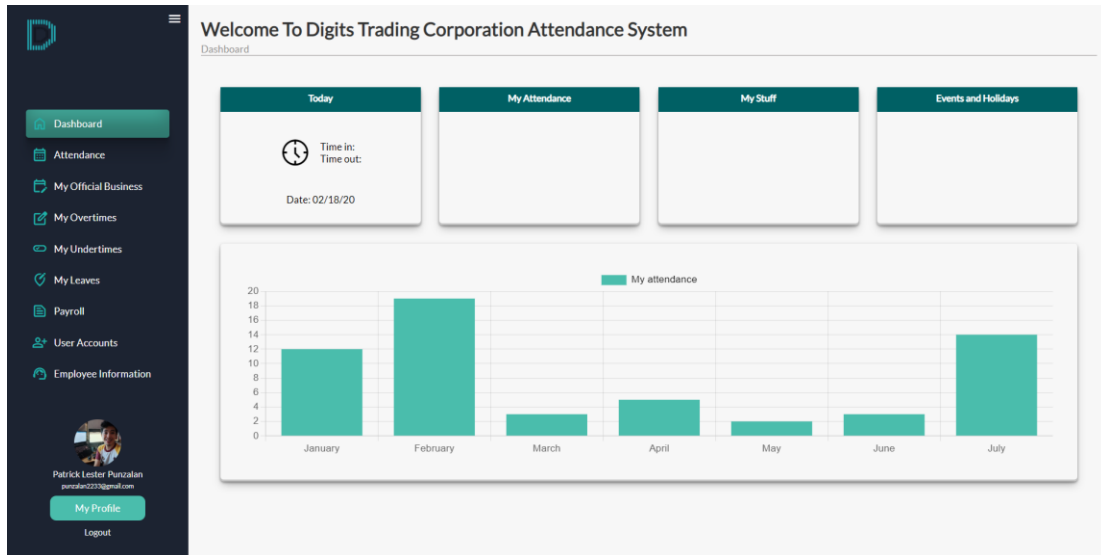
Not a member? [Sign up](#).

[Login](#)

## Dashboard (View)

Blade File: dashboard.blade.php

Controller: DashboardController.php



## Attendance (View)

Blade File: my\_attendance.blade.php

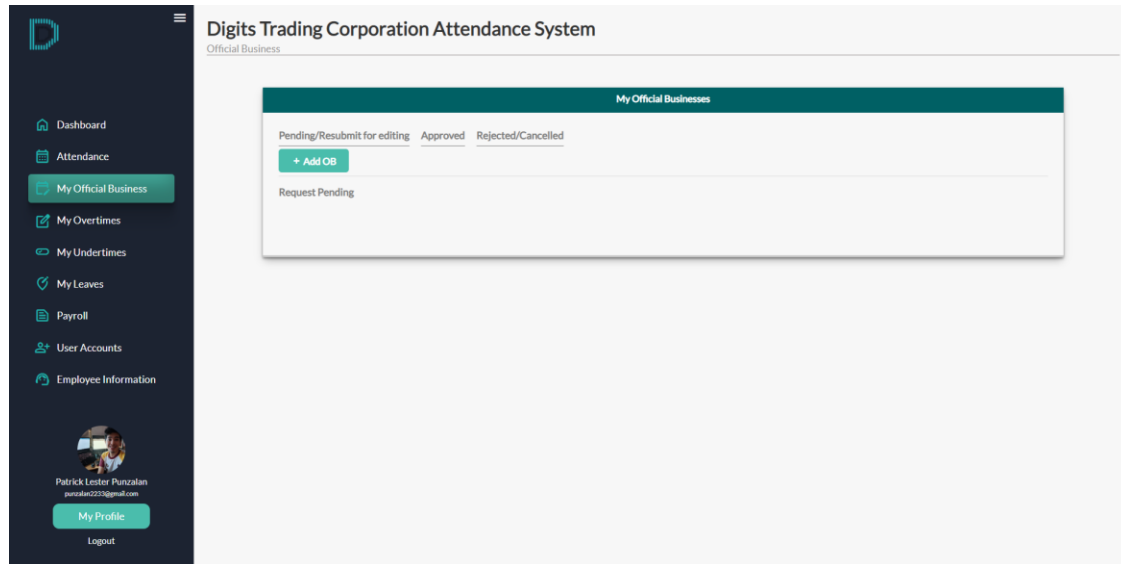
Controller: AttendanceController.php

The page is titled "Digits Trading Corporation Attendance System" and "My Attendance". It features a sidebar with navigation links: Dashboard, Attendance, My Official Business, My Overtimes, My Undertimes, My Leaves, Payroll, User Accounts, and Employee Information. The main content area includes a "My Attendance Summary Report" form with "From:" and "To:" date pickers, both set to "dd/mm/yyyy", and a "Generate" button.

## My Official Business (View)

Blade File: my\_official\_business.blade.php

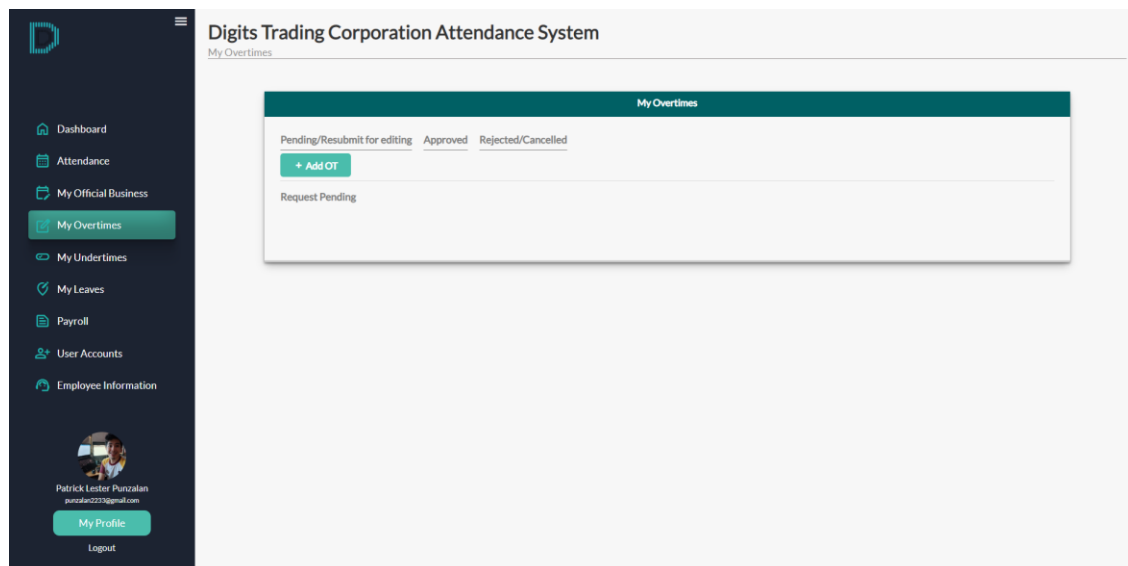
Controller: AttendanceController.php



## My Overtimes (View)

Blade File: my\_official\_business.blade.php

Controller: OfficialBusinessController.php



## My Undertimes (View)

Blade File: my\_undertimes.blade.php

Controller: UndertimesController.php

The screenshot shows the 'My Undertimes' view within the Digits Trading Corporation Attendance System. The left sidebar contains a navigation menu with options: Dashboard, Attendance, My Official Business, My Overtimes, My Undertimes (highlighted), My Leaves, Payroll, User Accounts, and Employee Information. Below the menu is a user profile for Patrick Lester Punzalan with a 'My Profile' button and a 'Logout' link. The main content area is titled 'My Undertimes' and features a header with tabs: 'Pending/Resubmit for editing', 'Approved', and 'Rejected/Cancelled'. A '+ Add UT' button is located below the tabs. The main content area displays 'Request Pending'.

## My Leaves (View)

Blade File: my\_leaves.blade.php

Controller: LeavesController.php

The screenshot shows the 'My Leaves' view within the Digits Trading Corporation Attendance System. The left sidebar is identical to the previous view, with 'My Leaves' highlighted in the navigation menu. The main content area is titled 'My Leaves' and features a header with tabs: 'Current Leave Credits', 'Approved', and 'Rejected/Cancelled'. A '+ Add' button is located to the right of the 'Current Leave Credits' tab. Below the tabs, there is a table showing leave credits:

Leave Type	Credits
Sick : Default Sick leave policy	0
Vacation : Default Vacation leave policy	0

Below the table, there are links for 'Pending/Resubmit for editing', 'Approved', and 'Rejected/Cancelled'.

## Payroll (View)

Blade File: payroll.blade.php

Controller: PayrollController.php

The screenshot shows the Payroll view in the Digits Trading Corporation Attendance System. The sidebar on the left contains navigation links: Dashboard, Attendance, My Official Business, My Overtimes, My Undertimes, My Leaves, Payroll (highlighted), User Accounts, and Employee Information. The main content area has a header "Digits Trading Corporation Attendance System" and a sub-header "Payroll". Below the header, there is a search bar and a table of payroll entries. The table has columns: Description, Basic, DeMinimis, OT, DeMinimis, SSS, PhilHealth, PAGIBIG, Tax, Adj(+), Adj(-), and NetAmount. A "View" button is located at the bottom right of the table. The table shows one entry with a "View" button.

Description	Basic	DeMinimis	OT	DeMinimis	SSS	PhilHealth	PAGIBIG	Tax	Adj(+)	Adj(-)	NetAmount

## User Accounts (View)

Blade File: useraccounts.blade.php

Controller: UserAccountsController.php

The screenshot shows the User Accounts view in the Digits Trading Corporation Attendance System. The sidebar on the left contains navigation links: Dashboard, Attendance, My Official Business, My Overtimes, My Undertimes, My Leaves, Payroll, User Accounts (highlighted), and Employee Information. The main content area has a header "Digits Trading Corporation Attendance System" and a sub-header "User Accounts". Below the header, there is an "Add Account" button and a table of user accounts. The table has columns: ID, First Name, Last Name, Name, Email, Role, Created at, Updated at, Status, and Actions. The table shows two entries: one with ID 15 (Patrick Lester Punzalan) and one with ID 20 (Gab Quling). Each entry has "View", "Edit", and "Deactivate" buttons. The "Deactivate" button is red and disabled for the first entry.

ID	First Name	Last Name	Name	Email	Role	Created at	Updated at	Status	Actions
15	Patrick Lester	Punzalan	Patrick Lester Punzalan	punzalan223@gmail.com	EMPLOYEE	2023-04-13 06:57:50	2023-05-08 23:59:56	ACTIVE	<a href="#">View</a> <a href="#">Edit</a> <a href="#">Deactivate</a>
20	Gab	Quling	Gab Quling	gab@gmail.com	EMPLOYEE	2023-04-27 03:25:32	2023-05-09 00:05:53	INACTIVE	<a href="#">View</a> <a href="#">Edit</a> <a href="#">Activate</a>

Add Account button: store() method

View button: edit() method

Edit button: edit() method

Activate button: activate() method

Deactivate button: destroy() method

Update button: update() method

## Employee Information (View)

Blade File: employee\_information.blade.php

Controller: EmployeeInformationsController.php

The screenshot shows the 'Employee Information' page of the 'Digits Trading Corporation Attendance System'. The left sidebar contains a navigation menu with options: Dashboard, Attendance, My Official Business, My Overtimes, My Undertimes, My Leaves, Payroll, User Accounts, and Employee Information (highlighted). Below the menu is a user profile for Patrick Lester Punzalan with a 'My Profile' button and a 'Logout' link. The main content area has a header 'Digits Trading Corporation Attendance System' and a sub-header 'Employee Informations'. It features a table with columns: ID, First Name, Last Name, Name, Email, Role, Created at, Updated at, and Actions. The table contains two entries. Below the table, it says 'Showing 1 to 2 of 2 entries' and has pagination controls for 'Previous', '1', and 'Next'.

ID	First Name	Last Name	Name	Email	Role	Created at	Updated at	Actions
15	Patrick Lester	Punzalan	Patrick Lester Punzalan	punzalan223@gmail.com	EMPLOYEE	2023-04-13 06:57:50	2023-05-08 23:59:56	<a href="#">Edit</a>
20	Gab	Quling	Gab Quling	gab@gmail.com	EMPLOYEE	2023-04-27 03:25:32	2023-05-09 00:05:53	<a href="#">Edit</a>

Edit Button: ProfileController show () method

## My Profile (View)

Blade File: my\_profile.blade.php

Controller: ProfileController.php

The screenshot shows the 'My Profile' page of the 'Digits Trading Corporation Attendance System'. The left sidebar is identical to the previous page, with 'Employee Information' highlighted. The main content area has a header 'Digits Trading Corporation Attendance System' and a sub-header 'My Profile'. Below the header, there are four stacked cards: 'Basic Information', 'Work Information', 'Government Information', and 'Education Background'. The 'Basic Information' card is currently active and highlighted in a darker teal color.

## Profile Image

SidetopContentController -> profile\_image() method

