

Cucumber Report

Sep 15, 2023, 10:28:42 AM

Start : Sep 15, 10:28:39.541 AM

End : Sep 15, 10:28:42.081 AM

Duration : 2.540 s

Features

Scenarios

Steps

PASSED - 1

FAILED - 0

SKIPPED - 0

PASSED - 1

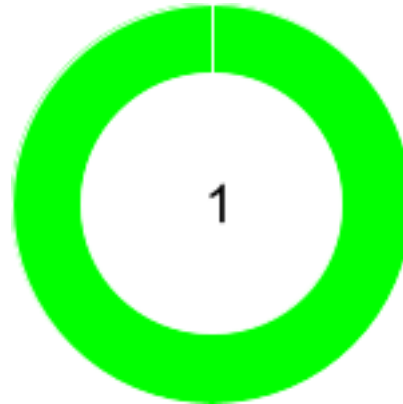
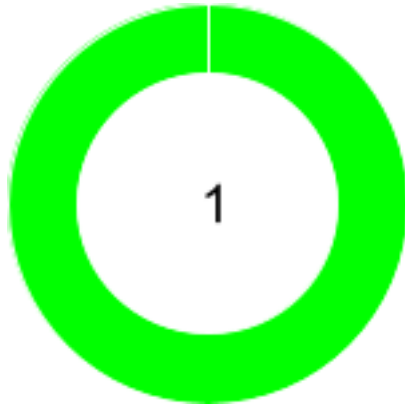
FAILED - 0

SKIPPED - 0

PASSED - 3

FAILED - 0

SKIPPED - 0

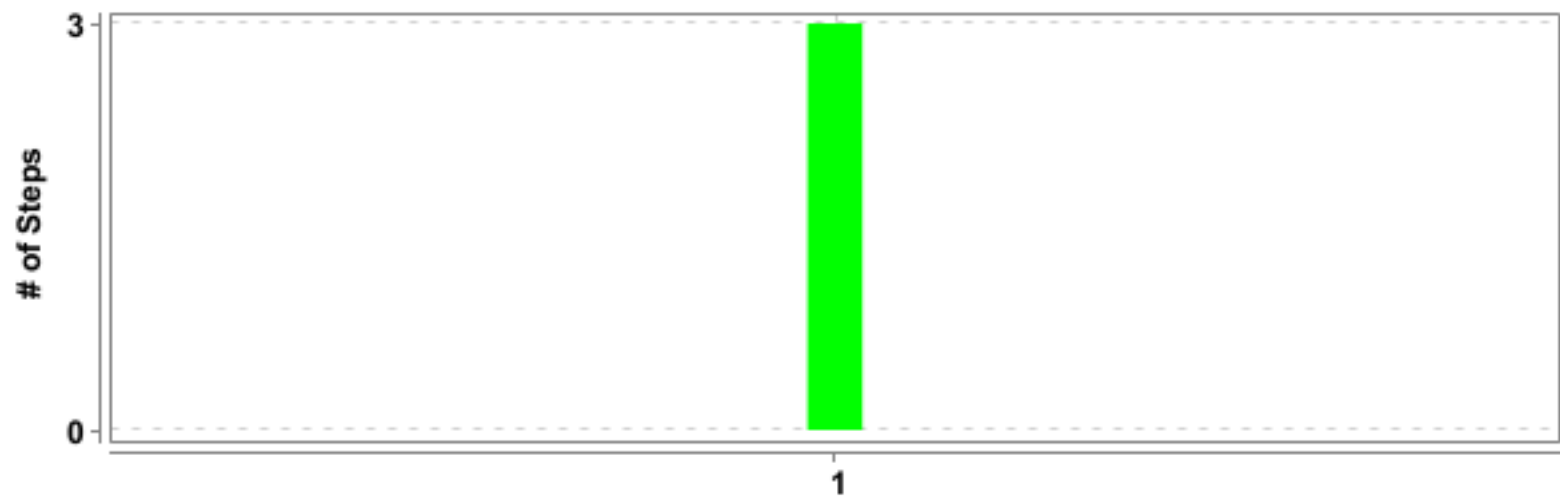


Feature		Scenario				Step			
Name	Duration	T	P	F	S	T	P	F	S
<u>Employees endpoint</u>	2.540 s	1	1	0	0	3	3	0	0

TAG	Scenario				Feature			
Name	T	P	F	S	T	P	F	S
@getByID	1	1	0	0	1	1	0	0





#	Feature Name	T	P	F	S	Duration
1	<u>Employees endpoint</u>	1	1	0	0	2.540 s

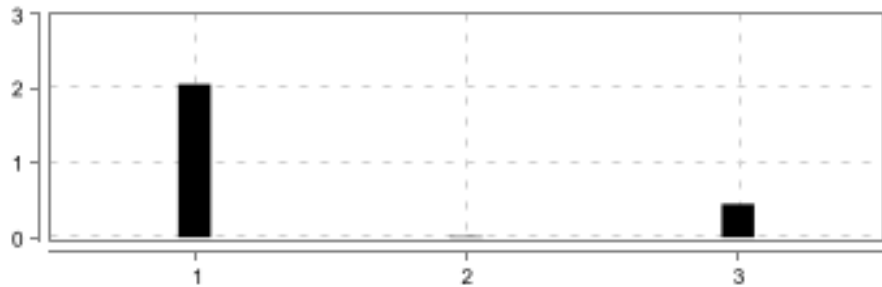



#	Feature Name	Scenario Name	T	P	F	S	Duration
1	<u>Employees endpoint</u>	<u>/employee/{id} should return the employee selected</u>	3	3	0	0	2.538 s

Employees endpoint

PASSED	DURATION - 2.540 s	Scenarios		Steps	
/ 10:28:39.541 AM // 10:28:42.081 AM /		Total - 1		Total - 3	
		Pass - 1		Pass - 3	
		Fail - 0		Fail - 0	
		Skip - 0		Skip - 0	

/employee/{id} should return the employee selected

<div>PASSED</div>	<div>DURATION - 2.538 s</div>	<div></div>	<div>Steps</div> <div>Total - 3</div> <div>Pass - 3</div> <div>Fail - 0</div> <div>Skip - 0</div>	<div></div>
<div>/ 10:28:39.543 AM // 10:28:42.081 AM /</div>				
<div>Employees endpoint</div>				
<div>@getByID</div>				

#	Step / Hook Details	Status	Duration
1	Given I GET a employee by ID "16"	PASSED	2.058 s
2	Then I verify status code 200 is returned	PASSED	0.015 s
3	And I verify that I obtain the employee 16	PASSED	0.451 s