

Blinkit

India's Last Minute App

FILTERS

Outlet Location Type

All

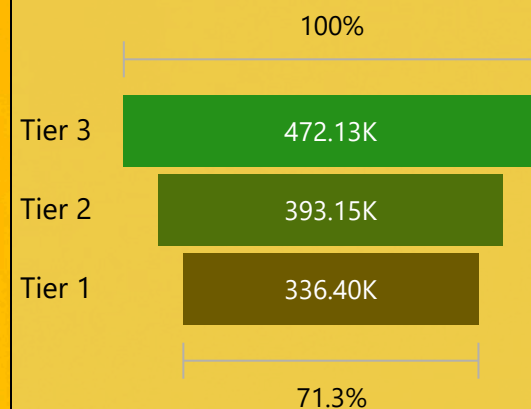
Outlet Size

All

Item Type

All

Sales by Outlet Location Type



1.20M

Total Sales

8523

No Of Orders

140.99

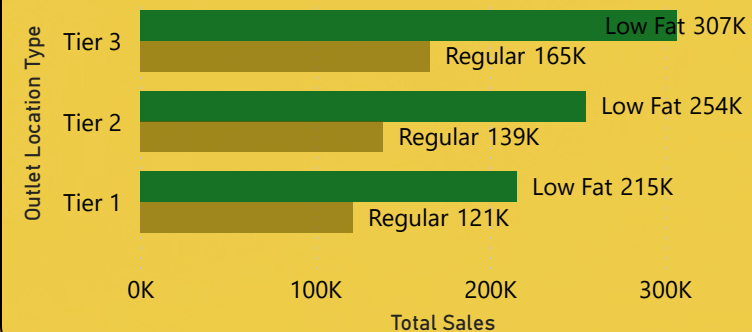
Average sale

3.92

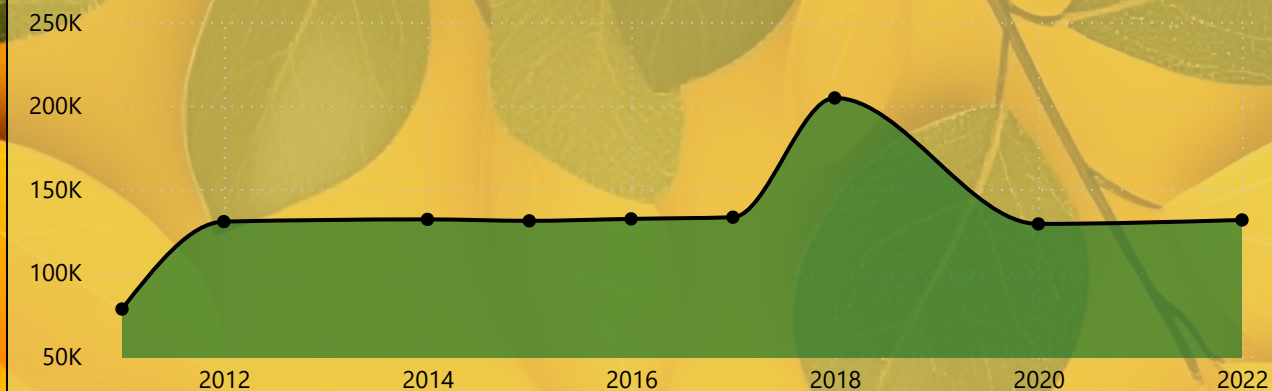
Average rating

| Outlet Type | Total Sales | Total Orders |
|-------------------|--------------|--------------|
| Supermarket Type1 | 787,549.89 | 5577 |
| Grocery Store | 151,939.15 | 1083 |
| Supermarket Type2 | 131,477.78 | 928 |
| Supermarket Type3 | 130,714.67 | 935 |
| Total | 1,201,681.49 | 8523 |

Total Sales by Outlet Location Type and Item Fat Content



Total Sales by Outlet Establishment Year



FILTER ->

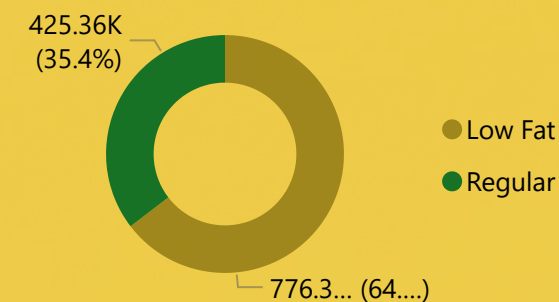
Total Sales

No Of Orders

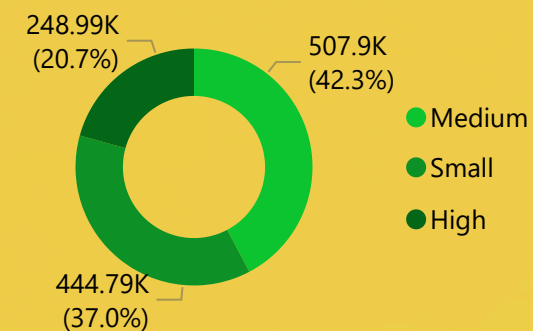
Average sale

Average rating

Total Sales by Item Fat Content



Total Sales by Outlet Size



Total Sales by Item Type

