

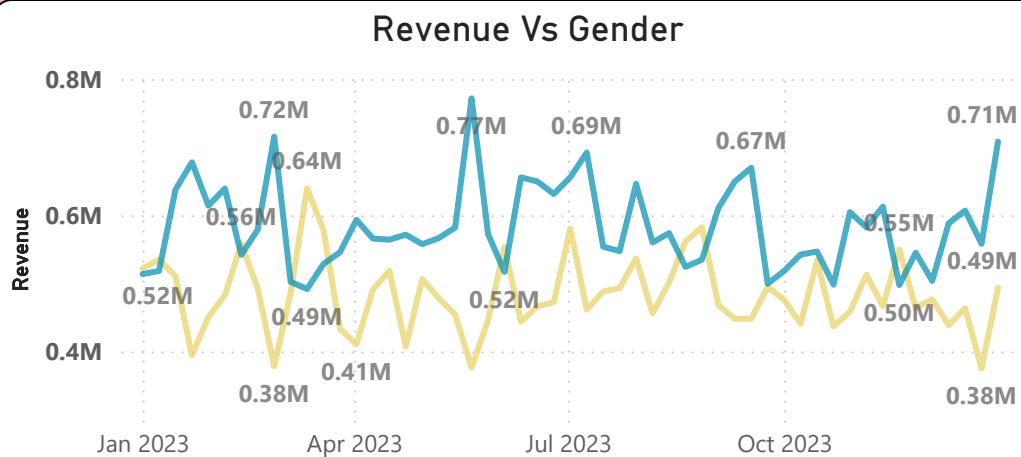
Credit Card Customer Report

Total Revenue
57M

Total Interest
8.0M

Total Income
588M

CSS
3.19



Q4

Q3

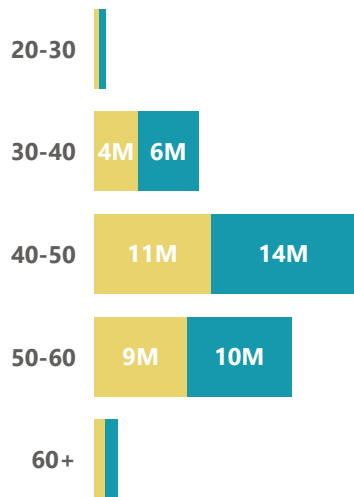
Q2

Q1

Week_Start_Date

All

Age Group



M

31M

F

26M

Swipe

Online

Chip

Gold

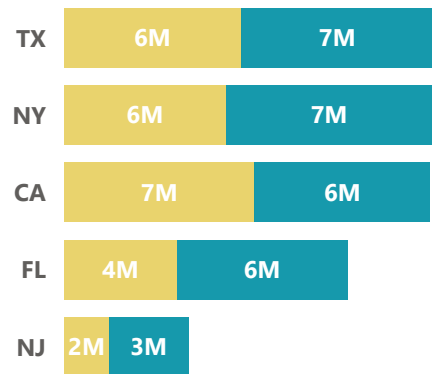
Silver

Blue

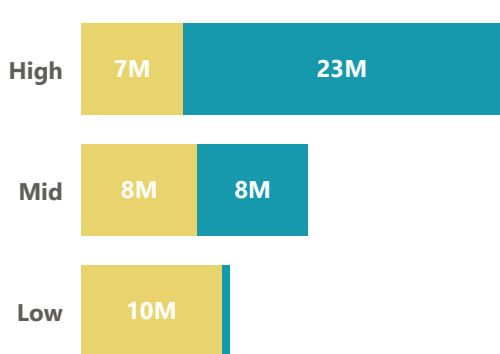
Platinum

Customer_Job	Revenue	Sum of total_trans_amt	Sum of income
Blue-collar	70,40,606	56,02,930	7,35,16,911
Businessman	1,76,97,472	1,45,38,883	19,03,50,431
Govt	83,35,534	67,01,573	9,08,34,727
Retirees	46,17,448	36,89,646	4,96,19,308
Selfemployeed	85,42,826	66,40,301	7,76,59,931
White-collar	1,02,83,124	83,59,688	10,56,18,475
Total	5,65,17,011	4,55,33,021	58,75,99,783

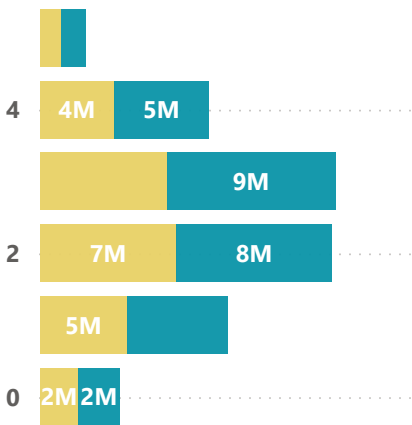
Top 5 States



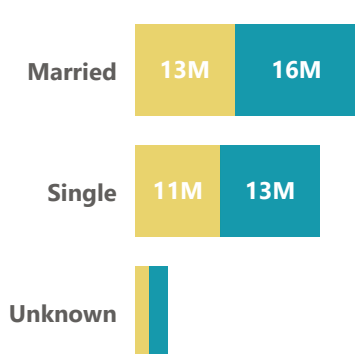
Salary Group



Dependent Count



Marital Status



Education Level

