

# Cucumber Report

Sep 13, 2023, 1:38:52 PM

Start : Sep 13, 1:38:47.643 PM

End : Sep 13, 1:38:51.180 PM

Duration : 3.537 s

Features

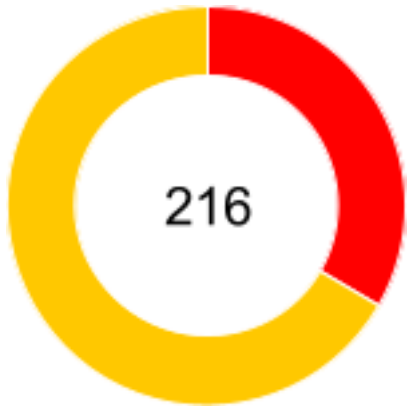
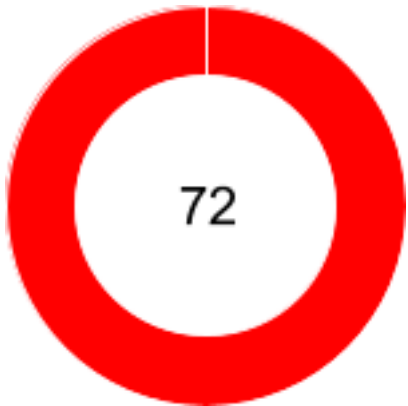
Scenarios

Steps

PASSED - 0  
FAILED - 4  
SKIPPED - 0

PASSED - 0  
FAILED - 72  
SKIPPED - 0

PASSED - 0  
FAILED - 72  
SKIPPED - 144



Feature		Scenario				Step			
Name	Duration	T	P	F	S	T	P	F	S
<u>Add New Class</u>	1.877 s	18	0	18	0	54	0	18	36
<u>Attendance details popup window verification</u>	0.630 s	22	0	22	0	66	0	22	44
<u>Class detail pop up window verification</u>	0.581 s	20	0	20	0	60	0	20	40
<u>Delete Attendance Validation</u>	0.310 s	12	0	12	0	36	0	12	24

#	Feature Name	Scenario Name
1	<u>Add New Class</u>	<u>Validate all batch id is reflecting in the dropdown</u>
2		<u>Validate admin able to add new class with valid data in mandatory fields</u>
3		<u>Validate admin able to add new class with invalid data in mandatory fields</u>
4		<u>Validate admin able to add new class with valid data in all fields</u>
5		<u>Validate admin able to add new class with invalid data in optional fields</u>
6		<u>Validate admin able to add new class missing Batch Id</u>
7		<u>Validate admin able to add new class missing No of Class</u>
8		<u>Validate admin able to add new class missing Class Date</u>
9		<u>Validate admin able to add new class missing staff id</u>
10		<u>Validate admin able to add new class passing past date</u>
11		<u>Validate date picker</u>
12		<u>validate date picker should be correct format</u>
13		<u>Validate right arrow in data picker to navigate to next month</u>

#	Feature Name	Scenario Name
14	<u>Add New Class</u>	<u>Validate left arrow in data picker to navigate to previous month</u>
15		<u>Validate current date is highlighted in the date picker</u>
16		<u>Validate selected date is highlighted in the date picker</u>
17		<u>Validate cancel button function in class details popup window</u>
18		<u>Validate cancel button function in class details popup window with values in field</u>
19	<u>Attendance details popup window verification</u>	<u>Verify all label text</u>
20		<u>Verify dropdown box is present</u>
21		<u>Verify close button in attendance details popup window</u>
22		<u>Verify the alignment of the close button</u>
23		<u>Verify the text on first dropdown select a program name</u>
24		<u>Verify the text on second dropdown select class name</u>
25		<u>Verify the text on third dropdown select students</u>

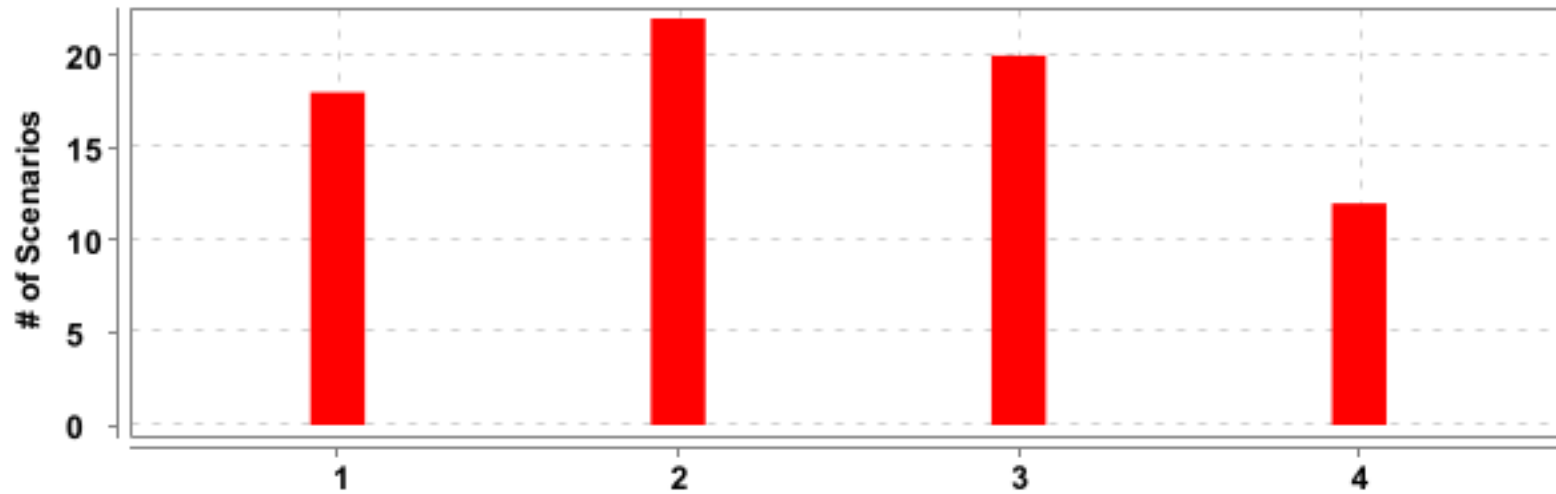
#	Feature Name	Scenario Name
26	<u>Attendance details popup window verification</u>	<u>Verify the text on fourth dropdown select attendance</u>
27		<u>Verify all the text inside the dropdown box is gray color</u>
28		<u>Verify save button is present</u>
29		<u>Verify cancel button is present</u>
30		<u>Verify order of the label in attendance details page</u>
31		<u>Validate all program name is reflecting in the dropdown</u>
32		<u>Validate all class name is reflecting in the dropdown</u>
33		<u>Validate attendance field dropdown all mandatory keywords</u>
34		<u>Verify spellings in the attendance field drop down</u>
35		<u>Validate date picker</u>
36		<u>validate date picker should be correct format</u>
37		<u>Validate right arrow in data picker to navigate to next month</u>
38		<u>Validate left arrow in data picker to navigate to previous month</u>

#	Feature Name	Scenario Name
39	<u>Attendance details popup window verification</u>	<u>Validate current date is highlighted in the date picker</u>
40		<u>Validate selected date is highlighted in the date picker</u>
41	<u>Class detail pop up window verification</u>	<u>Verify Edit class popup window</u>
42		<u>Validate Search box function with existing batch id</u>
43		<u>Validate Search box function with existing batch id</u>
44		<u>Validate Search box function with non-existing batch id</u>
45		<u>Validate Search box function by entering existing class no</u>
46		<u>Validate Search box function by entering non-existing class no</u>
47		<u>Validate Search box function by entering existing class topic</u>
48		<u>Validate Search box function by entering non-existing class topic</u>
49		<u>Validate Search box function by entering existing staff id</u>
50		<u>Validate Search box function by entering non-existing staff id</u>
51		<u>Validate Search box function by entering existing class date</u>

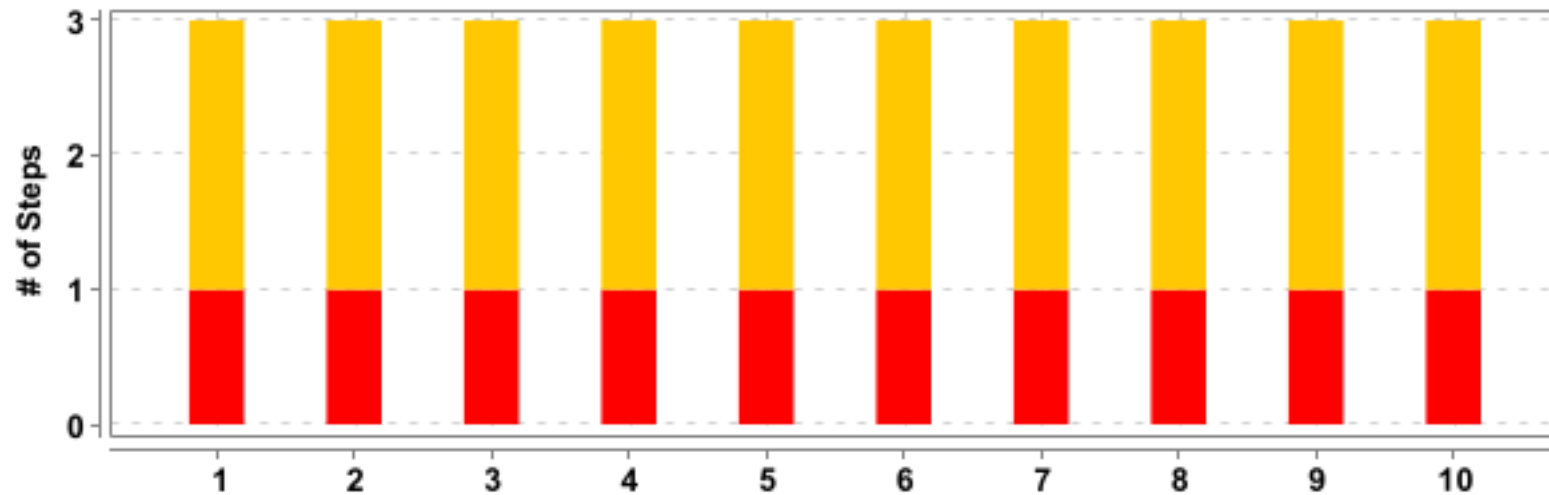
#	Feature Name	Scenario Name
52	<u>Class detail pop up window verification</u>	<u>Validate Search box function by entering invalid class date</u>
53		<u>Validate Search box function by entering invalid class date</u>
54		<u>Verify input fields in class details pop up window</u>
55		<u>Verify drop down list for Batch Id in class details popup window</u>
56		<u>Verify drop down list for Staff Id in class details popup window</u>
57		<u>Verify calendar icon in class date in class details popup window</u>
58		<u>Verify save button is present</u>
59		<u>Verify cancel button is present</u>
60		<u>Verify close button in class details popup window</u>
61	<u>Delete Attendance Validation</u>	<u>Verify Delete attendance alert</u>
62		<u>Verify accept enabled in alert</u>
63		<u>Verify reject enabled in alert</u>
64		<u>Validate accept in alert</u>

#	Feature Name	Scenario Name
65	<u>Delete Attendance Validation</u>	<u>Validate reject in alert</u>
66		<u>Verify delete multiple class button is enabled</u>
67		<u>verify tick mark is visible after clicking on check box for single data</u>
68		<u>verify admin able to click multiple check box</u>
69		<u>Verify accept alert in delete multiple attendance by selecting single checkbox</u>
70		<u>Verify reject alert in delete multiple attendance by selecting single checkbox</u>
71		<u>Verify accept alert in delete multiple attendance by selecting multiple checkbox</u>
72		<u>Verify reject alert in delete multiple attendance by selecting multiple checkbox</u>



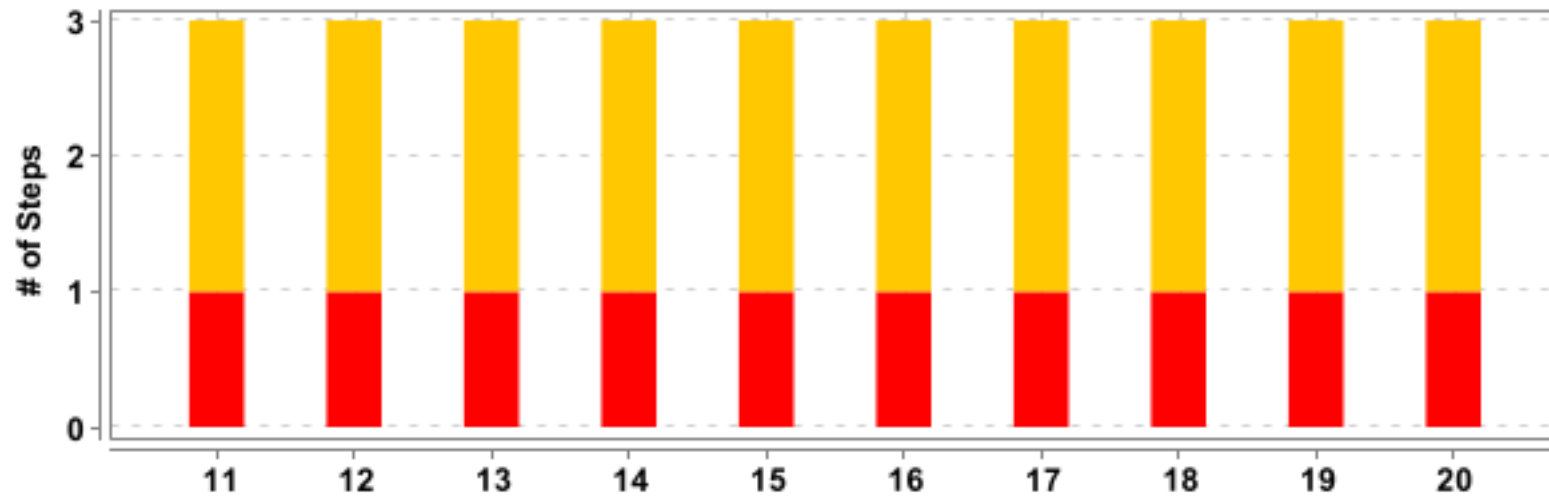


#	Feature Name	T	P	F	S	Duration
1	<u>Add New Class</u>	18	0	18	0	1.877 s
2	<u>Attendance details popup window verification</u>	22	0	22	0	0.630 s
3	<u>Class detail pop up window verification</u>	20	0	20	0	0.581 s
4	<u>Delete Attendance Validation</u>	12	0	12	0	0.310 s



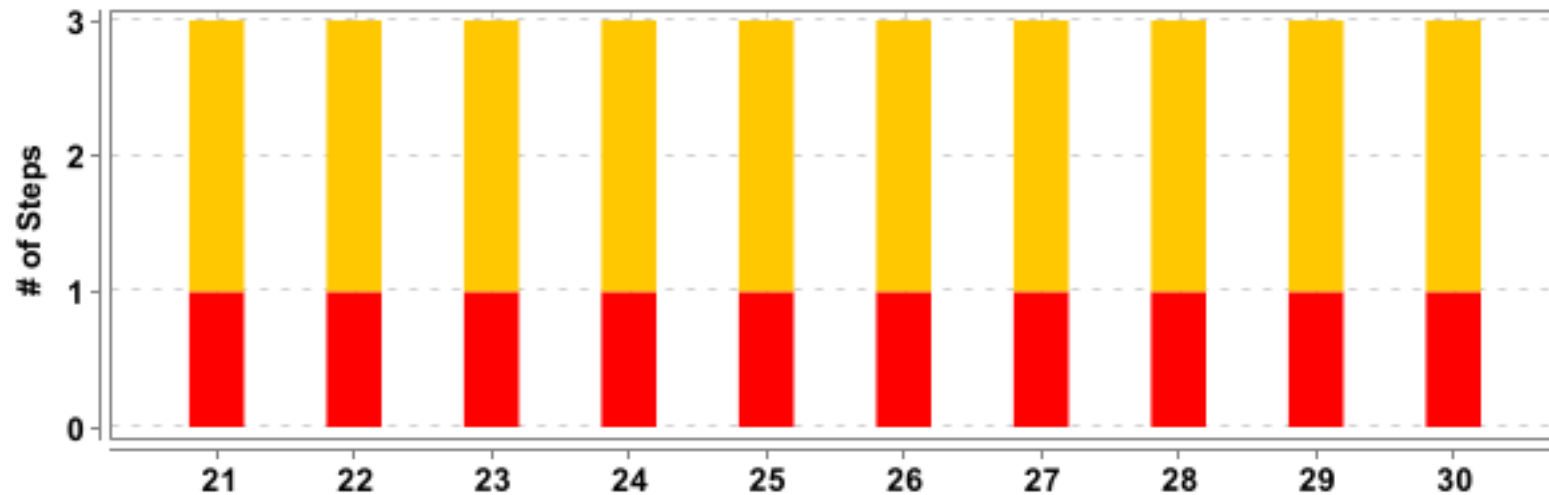
#	Feature Name	Scenario Name	T	P	F	S	Duration
1	<u>Add New Class</u>	<u>Validate all batch id is reflecting in the dropdown</u>	3	0	1	2	0.916 s
2		<u>Validate admin able to add new class with valid data in mandatory fields</u>	3	0	1	2	0.010 s
3		<u>Validate admin able to add new class with invalid data in mandatory fields</u>	3	0	1	2	0.014 s
4		<u>Validate admin able to add new class with valid data in all fields</u>	3	0	1	2	0.014 s
5		<u>Validate admin able to add new class with invalid data in optional fields</u>	3	0	1	2	0.013 s
6		<u>Validate admin able to add new class missing Batch Id</u>	3	0	1	2	0.012 s
7		<u>Validate admin able to add new class missing No of Class</u>	3	0	1	2	0.026 s
8		<u>Validate admin able to add new class missing Class Date</u>	3	0	1	2	0.022 s
9		<u>Validate admin able to add new class missing staff id</u>	3	0	1	2	0.011 s

#	Feature Name	Scenario Name	T	P	F	S	Duration
10		<u>Validate admin able to add new class passing past date</u>	3	0	1	2	0.010 s

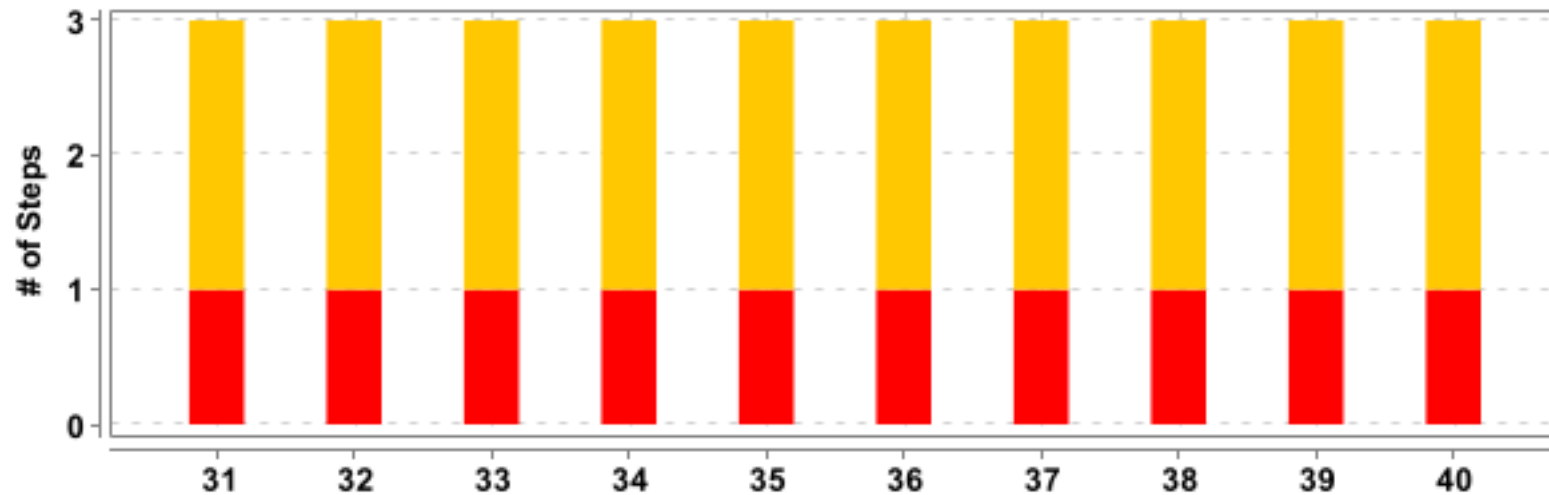


#	Feature Name	Scenario Name	T	P	F	S	Duration
11	<u>Add New Class</u>	<u>Validate date picker</u>	3	0	1	2	0.006 s
12		<u>validate date picker should be correct format</u>	3	0	1	2	0.006 s
13		<u>Validate right arrow in data picker to navigate to next month</u>	3	0	1	2	0.007 s
14		<u>Validate left arrow in data picker to navigate to previous month</u>	3	0	1	2	0.013 s
15		<u>Validate current date is highlighted in the date picker</u>	3	0	1	2	0.006 s
16		<u>Validate selected date is highlighted in the date picker</u>	3	0	1	2	0.008 s
17		<u>Validate cancel button function in class details popup window</u>	3	0	1	2	0.006 s
18		<u>Validate cancel button function in class details popup window with values in field</u>	3	0	1	2	0.007 s
19	<u>Attendance details popup window verification</u>	<u>Verify all label text</u>	3	0	1	2	0.010 s

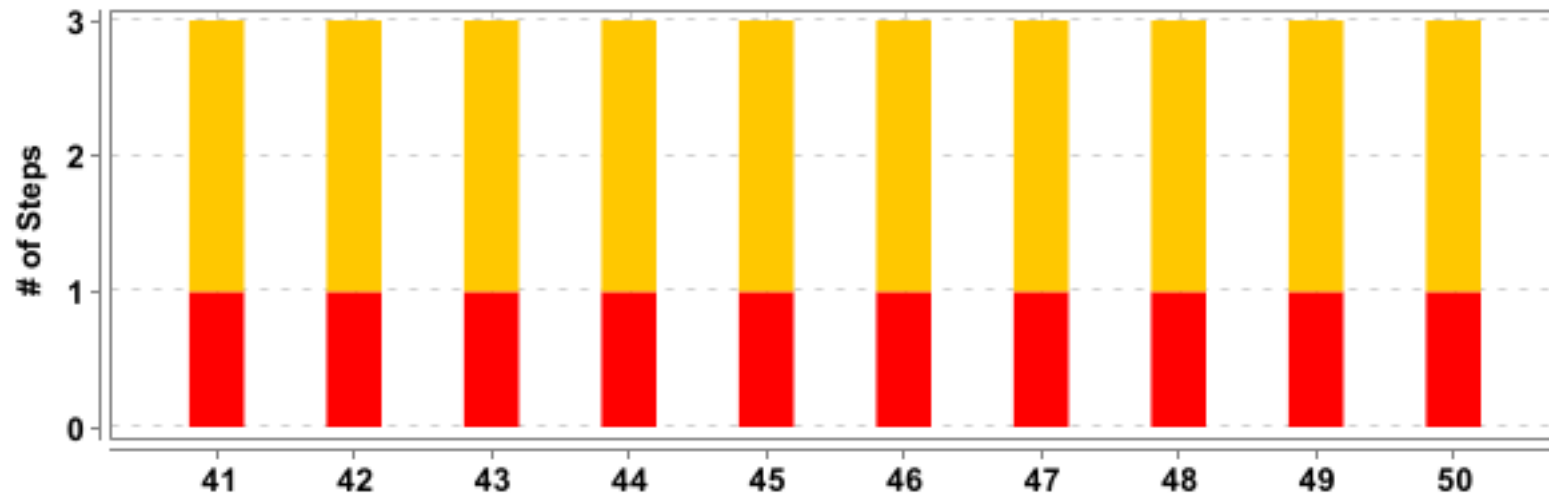
#	Feature Name	Scenario Name	T	P	F	S	Duration
20		<u>Verify dropdown box is present</u>	3	0	1	2	0.005 s



#	Feature Name	Scenario Name	T	P	F	S	Duration
21	<u>Attendance details popup window verification</u>	<u>Verify close button in attendance details popup window</u>	3	0	1	2	0.007 s
22		<u>Verify the alignment of the close button</u>	3	0	1	2	0.006 s
23		<u>Verify the text on first dropdown select a program name</u>	3	0	1	2	0.006 s
24		<u>Verify the text on second dropdown select class name</u>	3	0	1	2	0.004 s
25		<u>Verify the text on third dropdown select students</u>	3	0	1	2	0.008 s
26		<u>Verify the text on fourth dropdown select attendance</u>	3	0	1	2	0.008 s
27		<u>Verify all the text inside the dropdown box is gray color</u>	3	0	1	2	0.007 s
28		<u>Verify save button is present</u>	3	0	1	2	0.006 s
29		<u>Verify cancel button is present</u>	3	0	1	2	0.014 s
30		<u>Verify order of the label in attendance details page</u>	3	0	1	2	0.005 s

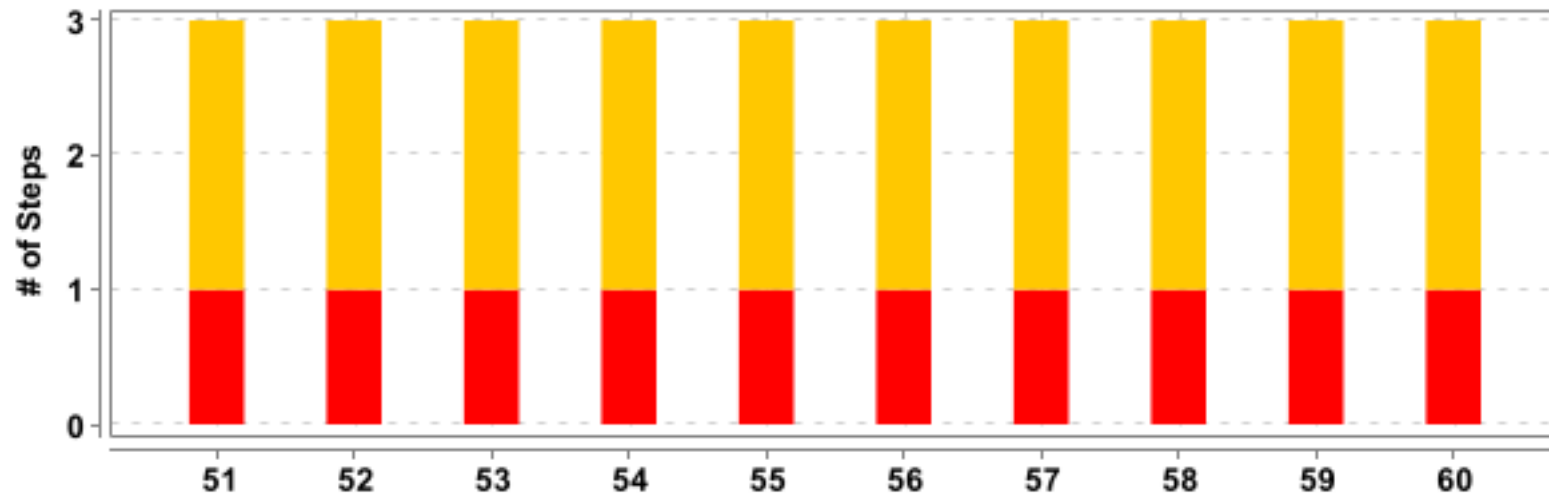


#	Feature Name	Scenario Name	T	P	F	S	Duration
31	<u>Attendance details popup window verification</u>	<u>Validate all program name is reflecting in the dropdown</u>	3	0	1	2	0.005 s
32		<u>Validate all class name is reflecting in the dropdown</u>	3	0	1	2	0.005 s
33		<u>Validate attendance field dropdown all mandatory keywords</u>	3	0	1	2	0.004 s
34		<u>Verify spellings in the attendance field drop down</u>	3	0	1	2	0.004 s
35		<u>Validate date picker</u>	3	0	1	2	0.005 s
36		<u>validate date picker should be correct format</u>	3	0	1	2	0.007 s
37		<u>Validate right arrow in data picker to navigate to next month</u>	3	0	1	2	0.007 s
38		<u>Validate left arrow in data picker to navigate to previous month</u>	3	0	1	2	0.004 s
39		<u>Validate current date is highlighted in the date picker</u>	3	0	1	2	0.004 s
40		<u>Validate selected date is highlighted in the date picker</u>	3	0	1	2	0.007 s



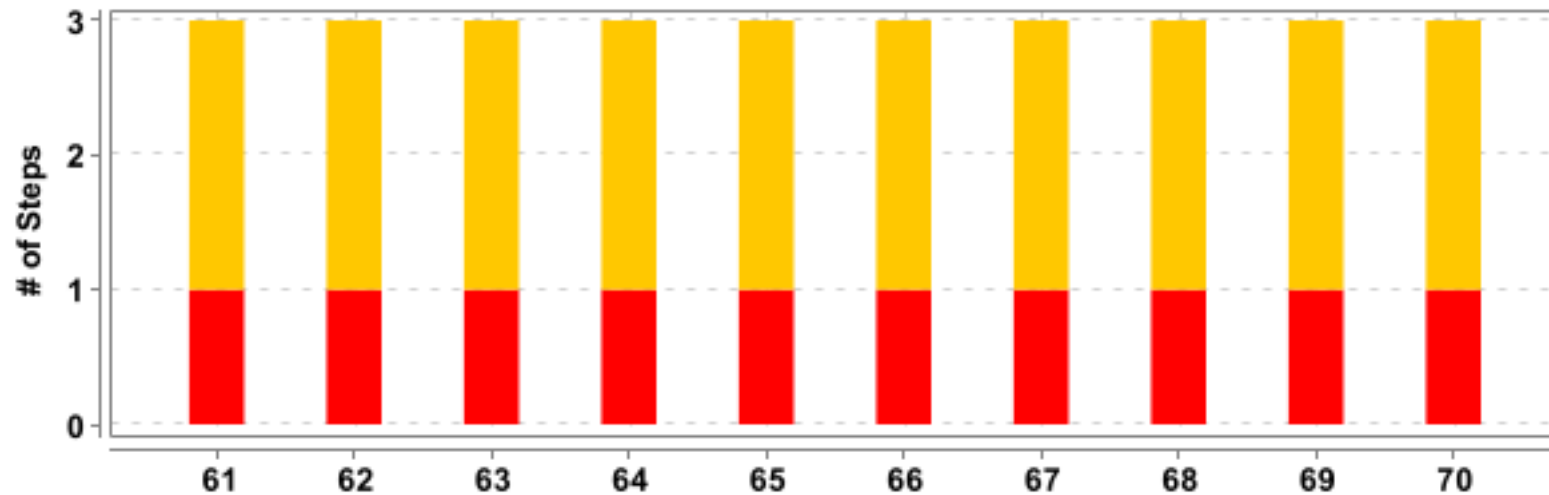
#	Feature Name	Scenario Name	T	P	F	S	Duration
41	<u>Class detail pop up window verification</u>	<u>Verify Edit class popup window</u>	3	0	1	2	0.004 s
42		<u>Validate Search box function with existing batch id</u>	3	0	1	2	0.006 s
43		<u>Validate Search box function with existing batch id</u>	3	0	1	2	0.017 s
44		<u>Validate Search box function with non-existing batch id</u>	3	0	1	2	0.005 s
45		<u>Validate Search box function by entering existing class no</u>	3	0	1	2	0.004 s
46		<u>Validate Search box function by entering non-existing class no</u>	3	0	1	2	0.009 s
47		<u>Validate Search box function by entering existing class topic</u>	3	0	1	2	0.004 s
48		<u>Validate Search box function by entering non-existing class topic</u>	3	0	1	2	0.004 s
49		<u>Validate Search box function by entering existing staff id</u>	3	0	1	2	0.006 s
50		<u>Validate Search box function by entering non-existing staff id</u>	3	0	1	2	0.004 s






#	Feature Name	Scenario Name	T	P	F	S	Duration
51	<u>Class detail pop up window verification</u>	<u>Validate Search box function by entering existing class date</u>	3	0	1	2	0.003 s
52		<u>Validate Search box function by entering invalid class date</u>	3	0	1	2	0.007 s
53		<u>Validate Search box function by entering invalid class date</u>	3	0	1	2	0.018 s
54		<u>Verify input fields in class details pop up window</u>	3	0	1	2	0.016 s
55		<u>Verify drop down list for Batch Id in class details popup window</u>	3	0	1	2	0.004 s
56		<u>Verify drop down list for Staff Id in class details popup window</u>	3	0	1	2	0.007 s
57		<u>Verify calendar icon in class date in class details popup window</u>	3	0	1	2	0.004 s
58		<u>Verify save button is present</u>	3	0	1	2	0.005 s
59		<u>Verify cancel button is present</u>	3	0	1	2	0.004 s

#	Feature Name	Scenario Name	T	P	F	S	Duration
60		<u>Verify close button in class details popup window</u>	3	0	1	2	0.005 s




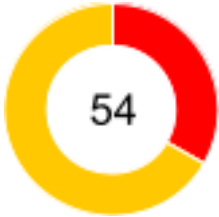
#	Feature Name	Scenario Name	T	P	F	S	Duration
61	<u>Delete Attendance Validation</u>	<u>Verify Delete attendance alert</u>	3	0	1	2	0.016 s
62		<u>Verify accept enabled in alert</u>	3	0	1	2	0.004 s
63		<u>Verify reject enabled in alert</u>	3	0	1	2	0.006 s
64		<u>Validate accept in alert</u>	3	0	1	2	0.014 s
65		<u>Validate reject in alert</u>	3	0	1	2	0.004 s
66		<u>Verify delete multiple class button is enabled</u>	3	0	1	2	0.004 s
67		<u>verify tick mark is visible after clicking on check box for single data</u>	3	0	1	2	0.005 s
68		<u>verify admin able to click multiple check box</u>	3	0	1	2	0.004 s
69		<u>Verify accept alert in delete multiple attendance by selecting single checkbox</u>	3	0	1	2	0.003 s

#	Feature Name	Scenario Name	T	P	F	S	Duration
70		<u>Verify reject alert in delete multiple attendance by selecting single checkbox</u>	3	0	1	2	0.004 s



#	Feature Name	Scenario Name	T	P	F	S	Duration
71	<u>Delete Attendance Validation</u>	<u>Verify accept alert in delete multiple attendance by selecting multiple checkbox</u>	3	0	1	2	0.005 s
72		<u>Verify reject alert in delete multiple attendance by selecting multiple checkbox</u>	3	0	1	2	0.002 s

## Add New Class

<b>FAILED</b>	DURATION - 1.877 s	Scenarios Total - 18 Pass - 0 Fail - 18 Skip - 0		Steps Total - 54 Pass - 0 Fail - 18 Skip - 36	
/ 1:38:47.643 PM // 1:38:49.520 PM /					

## Validate all batch id is reflecting in the dropdown

<div><div>FAILED</div><div>DURATION - 0.916 s</div></div>		<div><div><div></div><div>1</div><div>2</div><div>3</div></div><div><div></div><div>0.8</div><div>0.6</div><div>0.4</div><div>0.2</div><div>0</div></div></div>	<div><div>Steps</div><div>Total - 3</div><div>Pass - 0</div><div>Fail - 1</div><div>Skip - 2</div></div>	<div><div></div><div>3</div></div>
/ 1:38:47.649 PM // 1:38:48.565 PM /				
Add New Class				

#	Step / Hook Details	Status	Duration
1	Given Admin is in class detail popup window in class java.lang.NullPointerException: Cannot invoke "org.openqa.selenium.WebDriver.get(String)" because "this.driver" is null at pages.ClassPage.homepage(ClassPage.java:98) at stepDefinition.AddNewClass_SD.admin_is_in_class_detail_popup_window_in_class(AddNewClass_SD.java:27) at ?.Admin is in class detail popup window in class(file:///C:/Users/amitf/eclipse-workspace/LMSHackathon_Phase2/src/test/resources/Features/AddNewClass.feature:3) * Not displayable characters are replaced by '?'.	FAILED	0.895 s
2	When Admin clicks Batch ID dropdown in class	SKIPPED	0.001 s
3	Then Batch ids in the drop down should match with Batch id manage batch page table in class	SKIPPED	0.001 s

## Validate admin able to add new class with valid data in mandatory fields

<b>FAILED</b>	DURATION - 0.010 s		<b>Steps</b> Total - 3 Pass - 0 Fail - 1 Skip - 2	
/ 1:38:48.782 PM // 1:38:48.792 PM /				
Add New Class				

#	Step / Hook Details	Status	Duration
1	Given Admin is in class detail popup window in class java.lang.NullPointerException: Cannot invoke "org.openqa.selenium.WebDriver.get(String)" because "this.driver" is null at pages.ClassPage.homepage(ClassPage.java:98) at stepDefinition.AddNewClass_SD.admin_is_in_class_detail_popup_window_in_class(AddNewClass_SD.java:27) at ?.Admin is in class detail popup window in class(file:///C:/Users/amittf/eclipse-workspace/LMSHackathon_Phase2/src/test/resources/Features/AddNewClass.feature:3) * Not displayable characters are replaced by '?'.	FAILED	0.006 s
2	When Admin enters all mandatory "<field>" values with valid "<data>" and clicks save button ( Batch ID , No of Classes, Class Date, Staff Id) in class	SKIPPED	0.001 s
3	Then Admin should see new class details is added in the data table in class	SKIPPED	0.001 s

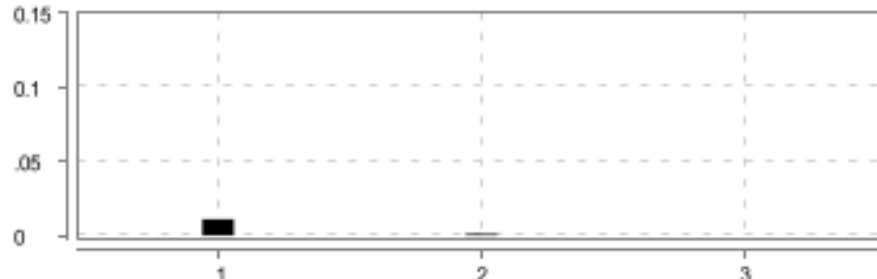

### Validate admin able to add new class with invalid data in mandatory fields

<b>FAILED</b>	DURATION - 0.014 s		<b>Steps</b> Total - 3 Pass - 0 Fail - 1 Skip - 2	
/ 1:38:48.833 PM // 1:38:48.847 PM /				
Add New Class				

#	Step / Hook Details	Status	Duration
1	Given Admin is in class detail popup window in class java.lang.NullPointerException: Cannot invoke "org.openqa.selenium.WebDriver.get(String)" because "this.driver" is null at pages.ClassPage.homepage(ClassPage.java:98) at stepDefinition.AddNewClass_SD.admin_is_in_class_detail_popup_window_in_class(AddNewClass_SD.java:27) at ?.Admin is in class detail popup window in class(file:///C:/Users/amittf/eclipse-workspace/LMSHackathon_Phase2/src/test/resources/	FAILED	0.011 s

#	Step / Hook Details	Status	Duration
	Features/AddNewClass.feature:3) * Not displayable characters are replaced by '?'. When Admin enters all mandatory "<field>" values with "<invaliddata>" and clicks save button ( Batch ID , No of Classes, Class Date, Staff Id, ) in class		
2	When Admin enters all mandatory "<field>" values with "<invaliddata>" and clicks save button ( Batch ID , No of Classes, Class Date, Staff Id, ) in class	SKIPPED	0.001 s
3	Then Error message should appear in alert in class	SKIPPED	0.000 s

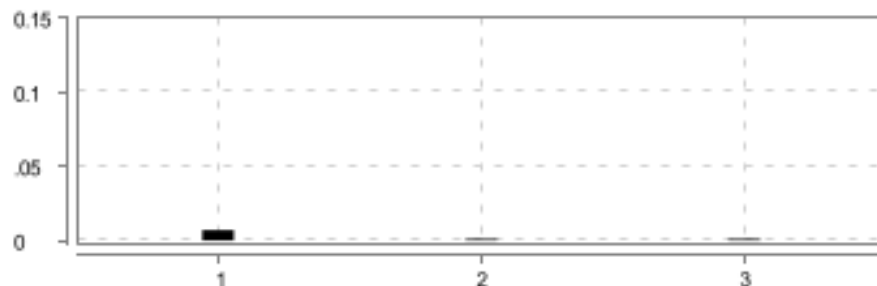

### Validate admin able to add new class with valid data in all fields

FAILED	DURATION - 0.014 s		Steps Total - 3 Pass - 0 Fail - 1 Skip - 2	
/ 1:38:48.882 PM // 1:38:48.896 PM /				
Add New Class				

#	Step / Hook Details	Status	Duration
1	Given Admin is in class detail popup window in class  java.lang.NullPointerException: Cannot invoke "org.openqa.selenium.WebDriver.get(String)" because "this.driver" is null at pages.ClassPage.homepage(ClassPage.java:98) at stepDefinition.AddNewClass_SD.admin_is_in_class_detail_popup_window_in_class(AddNewClass_SD.java:27) at ?.Admin is in class detail popup window in class(file:///C:/Users/amitf/eclipse-workspace/LMSHackathon_Phase2/src/test/resources/Features/AddNewClass.feature:3) * Not displayable characters are replaced by '?'. When Admin enters values in all fields with valid data and clicks save button (Batch ID , No of Classes, Class Date, Class Topic, Staff Id, Class description, Comments, Notes, Recordings) in class	FAILED	0.011 s
2	When Admin enters values in all fields with valid data and clicks save button (Batch ID , No of Classes, Class Date, Class Topic, Staff Id, Class description, Comments, Notes, Recordings) in class	SKIPPED	0.001 s
3	Then Admin should see new class details is added in the data table in class	SKIPPED	0.000 s

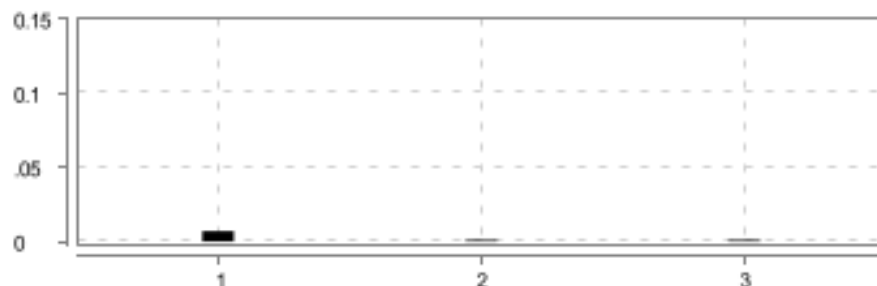

### Validate admin able to add new class with invalid data in optional fields



<div>FAILED</div> <div>DURATION - 0.013 s</div>		<div></div>	<div>Steps</div> <div>Total - 3</div> <div>Pass - 0</div> <div>Fail - 1</div> <div>Skip - 2</div>	<div></div>
<div>/ 1:38:48.936 PM // 1:38:48.949 PM /</div>				
<div>Add New Class</div>				

#	Step / Hook Details	Status	Duration
1	Given Admin is in class detail popup window in class  java.lang.NullPointerException: Cannot invoke "org.openqa.selenium.WebDriver.get(String)" because "this.driver" is null at pages.ClassPage.homepage(ClassPage.java:98) at stepDefinition.AddNewClass_SD.admin_is_in_class_detail_popup_window_in_class(AddNewClass_SD.java:27) at ?.Admin is in class detail popup window in class(file:///C:/Users/amittf/eclipse-workspace/LMSHackathon_Phase2/src/test/resources/Features/AddNewClass.feature:3) * Not displayable characters are replaced by '?'.	FAILED	0.007 s
2	When Admin enters with invalid data in optional fields and clicks save button ( Batch ID , No of Classes, Class Date, Staff Id) in class	SKIPPED	0.001 s
3	Then Error message should appear in alert in class	SKIPPED	0.001 s

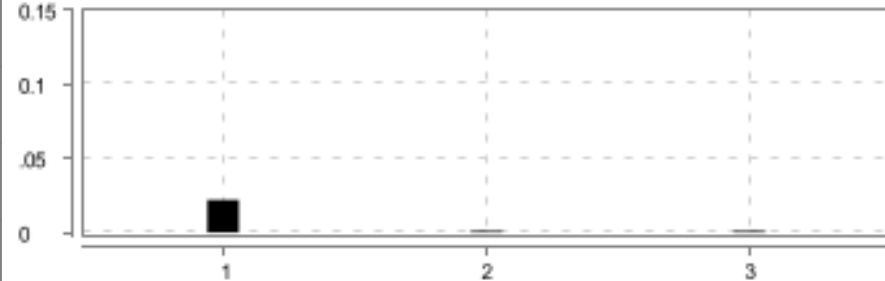

### Validate admin able to add new class missing Batch Id

<div>FAILED</div>	<div>DURATION - 0.012 s</div>	<div></div>	<div>Steps</div> <div>Total - 3</div> <div>Pass - 0</div> <div>Fail - 1</div> <div>Skip - 2</div>	<div></div>
<div>/ 1:38:48.984 PM // 1:38:48.996 PM /</div>				
<div>Add New Class</div>				

#	Step / Hook Details	Status	Duration
1	Given Admin is in class detail popup window in class  java.lang.NullPointerException: Cannot invoke "org.openqa.selenium.WebDriver.get(String)" because "this.driver" is null at pages.ClassPage.homepage(ClassPage.java:98) at stepDefinition.AddNewClass_SD.admin_is_in_class_detail_popup_window_in_class(AddNewClass_SD.java:27) at ?.Admin is in class detail popup window in class(file:///C:/Users/amittf/eclipse-workspace/LMSHackathon_Phase2/src/test/resources/	FAILED	0.007 s

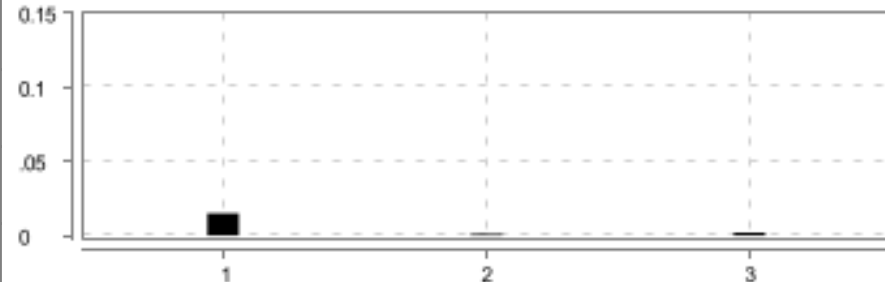

#	Step / Hook Details	Status	Duration
	Features/AddNewClass.feature:3) * Not displayable characters are replaced by '?'. / 1:38:49.040 PM // 1:38:49.066 PM / Add New Class		
2	When Admin enters data missing value in Batch ID and clicks save button (No of Classes, Class Date, Staff Id) in class	SKIPPED	0.001 s
3	Then Batch Id is missing in class	SKIPPED	0.001 s

### Validate admin able to add new class missing No of Class

FAILED	DURATION - 0.026 s		<div>Steps</div> <div>Total - 3</div> <div>Pass - 0</div> <div>Fail - 1</div> <div>Skip - 2</div>	
/ 1:38:49.040 PM // 1:38:49.066 PM /				
Add New Class				

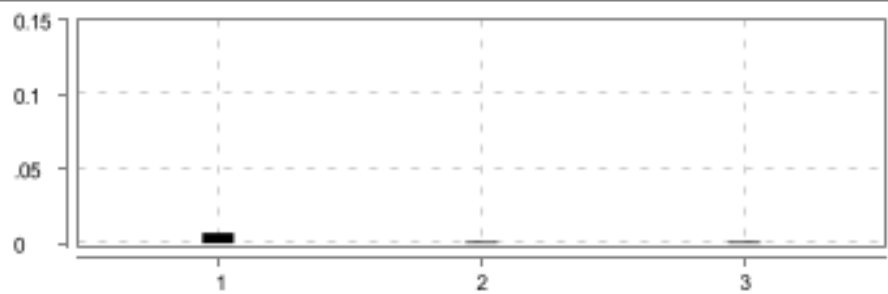

#	Step / Hook Details	Status	Duration
1	Given Admin is in class detail popup window in class java.lang.NullPointerException: Cannot invoke "org.openqa.selenium.WebDriver.get(String)" because "this.driver" is null at pages.ClassPage.homepage(ClassPage.java:98) at stepDefinition.AddNewClass_SD.admin_is_in_class_detail_popup_window_in_class(AddNewClass_SD.java:27) at ?.Admin is in class detail popup window in class(file:///C:/Users/amitf/eclipse-workspace/LMSHackathon_Phase2/src/test/resources/Features/AddNewClass.feature:3) * Not displayable characters are replaced by '?'. / 1:38:49.120 PM // 1:38:49.142 PM / Add New Class	FAILED	0.022 s
2	When Admin enters data missing value in No of class and clicks save button (Batch ID , Class Date, Staff Id, ) in class	SKIPPED	0.001 s
3	Then No of classes is missing in class	SKIPPED	0.001 s

### Validate admin able to add new class missing Class Date

FAILED		DURATION - 0.022 s			Steps Total - 3 Pass - 0 Fail - 1 Skip - 2		
/ 1:38:49.120 PM // 1:38:49.142 PM /							
Add New Class							

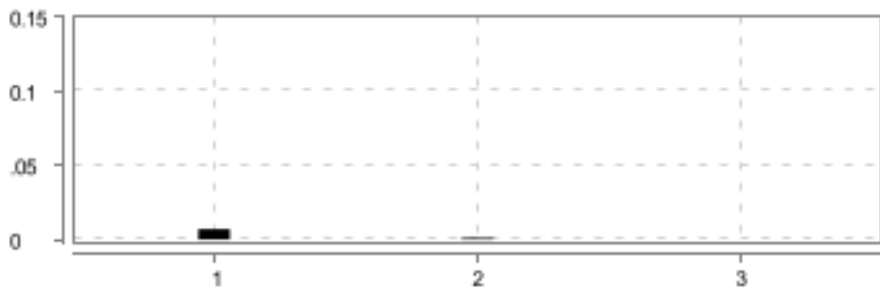

#	Step / Hook Details	Status	Duration
1	Given Admin is in class detail popup window in class  java.lang.NullPointerException: Cannot invoke "org.openqa.selenium.WebDriver.get(String)" because "this.driver" is null at pages.ClassPage.homepage(ClassPage.java:98) at stepDefinition.AddNewClass_SD.admin_is_in_class_detail_popup_window_in_class(AddNewClass_SD.java:27) at ?.Admin is in class detail popup window in class(file:///C:/Users/amitf/eclipse-workspace/LMSHackathon_Phase2/src/test/resources/Features/AddNewClass.feature:3) * Not displayable characters are replaced by '?'. 	FAILED	0.015 s
2	When Admin enters data missing value in class date and clicks save button (Batch ID , No of Classes, Staff Id, ) in class	SKIPPED	0.001 s
3	Then class date is missing in class	SKIPPED	0.002 s

### Validate admin able to add new class missing staff id

FAILED	DURATION - 0.011 s		Steps Total - 3 Pass - 0 Fail - 1 Skip - 2	
/ 1:38:49.173 PM // 1:38:49.184 PM /				
Add New Class				

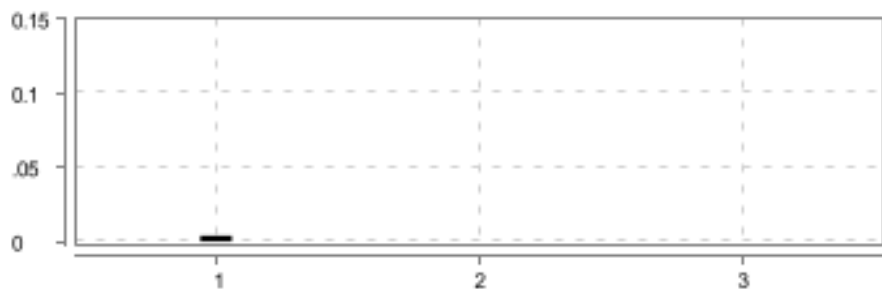

#	Step / Hook Details	Status	Duration
1	Given Admin is in class detail popup window in class  java.lang.NullPointerException: Cannot invoke "org.openqa.selenium.WebDriver.get(String)" because "this.driver" is null at pages.ClassPage.homepage(ClassPage.java:98) at stepDefinition.AddNewClass_SD.admin_is_in_class_detail_popup_window_in_class(AddNewClass_SD.java:27) at ?.Admin is in class detail popup window in class(file:///C:/Users/amitf/eclipse-workspace/LMSHackathon_Phase2/src/test/resources/Features/AddNewClass.feature:3) * Not displayable characters are replaced by '?'. 	FAILED	0.007 s
2	When Admin enters data missing value in staff id and clicks save button (Batch ID , No of Classes, Class Date ) in class	SKIPPED	0.001 s
3	Then staff id is missing in class	SKIPPED	0.001 s

### Validate admin able to add new class passing past date

<div>FAILED</div> <div>DURATION - 0.010 s</div>		<div></div>	<div>Steps</div> <div>Total - 3</div> <div>Pass - 0</div> <div>Fail - 1</div> <div>Skip - 2</div>	<div></div>
/ 1:38:49.213 PM // 1:38:49.223 PM /				
Add New Class				

#	Step / Hook Details	Status	Duration
1	Given Admin is in class detail popup window in class  java.lang.NullPointerException: Cannot invoke "org.openqa.selenium.WebDriver.get(String)" because "this.driver" is null at pages.ClassPage.homepage(ClassPage.java:98) at stepDefinition.AddNewClass_SD.admin_is_in_class_detail_popup_window_in_class(AddNewClass_SD.java:27) at ?.Admin is in class detail popup window in class(file:///C:/Users/amittf/eclipse-workspace/LMSHackathon_Phase2/src/test/resources/Features/AddNewClass.feature:3) * Not displayable characters are replaced by '?'.	FAILED	0.007 s
2	When Admin enters passed date in the class date field and clicks save button ( Batch ID , No of Classes, Class Date, Staff Id) in class	SKIPPED	0.001 s
3	Then class cannot be created for the passed date in class	SKIPPED	0.000 s

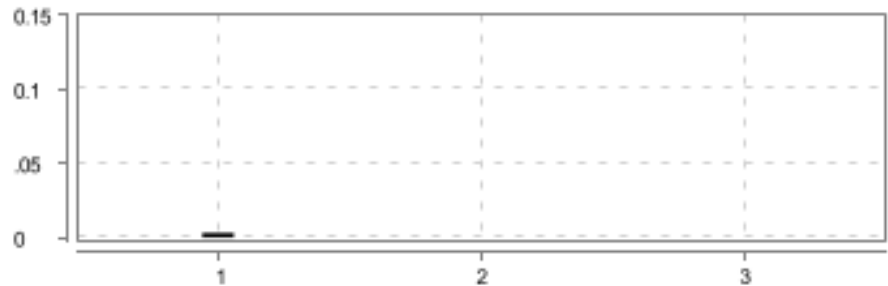
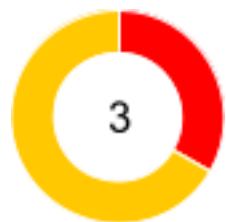
### Validate date picker

<div>FAILED</div> <div>DURATION - 0.006 s</div>			<div>Steps</div> <div>Total - 3</div> <div>Pass - 0</div> <div>Fail - 1</div> <div>Skip - 2</div>	
/ 1:38:49.249 PM // 1:38:49.255 PM /				
Add New Class				

#	Step / Hook Details	Status	Duration
1	Given Admin is in class detail popup window in class  java.lang.NullPointerException: Cannot invoke "org.openqa.selenium.WebDriver.get(String)" because "this.driver" is null at pages.ClassPage.homepage(ClassPage.java:98) at stepDefinition.AddNewClass_SD.admin_is_in_class_detail_popup_window_in_class(AddNewClass_SD.java:27) at ?.Admin is in class detail popup window in class(file:///C:/Users/amittf/eclipse-workspace/LMSHackathon_Phase2/src/test/resources/	FAILED	0.004 s

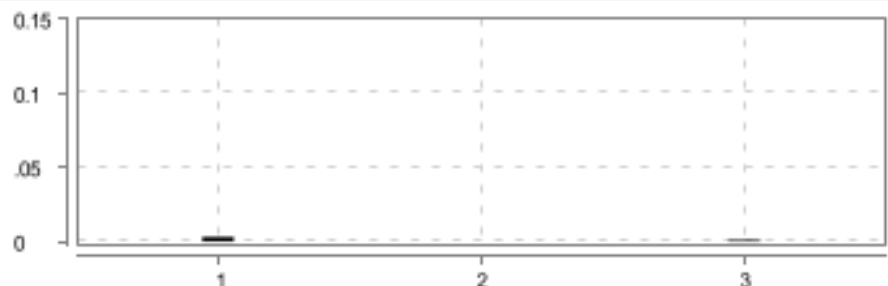
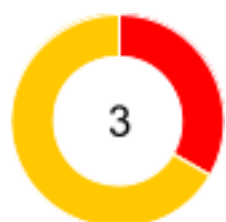
#	Step / Hook Details	Status	Duration
	Features/AddNewClass.feature:3) * Not displayable characters are replaced by '?'. When Admin clicks date from date picker in class		
2	When Admin clicks date from date picker in class	SKIPPED	0.000 s
3	Then selected date should be their in class date text box in class	SKIPPED	0.000 s

### validate date picker should be correct format

<div>FAILED</div> <div>DURATION - 0.006 s</div>		<div></div>	<div>Steps</div> <div>Total - 3</div> <div>Pass - 0</div> <div>Fail - 1</div> <div>Skip - 2</div>	<div></div>
<div>/ 1:38:49.280 PM // 1:38:49.286 PM /</div>				
<div>Add New Class</div>				

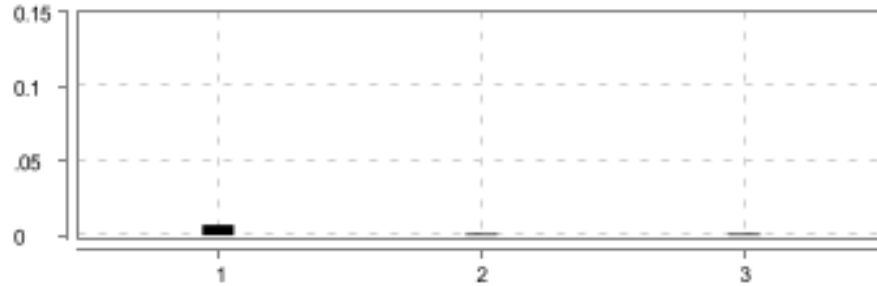

#	Step / Hook Details	Status	Duration
1	Given Admin is in class detail popup window in class  java.lang.NullPointerException: Cannot invoke "org.openqa.selenium.WebDriver.get(String)" because "this.driver" is null at pages.ClassPage.homepage(ClassPage.java:98) at stepDefinition.AddNewClass_SD.admin_is_in_class_detail_popup_window_in_class(AddNewClass_SD.java:27) at ?.Admin is in class detail popup window in class(file:///C:/Users/amitf/eclipse-workspace/LMSHackathon_Phase2/src/test/resources/Features/AddNewClass.feature:3) * Not displayable characters are replaced by '?'. When Admin clicks date from date picker in class	FAILED	0.003 s
2	When Admin clicks date from date picker in class	SKIPPED	0.000 s
3	Then selected date should be in mm/dd/yyyy format in class	SKIPPED	0.000 s

### Validate right arrow in data picker to navigate to next month

FAILED	DURATION - 0.007 s		<b>Steps</b> Total - 3 Pass - 0 Fail - 1 Skip - 2	
/ 1:38:49.308 PM // 1:38:49.315 PM /				
Add New Class				

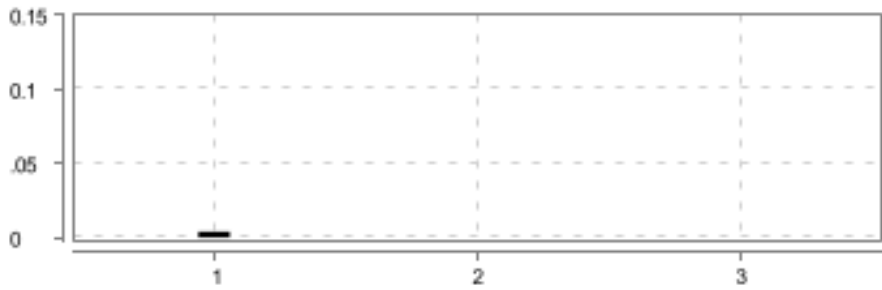

#	Step / Hook Details	Status	Duration
1	Given Admin is in class detail popup window in class  java.lang.NullPointerException: Cannot invoke "org.openqa.selenium.WebDriver.get(String)" because "this.driver" is null at pages.ClassPage.homepage(ClassPage.java:98) at stepDefinition.AddNewClass_SD.admin_is_in_class_detail_popup_window_in_class(AddNewClass_SD.java:27) at ?.Admin is in class detail popup window in class(file:///C:/Users/amitf/eclipse-workspace/LMSHackathon_Phase2/src/test/resources/Features/AddNewClass.feature:3) * Not displayable characters are replaced by '?'. 	FAILED	0.003 s
2	When Admin clicks right arrow in the date picker near month in class	SKIPPED	0.000 s
3	Then Next month calender should visible in class	SKIPPED	0.001 s

### Validate left arrow in data picker to navigate to previous month

FAILED	DURATION - 0.013 s		Steps Total - 3 Pass - 0 Fail - 1 Skip - 2	
/ 1:38:49.347 PM // 1:38:49.360 PM /				
Add New Class				

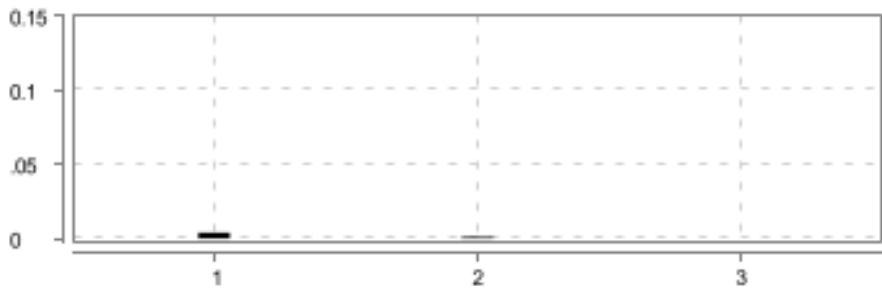

#	Step / Hook Details	Status	Duration
1	Given Admin is in class detail popup window in class  java.lang.NullPointerException: Cannot invoke "org.openqa.selenium.WebDriver.get(String)" because "this.driver" is null at pages.ClassPage.homepage(ClassPage.java:98) at stepDefinition.AddNewClass_SD.admin_is_in_class_detail_popup_window_in_class(AddNewClass_SD.java:27) at ?.Admin is in class detail popup window in class(file:///C:/Users/amitf/eclipse-workspace/LMSHackathon_Phase2/src/test/resources/Features/AddNewClass.feature:3) * Not displayable characters are replaced by '?'. 	FAILED	0.007 s
2	When Admin clicks left arrow in the date picker near month in class	SKIPPED	0.001 s
3	Then previous month calender should visible in class	SKIPPED	0.001 s

### Validate current date is highlighted in the date picker

<b>FAILED</b>	DURATION - 0.006 s		<b>Steps</b> Total - 3 Pass - 0 Fail - 1 Skip - 2	
/ 1:38:49.393 PM // 1:38:49.399 PM /				
Add New Class				

#	Step / Hook Details	Status	Duration
1	Given Admin is in class detail popup window in class <pre>java.lang.NullPointerException: Cannot invoke "org.openqa.selenium.WebDriver.get(String)" because "this.driver" is null     at pages.ClassPage.homepage(ClassPage.java:98)     at stepDefinition.AddNewClass_SD.admin_is_in_class_detail_popup_window_in_class(AddNewClass_SD.java:27)     at ?.Admin is in class detail popup window in class(file:///C:/Users/amitf/eclipse-workspace/LMSHackathon_Phase2/src/test/resources/Features/AddNewClass.feature:3)     * Not displayable characters are replaced by '?'. </pre>	FAILED	0.004 s
2	When Admin clicks date picker button in class	SKIPPED	0.000 s
3	Then Admin should see current date is highlighted in the date picker in class	SKIPPED	0.000 s

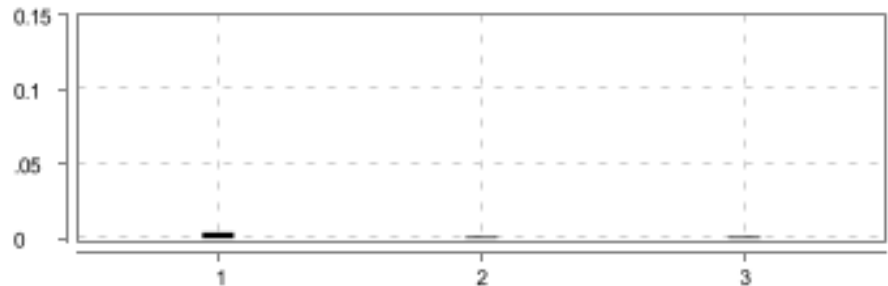

### Validate selected date is highlighted in the date picker

<b>FAILED</b>	DURATION - 0.008 s		<b>Steps</b> Total - 3 Pass - 0 Fail - 1 Skip - 2	
/ 1:38:49.430 PM // 1:38:49.438 PM /				
Add New Class				

#	Step / Hook Details	Status	Duration
1	Given Admin is in class detail popup window in class <pre>java.lang.NullPointerException: Cannot invoke "org.openqa.selenium.WebDriver.get(String)" because "this.driver" is null     at pages.ClassPage.homepage(ClassPage.java:98)     at stepDefinition.AddNewClass_SD.admin_is_in_class_detail_popup_window_in_class(AddNewClass_SD.java:27)     at ?.Admin is in class detail popup window in class(file:///C:/Users/amitf/eclipse-workspace/LMSHackathon_Phase2/src/test/resources/Features/AddNewClass.feature:3) </pre>	FAILED	0.004 s

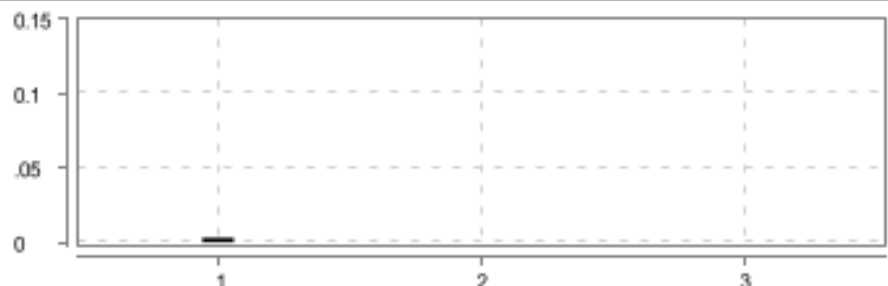
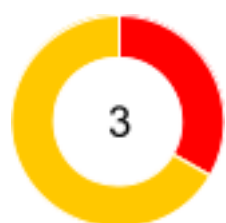
#	Step / Hook Details	Status	Duration
	* Not displayable characters are replaced by '?'. When Admin clicks date picker button and selects future date in class		
2	When Admin clicks date picker button and selects future date in class	SKIPPED	0.001 s
3	Then Admin should see selected date is highlighted in the date picker in class	SKIPPED	0.000 s

### Validate cancel button function in class details popup window

<div><div>FAILED</div><div>DURATION - 0.006 s</div></div>		<div></div>	<div><div>Steps</div><div>Total - 3</div><div>Pass - 0</div><div>Fail - 1</div><div>Skip - 2</div></div>	<div></div>
/ 1:38:49.472 PM // 1:38:49.478 PM /				
Add New Class				

#	Step / Hook Details	Status	Duration
1	Given Admin is in class detail popup window in class java.lang.NullPointerException: Cannot invoke "org.openqa.selenium.WebDriver.get(String)" because "this.driver" is null at pages.ClassPage.homepage(ClassPage.java:98) at stepDefinition.AddNewClass_SD.admin_is_in_class_detail_popup_window_in_class(AddNewClass_SD.java:27) at ?.Admin is in class detail popup window in class(file:///C:/Users/amitf/eclipse-workspace/LMSHackathon_Phase2/src/test/resources/Features/AddNewClass.feature:3) * Not displayable characters are replaced by '?'. When Admin clicks Cancel button without entering values in the fields in class	FAILED	0.004 s
2	When Admin clicks Cancel button without entering values in the fields in class	SKIPPED	0.001 s
3	Then Admin should land on Manage Class page in class	SKIPPED	0.001 s



### Validate cancel button function in class details popup window with values in field

<div>FAILED</div> <div>DURATION - 0.007 s</div>		<div></div>	<div>Steps</div> <div>Total - 3</div> <div>Pass - 0</div> <div>Fail - 1</div> <div>Skip - 2</div>	<div></div>
<div>/ 1:38:49.513 PM // 1:38:49.520 PM /</div>				
<div>Add New Class</div>				

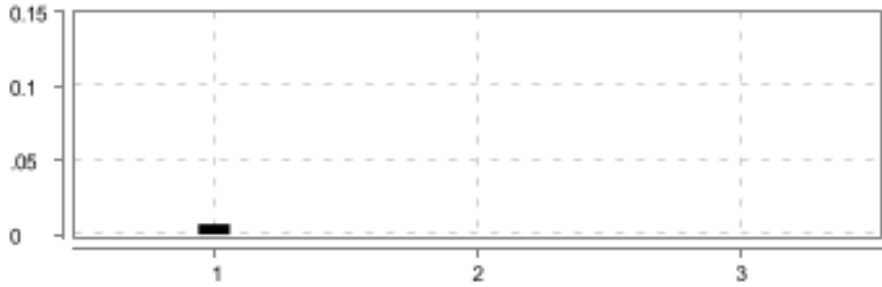



#	Step / Hook Details	Status	Duration
1	Given Admin is in class detail popup window in class <pre>java.lang.NullPointerException: Cannot invoke "org.openqa.selenium.WebDriver.get(String)" because "this.driver" is null     at pages.ClassPage.homepage(ClassPage.java:98)     at stepDefinition.AddNewClass_SD.admin_is_in_class_detail_popup_window_in_class(AddNewClass_SD.java:27)     at ?.Admin is in class detail popup window in class(file:///C:/Users/amitf/eclipse-workspace/LMSHackathon_Phase2/src/test/resources/Features/AddNewClass.feature:3)     * Not displayable characters are replaced by '?'. </pre>	FAILED	0.003 s
2	When Admin clicks Cancel button entering values in the fields in class	SKIPPED	0.000 s
3	Then Admin should land on Manage Class Page and validate new class is not created in the data table in class	SKIPPED	0.000 s

### Attendance details popup window verification

FAILED	DURATION - 0.630 s	Scenarios		Steps	
/ 1:38:49.561 PM // 1:38:50.191 PM /		Total - 22		Total - 66	
		Pass - 0		Pass - 0	
		Fail - 22		Fail - 22	
		Skip - 0		Skip - 44	

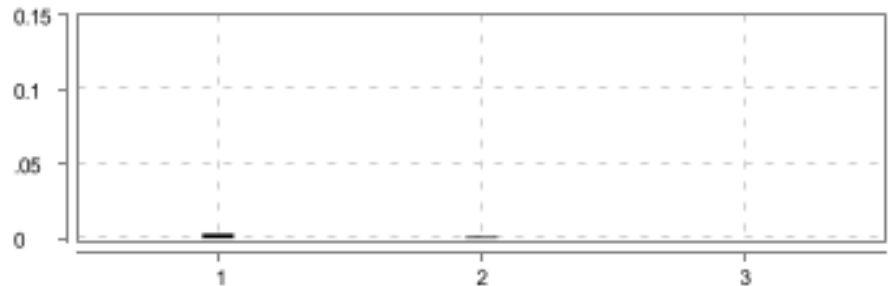

### Verify all label text

FAILED	DURATION - 0.010 s		Steps	
/ 1:38:49.561 PM // 1:38:49.571 PM /			Total - 3	
Attendance details popup window verification			Pass - 0	
			Fail - 1	
			Skip - 2	

#	Step / Hook Details	Status	Duration
1	Given Admin is on manage attendance page in attendance <pre>java.lang.NullPointerException: Cannot invoke "org.openqa.selenium.WebDriver.get(String)" because "this.driver" is null     at pages.ClassPage.homepage(ClassPage.java:98)     at stepDefinition.Attendancedetailspopup_SD.admin_is_on_manage_attendance_page_in_attendance(Attendancedetailspopup_SD.java:30)     at ?.Admin is on manage attendance page in attendance(file:///C:/Users/amitf/eclipse-workspace/LMSHackathon_Phase2/src/test/resources/Features/Attendancedetailspopup.feature:4) </pre>	FAILED	0.007 s

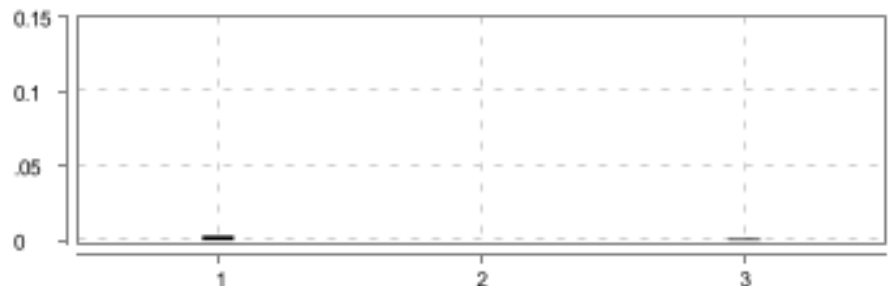

#	Step / Hook Details	Status	Duration
	* Not displayable characters are replaced by '?'. When Admin clicks + a new attendance button in attendance		
2	When Admin clicks + a new attendance button in attendance	SKIPPED	0.000 s
3	Then Admin should see correct spellings in the label in attendance	SKIPPED	0.000 s

### Verify dropdown box is present

FAILED	DURATION - 0.005 s		Steps Total - 3 Pass - 0 Fail - 1 Skip - 2	
/ 1:38:49.597 PM // 1:38:49.602 PM /				
Attendance details popup window verification				

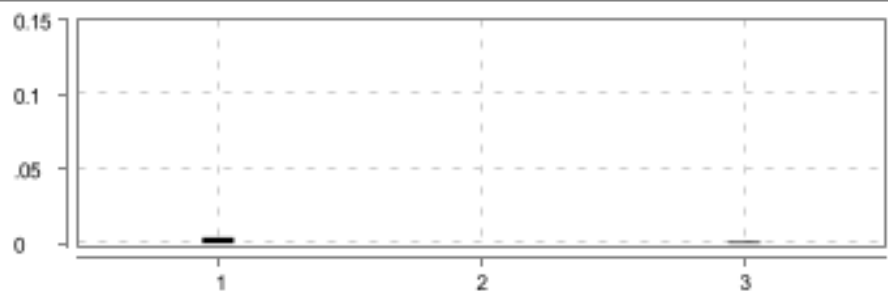

#	Step / Hook Details	Status	Duration
1	Given Admin is on manage attendance page in attendance java.lang.NullPointerException: Cannot invoke "org.openqa.selenium.WebDriver.get(String)" because "this.driver" is null at pages.ClassPage.homepage(ClassPage.java:98) at stepDefinition.Attendancedetailspopup_SD.admin_is_on_manage_attendance_page_in_attendance(Attendancedetailspopup_SD.java:30) at ?.Admin is on manage attendance page in attendance(file:///C:/Users/amitf/eclipse-workspace/LMSHackathon_Phase2/src/test/resources/Features/Attendancedetailspopup.feature:9) * Not displayable characters are replaced by '?'. When Admin clicks + a new attendance button in attendance	FAILED	0.003 s
2	When Admin clicks + a new attendance button in attendance	SKIPPED	0.001 s
3	Then Admin Should see there are four dropdowns in attendance	SKIPPED	0.000 s

### Verify close button in attendance details popup window

FAILED	DURATION - 0.007 s		Steps Total - 3 Pass - 0 Fail - 1 Skip - 2	
/ 1:38:49.627 PM // 1:38:49.634 PM /				
Attendance details popup window verification				

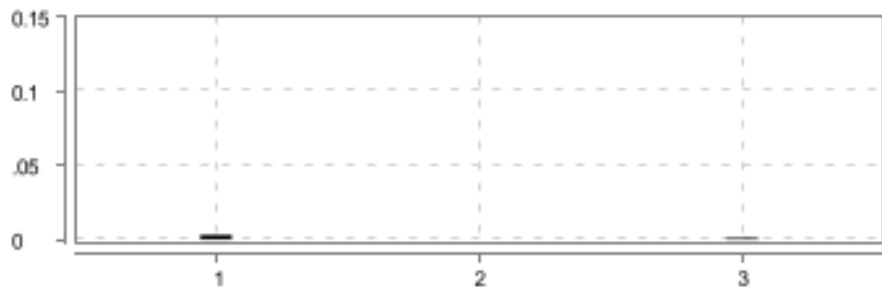

#	Step / Hook Details	Status	Duration
1	Given Admin is on manage attendance page in attendance  java.lang.NullPointerException: Cannot invoke "org.openqa.selenium.WebDriver.get(String)" because "this.driver" is null at pages.ClassPage.homepage(ClassPage.java:98) at stepDefinition.Attendancedetailspopup_SD.admin_is_on_manage_attendance_page_in_attendance(Attendancedetailspopup_SD.java:30) at ?.Admin is on manage attendance page in attendance(file:///C:/Users/amitf/eclipse-workspace/LMSHackathon_Phase2/src/test/resources/Features/Attendancedetailspopup.feature:14) * Not displayable characters are replaced by '?'. 	FAILED	0.003 s
2	When Admin clicks + a new attendance button in attendance	SKIPPED	0.000 s
3	Then Admin should see close button on the attendance details popup window in attendance	SKIPPED	0.001 s

### Verify the alignment of the close button

FAILED	DURATION - 0.006 s		Steps Total - 3 Pass - 0 Fail - 1 Skip - 2	
/ 1:38:49.663 PM // 1:38:49.669 PM /				
Attendance details popup window verification				

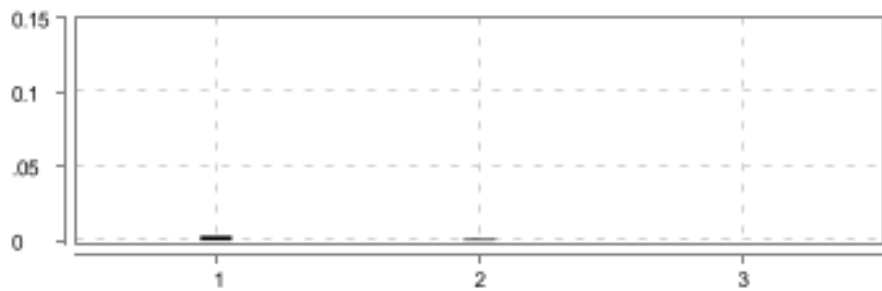

#	Step / Hook Details	Status	Duration
1	Given Admin is on manage attendance page in attendance  java.lang.NullPointerException: Cannot invoke "org.openqa.selenium.WebDriver.get(String)" because "this.driver" is null at pages.ClassPage.homepage(ClassPage.java:98) at stepDefinition.Attendancedetailspopup_SD.admin_is_on_manage_attendance_page_in_attendance(Attendancedetailspopup_SD.java:30) at ?.Admin is on manage attendance page in attendance(file:///C:/Users/amitf/eclipse-workspace/LMSHackathon_Phase2/src/test/resources/Features/Attendancedetailspopup.feature:19) * Not displayable characters are replaced by '?'. 	FAILED	0.004 s
2	When Admin clicks + a new attendance button in attendance	SKIPPED	0.000 s
3	Then Close button should on the top right corner in attendance	SKIPPED	0.001 s

### Verify the text on first dropdown select a program name

<div>FAILED</div> <div>DURATION - 0.006 s</div>		<div></div>	<div>Steps</div> <div>Total - 3</div> <div>Pass - 0</div> <div>Fail - 1</div> <div>Skip - 2</div>	<div></div>
/ 1:38:49.689 PM // 1:38:49.695 PM /				
Attendance details popup window verification				

#	Step / Hook Details	Status	Duration
1	Given Admin is on manage attendance page in attendance  java.lang.NullPointerException: Cannot invoke "org.openqa.selenium.WebDriver.get(String)" because "this.driver" is null at pages.ClassPage.homepage(ClassPage.java:98) at stepDefinition.Attendancedetailspopup_SD.admin_is_on_manage_attendance_page_in_attendance(Attendancedetailspopup_SD.java:30) at ?.Admin is on manage attendance page in attendance(file:///C:/Users/amitf/eclipse-workspace/LMSHackathon_Phase2/src/test/resources/Features/Attendancedetailspopup.feature:24) * Not displayable characters are replaced by '?'. 	FAILED	0.003 s
2	When Admin clicks + a new attendance button in attendance	SKIPPED	0.000 s
3	Then First dropdown box "select a program name" text should be present in attendance	SKIPPED	0.001 s

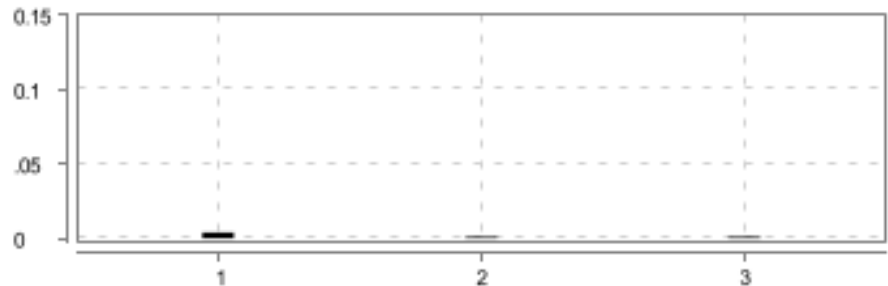

### Verify the text on second dropdown select class name

<div>FAILED</div> <div>DURATION - 0.004 s</div>			<div>Steps</div> <div>Total - 3</div> <div>Pass - 0</div> <div>Fail - 1</div> <div>Skip - 2</div>	
/ 1:38:49.718 PM // 1:38:49.722 PM /				
Attendance details popup window verification				

#	Step / Hook Details	Status	Duration
1	Given Admin is on manage attendance page in attendance  java.lang.NullPointerException: Cannot invoke "org.openqa.selenium.WebDriver.get(String)" because "this.driver" is null at pages.ClassPage.homepage(ClassPage.java:98) at stepDefinition.Attendancedetailspopup_SD.admin_is_on_manage_attendance_page_in_attendance(Attendancedetailspopup_SD.java:30) at ?.Admin is on manage attendance page in attendance(file:///C:/Users/amitf/eclipse-workspace/LMSHackathon_Phase2/src/test/resources/Features/Attendancedetailspopup.feature:29) 	FAILED	0.003 s

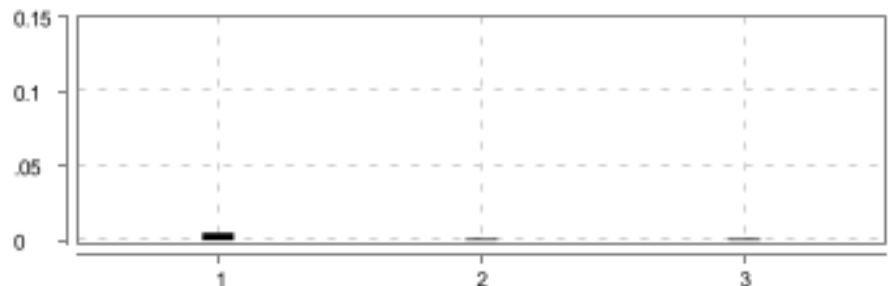

#	Step / Hook Details	Status	Duration
	* Not displayable characters are replaced by '?'. When Admin clicks + a new attendance button in attendance		
2	When Admin clicks + a new attendance button in attendance	SKIPPED	0.001 s
3	Then Second dropdown box "select class name" text should be present in attendance	SKIPPED	0.000 s

### Verify the text on third dropdown select students

<div>FAILED</div> <div>DURATION - 0.008 s</div>		<div></div>	<div>Steps</div> <div>Total - 3</div> <div>Pass - 0</div> <div>Fail - 1</div> <div>Skip - 2</div>	<div></div>
/ 1:38:49.750 PM // 1:38:49.758 PM /				
Attendance details popup window verification				

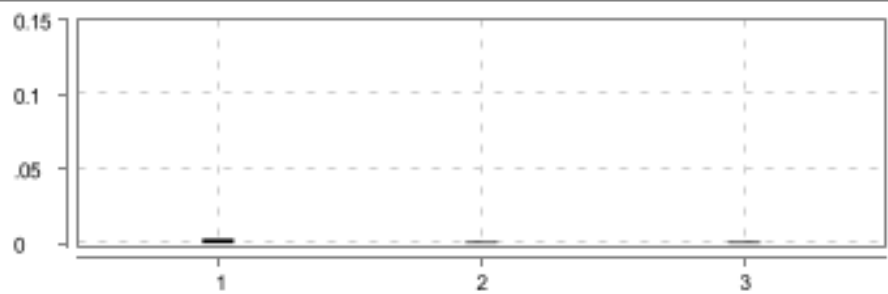

#	Step / Hook Details	Status	Duration
1	Given Admin is on manage attendance page in attendance java.lang.NullPointerException: Cannot invoke "org.openqa.selenium.WebDriver.get(String)" because "this.driver" is null at pages.ClassPage.homepage(ClassPage.java:98) at stepDefinition.Attendancedetailspopup_SD.admin_is_on_manage_attendance_page_in_attendance(Attendancedetailspopup_SD.java:30) at ?.Admin is on manage attendance page in attendance(file:///C:/Users/amitf/eclipse-workspace/LMSHackathon_Phase2/src/test/resources/Features/Attendancedetailspopup.feature:34) * Not displayable characters are replaced by '?'. When Admin clicks + a new attendance button in attendance	FAILED	0.004 s
2	When Admin clicks + a new attendance button in attendance	SKIPPED	0.001 s
3	Then Third dropdown box "select students" text should be present in attendance	SKIPPED	0.001 s

### Verify the text on fourth dropdown select attendance

<div>FAILED</div> <div>DURATION - 0.008 s</div>		<div></div>	<div>Steps</div> <div>Total - 3</div> <div>Pass - 0</div> <div>Fail - 1</div> <div>Skip - 2</div>	<div></div>
<div>/ 1:38:49.797 PM // 1:38:49.805 PM /</div>				
<div>Attendance details popup window verification</div>				

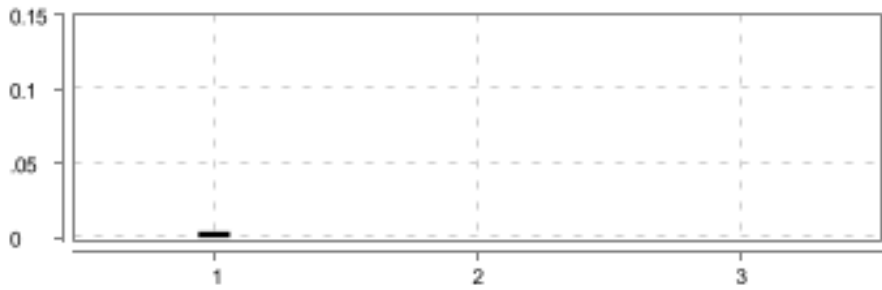

#	Step / Hook Details	Status	Duration
1	Given Admin is on manage attendance page in attendance  java.lang.NullPointerException: Cannot invoke "org.openqa.selenium.WebDriver.get(String)" because "this.driver" is null at pages.ClassPage.homepage(ClassPage.java:98) at stepDefinition.Attendancedetailspopup_SD.admin_is_on_manage_attendance_page_in_attendance(Attendancedetailspopup_SD.java:30) at ?.Admin is on manage attendance page in attendance(file:///C:/Users/amitf/eclipse-workspace/LMSHackathon_Phase2/src/test/resources/Features/Attendancedetailspopup.feature:39) * Not displayable characters are replaced by '?'. 	FAILED	0.005 s
2	When Admin clicks + a new attendance button in attendance	SKIPPED	0.001 s
3	Then Fourth dropdown box "select attendance" text should be present in attendance	SKIPPED	0.001 s

### Verify all the text inside the dropdown box is gray color

FAILED	DURATION - 0.007 s		Steps Total - 3 Pass - 0 Fail - 1 Skip - 2	
/ 1:38:49.828 PM // 1:38:49.835 PM /				
Attendance details popup window verification				

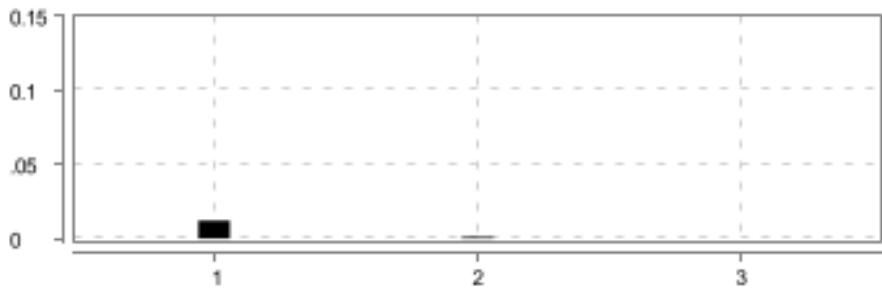

#	Step / Hook Details	Status	Duration
1	Given Admin is on manage attendance page in attendance  java.lang.NullPointerException: Cannot invoke "org.openqa.selenium.WebDriver.get(String)" because "this.driver" is null at pages.ClassPage.homepage(ClassPage.java:98) at stepDefinition.Attendancedetailspopup_SD.admin_is_on_manage_attendance_page_in_attendance(Attendancedetailspopup_SD.java:30) at ?.Admin is on manage attendance page in attendance(file:///C:/Users/amitf/eclipse-workspace/LMSHackathon_Phase2/src/test/resources/Features/Attendancedetailspopup.feature:44) * Not displayable characters are replaced by '?'. 	FAILED	0.003 s
2	When Admin clicks + a new attendance button in attendance	SKIPPED	0.001 s
3	Then Admin should text in gray color in attendance	SKIPPED	0.001 s

### Verify save button is present

<b>FAILED</b>	<b>DURATION - 0.006 s</b>		<b>Steps</b> Total - 3 <b>Pass - 0</b> <b>Fail - 1</b> <b>Skip - 2</b>	
/ 1:38:49.856 PM // 1:38:49.862 PM /				
Attendance details popup window verification				

#	Step / Hook Details	Status	Duration
1	Given Admin is on manage attendance page in attendance  java.lang.NullPointerException: Cannot invoke "org.openqa.selenium.WebDriver.get(String)" because "this.driver" is null at pages.ClassPage.homepage(ClassPage.java:98) at stepDefinition.Attendancedetailspopup_SD.admin_is_on_manage_attendance_page_in_attendance(Attendancedetailspopup_SD.java:30) at ?.Admin is on manage attendance page in attendance(file:///C:/Users/amitf/eclipse-workspace/LMSHackathon_Phase2/src/test/resources/Features/Attendancedetailspopup.feature:49) * Not displayable characters are replaced by '?'. 	FAILED	0.004 s
2	When Admin clicks + a new attendance button in attendance	SKIPPED	0.000 s
3	Then Admin should see a save button in the class detail popup window in attendance	SKIPPED	0.000 s

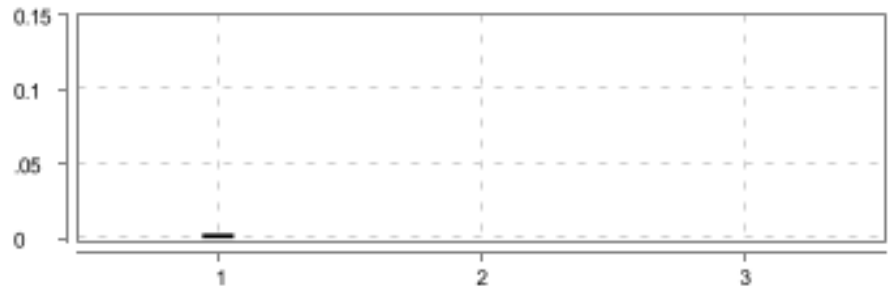

### Verify cancel button is present

<b>FAILED</b>	<b>DURATION - 0.014 s</b>		<b>Steps</b> Total - 3 <b>Pass - 0</b> <b>Fail - 1</b> <b>Skip - 2</b>	
/ 1:38:49.888 PM // 1:38:49.902 PM /				
Attendance details popup window verification				

#	Step / Hook Details	Status	Duration
1	Given Admin is on manage attendance page in attendance  java.lang.NullPointerException: Cannot invoke "org.openqa.selenium.WebDriver.get(String)" because "this.driver" is null at pages.ClassPage.homepage(ClassPage.java:98) at stepDefinition.Attendancedetailspopup_SD.admin_is_on_manage_attendance_page_in_attendance(Attendancedetailspopup_SD.java:30) at ?.Admin is on manage attendance page in attendance(file:///C:/Users/amitf/eclipse-workspace/LMSHackathon_Phase2/src/test/resources/Features/Attendancedetailspopup.feature:54) 	FAILED	0.012 s

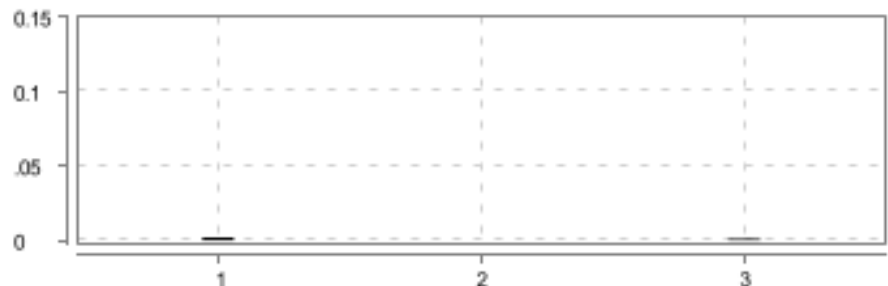

#	Step / Hook Details	Status	Duration
	* Not displayable characters are replaced by '?'. When Admin clicks + a new attendance button in attendance		
2	When Admin clicks + a new attendance button in attendance	SKIPPED	0.001 s
3	Then Admin should see a cancel button in the class detail popup window in attendance	SKIPPED	0.000 s

### Verify order of the label in attendance details page

FAILED	DURATION - 0.005 s		<div>Steps</div> <div>Total - 3</div> <div>Pass - 0</div> <div>Fail - 1</div> <div>Skip - 2</div>	
/ 1:38:49.925 PM // 1:38:49.930 PM /				
Attendance details popup window verification				

#	Step / Hook Details	Status	Duration
1	Given Admin is on manage attendance page in attendance java.lang.NullPointerException: Cannot invoke "org.openqa.selenium.WebDriver.get(String)" because "this.driver" is null at pages.ClassPage.homepage(ClassPage.java:98) at stepDefinition.Attendancedetailspopup_SD.admin_is_on_manage_attendance_page_in_attendance(Attendancedetailspopup_SD.java:30) at ?.Admin is on manage attendance page in attendance(file:///C:/Users/amitf/eclipse-workspace/LMSHackathon_Phase2/src/test/resources/Features/Attendancedetailspopup.feature:59) * Not displayable characters are replaced by '?'. When Admin clicks + a new attendance button in attendance	FAILED	0.003 s
2	When Admin clicks + a new attendance button in attendance	SKIPPED	0.000 s
3	Then Order of the label should be Program name, Class Name, Student Name, Attendance, Attendance Date. in attendance	SKIPPED	0.000 s

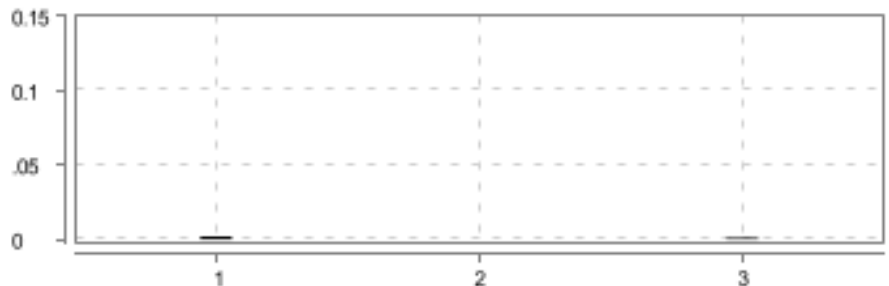

### Validate all program name is reflecting in the dropdown

FAILED	DURATION - 0.005 s		<b>Steps</b> Total - 3 Pass - 0 Fail - 1 Skip - 2	
/ 1:38:49.954 PM // 1:38:49.959 PM /				
Attendance details popup window verification				



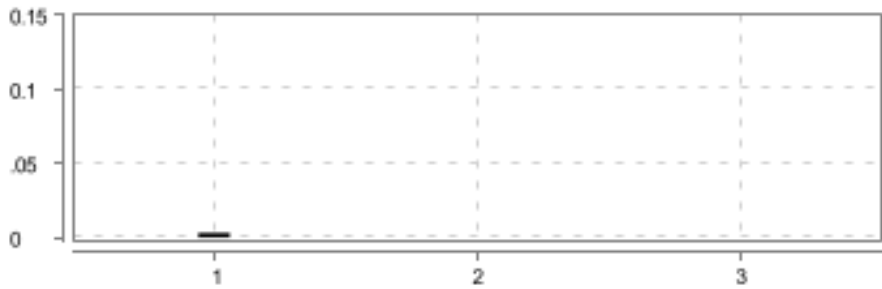

#	Step / Hook Details	Status	Duration
1	Given Admin is in attendance details popup window in attendance <pre>java.lang.NullPointerException: Cannot invoke "org.openqa.selenium.WebDriver.get(String)" because "this.driver" is null     at pages.ClassPage.homepage(ClassPage.java:98)     at stepDefinition.Attendancedetailspopup_SD.admin_is_in_attendance_details_popup_window_in_attendance(Attendancedetailspopup_SD.java:143)     at ?.Admin is in attendance details popup window in attendance(file:///C:/Users/amitf/eclipse-workspace/LMSHackathon_Phase2/src/test/resources/Features/Attendancedetailspopup.feature:64)     * Not displayable characters are replaced by '?'. </pre>	FAILED	0.002 s
2	When Admin clicks program name dropdown in attendance	SKIPPED	0.000 s
3	Then Program Name in the drop down should match with program name in manage program page table in attendance	SKIPPED	0.001 s

### Validate all class name is reflecting in the dropdown

FAILED	DURATION - 0.005 s		Steps Total - 3 Pass - 0 Fail - 1 Skip - 2	
/ 1:38:49.989 PM // 1:38:49.994 PM /				
Attendance details popup window verification				

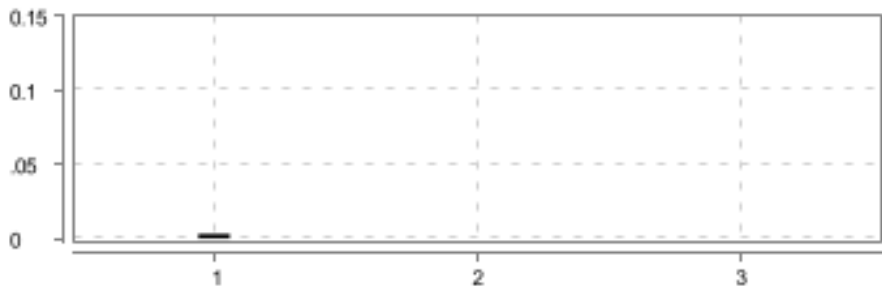

#	Step / Hook Details	Status	Duration
1	Given Admin is in attendance details popup window in attendance <pre>java.lang.NullPointerException: Cannot invoke "org.openqa.selenium.WebDriver.get(String)" because "this.driver" is null     at pages.ClassPage.homepage(ClassPage.java:98)     at stepDefinition.Attendancedetailspopup_SD.admin_is_in_attendance_details_popup_window_in_attendance(Attendancedetailspopup_SD.java:143)     at ?.Admin is in attendance details popup window in attendance(file:///C:/Users/amitf/eclipse-workspace/LMSHackathon_Phase2/src/test/resources/Features/Attendancedetailspopup.feature:69)     * Not displayable characters are replaced by '?'. </pre>	FAILED	0.002 s
2	When Admin clicks class name dropdown in attendance	SKIPPED	0.000 s
3	Then Class Name in the drop down should match with class name in manage class page table in attendance	SKIPPED	0.001 s

### Validate attendance field dropdown all mandatory keywords

<b>FAILED</b>	<b>DURATION - 0.004 s</b>		<b>Steps</b> Total - 3 Pass - 0 Fail - 1 Skip - 2	
/ 1:38:50.012 PM // 1:38:50.016 PM /				
Attendance details popup window verification				

#	Step / Hook Details	Status	Duration
1	Given Admin is in attendance details popup window in attendance  java.lang.NullPointerException: Cannot invoke "org.openqa.selenium.WebDriver.get(String)" because "this.driver" is null at pages.ClassPage.homepage(ClassPage.java:98) at stepDefinition.Attendancedetailspopup_SD.admin_is_in_attendance_details_popup_window_in_attendance(Attendancedetailspopup_SD.java:143) at ?.Admin is in attendance details popup window in attendance(file:///C:/Users/amittf/eclipse-workspace/LMSHackathon_Phase2/src/test/resources/Features/Attendancedetailspopup.feature:74) * Not displayable characters are replaced by '?'.	FAILED	0.003 s
2	When Admin clicks attendance dropdown in attendance	SKIPPED	0.000 s
3	Then Attendance field should have keywords such as - present, absent, late, excused in attendance	SKIPPED	0.000 s

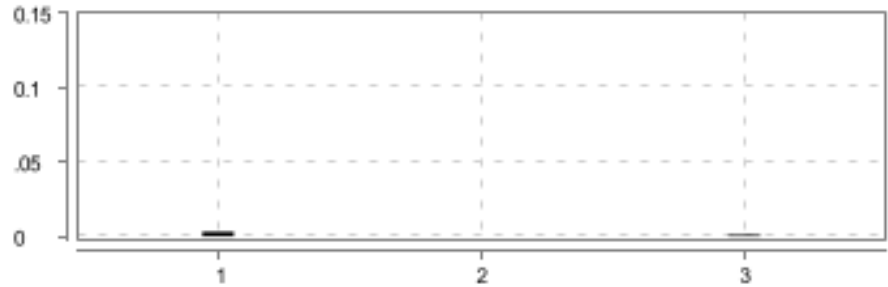

### Verify spellings in the attendance field drop down

<b>FAILED</b>	<b>DURATION - 0.004 s</b>		<b>Steps</b> Total - 3 Pass - 0 Fail - 1 Skip - 2	
/ 1:38:50.034 PM // 1:38:50.038 PM /				
Attendance details popup window verification				

#	Step / Hook Details	Status	Duration
1	Given Admin is in attendance details popup window in attendance  java.lang.NullPointerException: Cannot invoke "org.openqa.selenium.WebDriver.get(String)" because "this.driver" is null at pages.ClassPage.homepage(ClassPage.java:98) at stepDefinition.Attendancedetailspopup_SD.admin_is_in_attendance_details_popup_window_in_attendance(Attendancedetailspopup_SD.java:143)	FAILED	0.003 s

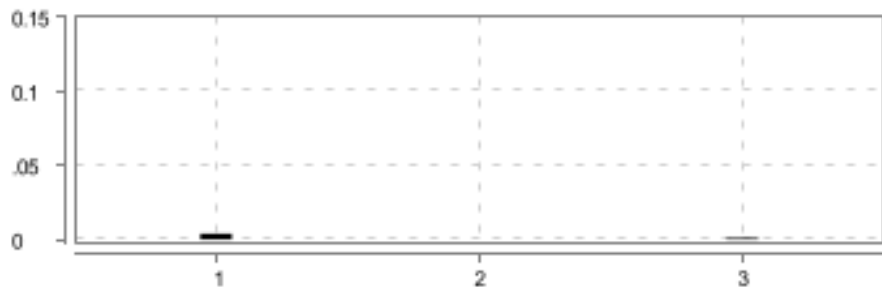

#	Step / Hook Details	Status	Duration
	at ?.Admin is in attendance details popup window in attendance(file:///C:/Users/amitf/eclipse-workspace/LMSHackathon_Phase2/src/test/resources/Features/Attendancedetailspopup.feature:79) * Not displayable characters are replaced by '?'. 2 When Admin clicks attendance dropdown in attendance		
2	When Admin clicks attendance dropdown in attendance	SKIPPED	0.000 s
3	Then Admin should see correct spellings in dropdown text in attendance	SKIPPED	0.000 s

### Validate date picker

FAILED	DURATION - 0.005 s		Steps Total - 3 Pass - 0 Fail - 1 Skip - 2	
/ 1:38:50.055 PM // 1:38:50.060 PM /				
Attendance details popup window verification				

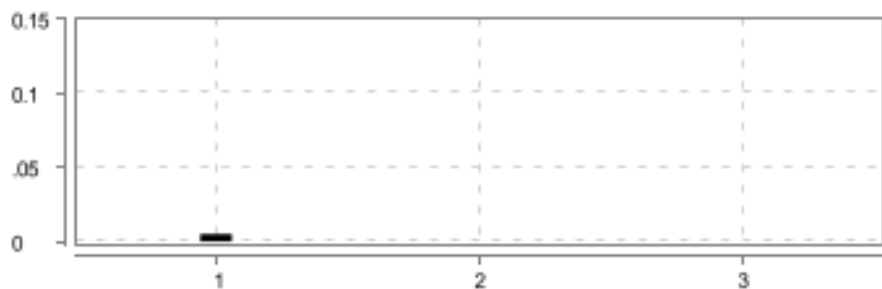

#	Step / Hook Details	Status	Duration
1	Given Admin is in attendance details popup window in attendance java.lang.NullPointerException: Cannot invoke "org.openqa.selenium.WebDriver.get(String)" because "this.driver" is null at pages.ClassPage.homepage(ClassPage.java:98) at stepDefinition.Attendancedetailspopup_SD.admin_is_in_attendance_details_popup_window_in_attendance(Attendancedetailspopup_SD.java:143) at ?.Admin is in attendance details popup window in attendance(file:///C:/Users/amitf/eclipse-workspace/LMSHackathon_Phase2/src/test/resources/Features/Attendancedetailspopup.feature:84) * Not displayable characters are replaced by '?'. 2 When Admin clicks the date from date picker in attendance	FAILED	0.003 s
2	When Admin clicks the date from date picker in attendance	SKIPPED	0.000 s
3	Then selected date should be there in class date text box in attendance	SKIPPED	0.001 s

### validate date picker should be correct format

<div>FAILED</div> <div>DURATION - 0.007 s</div>		<div></div>	<div>Steps</div> <div>Total - 3</div> <div>Pass - 0</div> <div>Fail - 1</div> <div>Skip - 2</div>	<div></div>
/ 1:38:50.083 PM // 1:38:50.090 PM /				
Attendance details popup window verification				

#	Step / Hook Details	Status	Duration
1	Given Admin is in attendance details popup window in attendance <pre>java.lang.NullPointerException: Cannot invoke "org.openqa.selenium.WebDriver.get(String)" because "this.driver" is null     at pages.ClassPage.homepage(ClassPage.java:98)     at stepDefinition.Attendancedetailspopup_SD.admin_is_in_attendance_details_popup_window_in_attendance(Attendancedetailspopup_SD.java:143)     at ?.Admin is in attendance details popup window in attendance(file:///C:/Users/amittf/eclipse-workspace/LMSHackathon_Phase2/src/test/resources/Features/Attendancedetailspopup.feature:89)     * Not displayable characters are replaced by '?'. </pre>	<b>FAILED</b>	0.004 s
2	When Admin clicks the date from date picker in attendance	<b>SKIPPED</b>	0.000 s
3	Then The selected date should be in mm/dd/yyyy format in attendance	<b>SKIPPED</b>	0.001 s

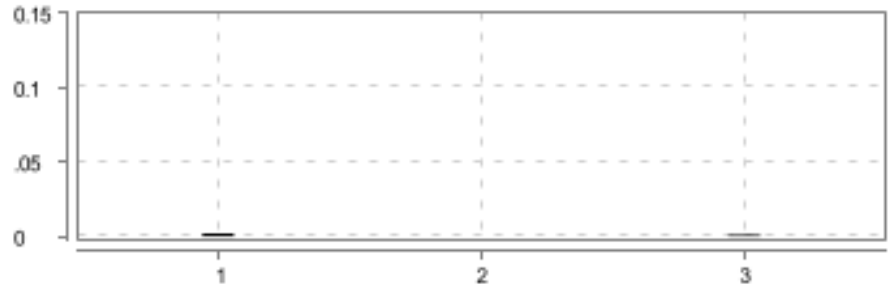

### Validate right arrow in data picker to navigate to next month

<div>FAILED</div> <div>DURATION - 0.007 s</div>			<div>Steps</div> <div>Total - 3</div> <div>Pass - 0</div> <div>Fail - 1</div> <div>Skip - 2</div>	
/ 1:38:50.109 PM // 1:38:50.116 PM /				
Attendance details popup window verification				

#	Step / Hook Details	Status	Duration
1	Given Admin is in attendance details popup window in attendance <pre>java.lang.NullPointerException: Cannot invoke "org.openqa.selenium.WebDriver.get(String)" because "this.driver" is null     at pages.ClassPage.homepage(ClassPage.java:98)     at stepDefinition.Attendancedetailspopup_SD.admin_is_in_attendance_details_popup_window_in_attendance(Attendancedetailspopup_SD.java:143) </pre>	<b>FAILED</b>	0.005 s

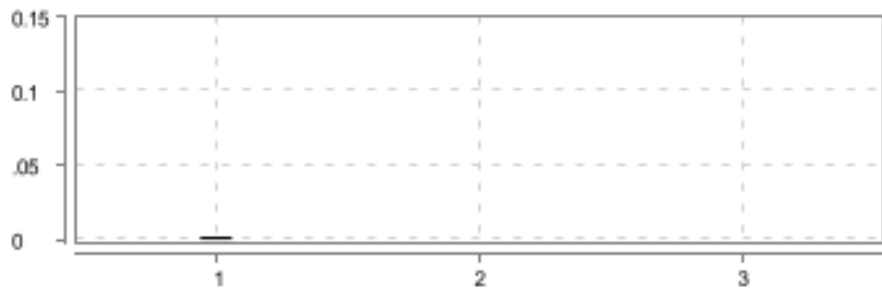

#	Step / Hook Details	Status	Duration
	at ?.Admin is in attendance details popup window in attendance(file:///C:/Users/amittf/eclipse-workspace/LMSHackathon_Phase2/src/test/resources/Features/Attendancedetailspopup.feature:94) * Not displayable characters are replaced by '?'. 2 When Admin clicks the right arrow in the date picker near month in attendance		
2	When Admin clicks the right arrow in the date picker near month in attendance	SKIPPED	0.000 s
3	Then Next month calender should be visible in attendance	SKIPPED	0.000 s

### Validate left arrow in data picker to navigate to previous month

FAILED	DURATION - 0.004 s		Steps Total - 3 Pass - 0 Fail - 1 Skip - 2	
/ 1:38:50.135 PM // 1:38:50.139 PM /				
Attendance details popup window verification				

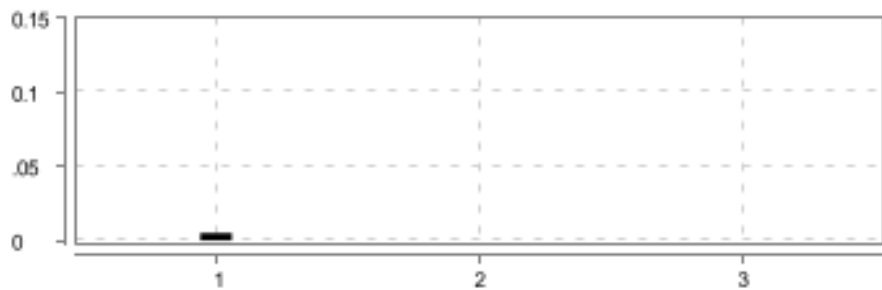

#	Step / Hook Details	Status	Duration
1	Given Admin is in attendance details popup window in attendance java.lang.NullPointerException: Cannot invoke "org.openqa.selenium.WebDriver.get(String)" because "this.driver" is null at pages.ClassPage.homepage(ClassPage.java:98) at stepDefinition.Attendancedetailspopup_SD.admin_is_in_attendance_details_popup_window_in_attendance(Attendancedetailspopup_SD.java:143) at ?.Admin is in attendance details popup window in attendance(file:///C:/Users/amittf/eclipse-workspace/LMSHackathon_Phase2/src/test/resources/Features/Attendancedetailspopup.feature:99) * Not displayable characters are replaced by '?'. 2 When Admin clicks the left arrow in the date picker near month in attendance	FAILED	0.002 s
2	When Admin clicks the left arrow in the date picker near month in attendance	SKIPPED	0.000 s
3	Then previous month calender should be visible in attendance	SKIPPED	0.001 s

### Validate current date is highlighted in the date picker

<div>FAILED</div> <div>DURATION - 0.004 s</div>		<div></div>	<div>Steps</div> <div>Total - 3</div> <div>Pass - 0</div> <div>Fail - 1</div> <div>Skip - 2</div>	<div></div>
/ 1:38:50.156 PM // 1:38:50.160 PM /				
Attendance details popup window verification				

#	Step / Hook Details	Status	Duration
1	Given Admin is in attendance details popup window in attendance <pre>java.lang.NullPointerException: Cannot invoke "org.openqa.selenium.WebDriver.get(String)" because "this.driver" is null     at pages.ClassPage.homepage(ClassPage.java:98)     at stepDefinition.Attendancedetailspopup_SD.admin_is_in_attendance_details_popup_window_in_attendance(Attendancedetailspopup_SD.java:143)     at ?.Admin is in attendance details popup window in attendance(file:///C:/Users/amittf/eclipse-workspace/LMSHackathon_Phase2/src/test/resources/Features/Attendancedetailspopup.feature:104)     * Not displayable characters are replaced by '?'. </pre>	<b>FAILED</b>	0.002 s
2	When Admin clicks the date picker button in attendance	<b>SKIPPED</b>	0.000 s
3	Then Admin should see current date is highled in the date picker in attendance	<b>SKIPPED</b>	0.000 s



### Validate selected date is highlighted in the date picker

<div>FAILED</div> <div>DURATION - 0.007 s</div>			<div>Steps</div> <div>Total - 3</div> <div>Pass - 0</div> <div>Fail - 1</div> <div>Skip - 2</div>	
/ 1:38:50.184 PM // 1:38:50.191 PM /				
Attendance details popup window verification				

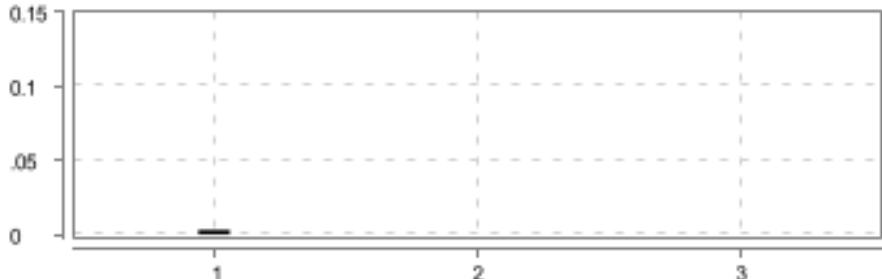

#	Step / Hook Details	Status	Duration
1	Given Admin is in attendance details popup window in attendance <pre>java.lang.NullPointerException: Cannot invoke "org.openqa.selenium.WebDriver.get(String)" because "this.driver" is null     at pages.ClassPage.homepage(ClassPage.java:98)     at stepDefinition.Attendancedetailspopup_SD.admin_is_in_attendance_details_popup_window_in_attendance(Attendancedetailspopup_SD.java:143) </pre>	<b>FAILED</b>	0.005 s

#	Step / Hook Details	Status	Duration
	at ?.Admin is in attendance details popup window in attendance(file:///C:/Users/amitf/eclipse-workspace/LMSHackathon_Phase2/src/test/resources/Features/Attendancedetailspopup.feature:108) * Not displayable characters are replaced by '?'. 2 When Admin clicks the date picker button and selects future date in attendance		
2	When Admin clicks the date picker button and selects future date in attendance	SKIPPED	0.000 s
3	Then Admin should see selected date is highled in the date picker in attendance	SKIPPED	0.000 s

### Class detail pop up window verification

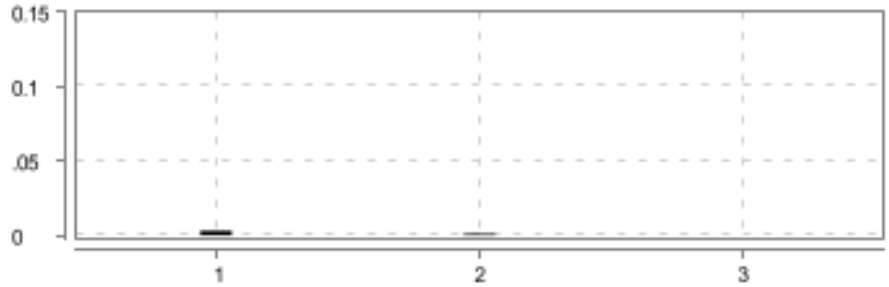

FAILED	DURATION - 0.581 s	Scenarios Total - 20 Pass - 0 Fail - 20 Skip - 0		Steps Total - 60 Pass - 0 Fail - 20 Skip - 40	
/ 1:38:50.253 PM // 1:38:50.834 PM /					

### Verify Edit class popup window

FAILED	DURATION - 0.004 s		Steps Total - 3 Pass - 0 Fail - 1 Skip - 2	
/ 1:38:50.253 PM // 1:38:50.257 PM /				
Class detail pop up window verification				

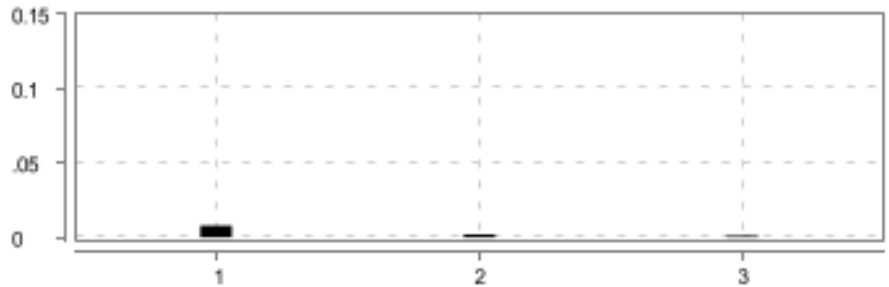
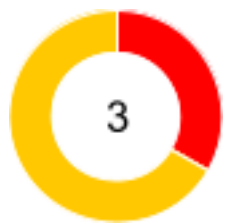
#	Step / Hook Details	Status	Duration
1	Given Admin is on ManageClass page after clicking class button in class java.lang.NullPointerException: Cannot invoke "org.openqa.selenium.WebDriver.get(String)" because "this.driver" is null at pages.ClassPage.homepage(ClassPage.java:98) at stepDefinition.Classdetailspopup_SD.admin_is_on_manage_class_page_after_clicking_class_button_in_class(Classdetailspopup_SD.java:24) at ?.Admin is on ManageClass page after clicking class button in class(file:///C:/Users/amitf/eclipse-workspace/LMSHackathon_Phase2/src/test/resources/Features/Classdetailpopupwindow.feature:3) * Not displayable characters are replaced by '?'. 2 When Admin clicks Edit button in data table in class	FAILED	0.003 s
2	When Admin clicks Edit button in data table in class	SKIPPED	0.000 s
3	Then Edit popup window appears with heading "Class Details" and same values in fields in class	SKIPPED	0.000 s

### Validate Search box function with existing batch id

<b>FAILED</b>	<b>DURATION - 0.006 s</b>		<b>Steps</b> Total - 3 Pass - 0 Fail - 1 Skip - 2	
/ 1:38:50.291 PM // 1:38:50.297 PM /				
Class detail pop up window verification				

#	Step / Hook Details	Status	Duration
1	Given Admin is on ManageClass page after clicking class button in class  java.lang.NullPointerException: Cannot invoke "org.openqa.selenium.WebDriver.get(String)" because "this.driver" is null at pages.ClassPage.homepage(ClassPage.java:98) at stepDefinition.Classdetailpopup_SD.admin_is_on_manage_class_page_after_clicking_class_button_in_class(Classdetailpopup_SD.java:24) at ?.Admin is on ManageClass page after clicking class button in class(file:///C:/Users/amitt/eclipse-workspace/LMSHackathon_Phase2/src/test/resources/Features/Classdetailpopupwindow.feature:3) * Not displayable characters are replaced by '?'.	FAILED	0.003 s
2	When Admin enters the "<batchid>" into search box in class	SKIPPED	0.001 s
3	Then Displays entries with that "<batchId>" in class	SKIPPED	0.000 s

### Validate Search box function with existing batch id

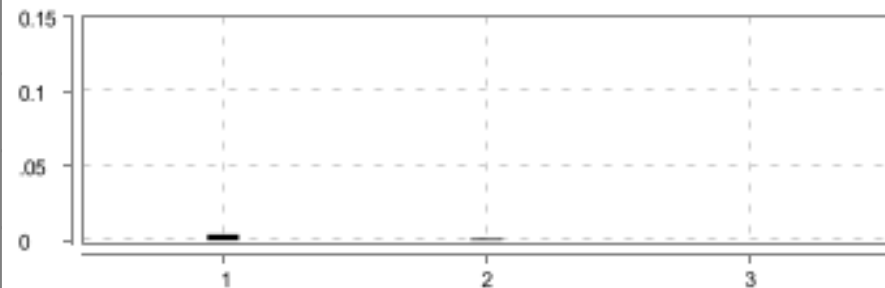

<b>FAILED</b>	<b>DURATION - 0.017 s</b>		<b>Steps</b> Total - 3 Pass - 0 Fail - 1 Skip - 2	
/ 1:38:50.328 PM // 1:38:50.345 PM /				
Class detail pop up window verification				

#	Step / Hook Details	Status	Duration
1	Given Admin is on ManageClass page after clicking class button in class  java.lang.NullPointerException: Cannot invoke "org.openqa.selenium.WebDriver.get(String)" because "this.driver" is null at pages.ClassPage.homepage(ClassPage.java:98)	FAILED	0.008 s



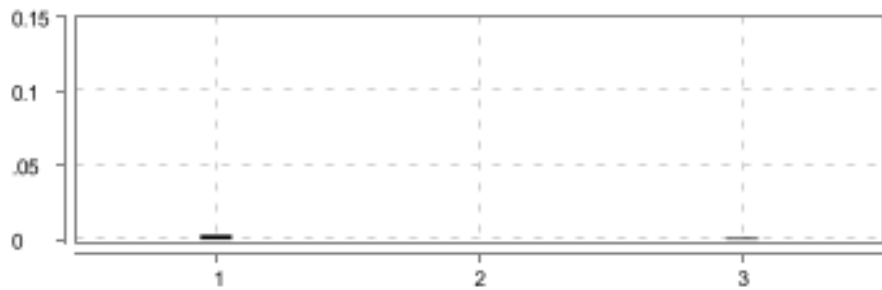

#	Step / Hook Details	Status	Duration
	at stepDefinition.Classdetailspopup_SD.admin_is_on_manage_class_page_after_clicking_class_button_in_class(Classdetailspopup_SD.java:24) at ?.Admin is on ManageClass page after clicking class button in class(file:///C:/Users/amittf/eclipse-workspace/LMSHackathon_Phase2/src/test/resources/Features/Classdetailpopupwindow.feature:3) * Not displayable characters are replaced by '?'.		
2	When Admin enters the "<batchid>" into search box in class	SKIPPED	0.002 s
3	Then Displays entries with that "<batchId>" in class	SKIPPED	0.001 s

### Validate Search box function with non-existing batch id

FAILED	DURATION - 0.005 s		Steps Total - 3 Pass - 0 Fail - 1 Skip - 2	
/ 1:38:50.363 PM // 1:38:50.368 PM /				
Class detail pop up window verification				

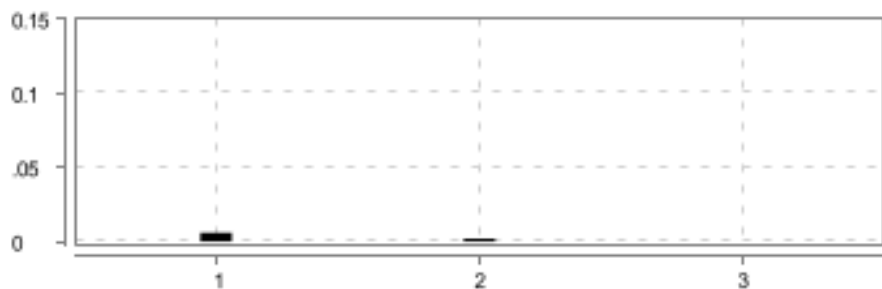

#	Step / Hook Details	Status	Duration
1	Given Admin is on ManageClass page after clicking class button in class  java.lang.NullPointerException: Cannot invoke "org.openqa.selenium.WebDriver.get(String)" because "this.driver" is null at pages.ClassPage.homepage(ClassPage.java:98) at stepDefinition.Classdetailspopup_SD.admin_is_on_manage_class_page_after_clicking_class_button_in_class(Classdetailspopup_SD.java:24) at ?.Admin is on ManageClass page after clicking class button in class(file:///C:/Users/amittf/eclipse-workspace/LMSHackathon_Phase2/src/test/resources/Features/Classdetailpopupwindow.feature:3) * Not displayable characters are replaced by '?'.	FAILED	0.004 s
2	When Admin enters invalid "<batchid>" which is not existing the table into search box in class	SKIPPED	0.001 s
3	Then Displays empty details in the data table in class	SKIPPED	0.000 s

### Validate Search box function by entering existing class no

<div>FAILED</div> <div>DURATION - 0.004 s</div>		<div></div>	<div>Steps</div> <div>Total - 3</div> <div>Pass - 0</div> <div>Fail - 1</div> <div>Skip - 2</div>	<div></div>
/ 1:38:50.385 PM // 1:38:50.389 PM /				
Class detail pop up window verification				

#	Step / Hook Details	Status	Duration
1	Given Admin is on ManageClass page after clicking class button in class  java.lang.NullPointerException: Cannot invoke "org.openqa.selenium.WebDriver.get(String)" because "this.driver" is null at pages.ClassPage.homepage(ClassPage.java:98) at stepDefinition.Classdetailpopup_SD.admin_is_on_manage_class_page_after_clicking_class_button_in_class(Classdetailpopup_SD.java:24) at ?.Admin is on ManageClass page after clicking class button in class(file:///C:/Users/amittf/eclipse-workspace/LMSHackathon_Phase2/src/test/resources/Features/Classdetailpopupwindow.feature:3) * Not displayable characters are replaced by '?'.	FAILED	0.003 s
2	When Admin enters the "<classno>" into the search box in class	SKIPPED	0.000 s
3	Then Displays entries with that the "<class no>" in class	SKIPPED	0.001 s

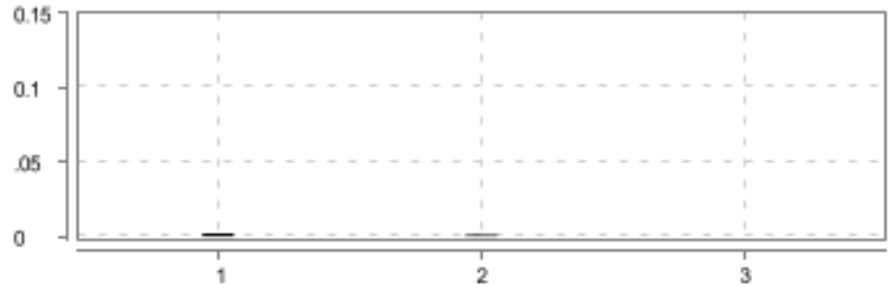

### Validate Search box function by entering non-existing class no

<div>FAILED</div> <div>DURATION - 0.009 s</div>		<div></div>	<div>Steps</div> <div>Total - 3</div> <div>Pass - 0</div> <div>Fail - 1</div> <div>Skip - 2</div>	<div></div>
/ 1:38:50.413 PM // 1:38:50.422 PM /				
Class detail pop up window verification				

#	Step / Hook Details	Status	Duration
1	Given Admin is on ManageClass page after clicking class button in class  java.lang.NullPointerException: Cannot invoke "org.openqa.selenium.WebDriver.get(String)" because "this.driver" is null at pages.ClassPage.homepage(ClassPage.java:98) at stepDefinition.Classdetailpopup_SD.admin_is_on_manage_class_page_after_clicking_class_button_in_class(Classdetailpopup_SD.java:24)	FAILED	0.006 s

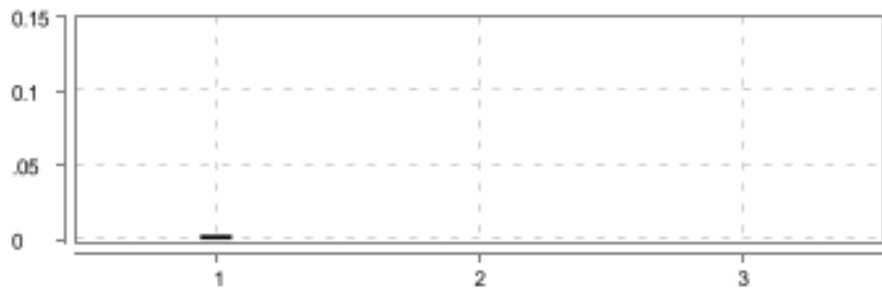

#	Step / Hook Details	Status	Duration
	at ?.Admin is on ManageClass page after clicking class button in class(file:///C:/Users/amitf/eclipse-workspace/LMSHackathon_Phase2/src/test/resources/Features/Classdetailpopupwindow.feature:3) * Not displayable characters are replaced by '?'. 2 When Admin enters "<classno>" which is not existing the table into search box in class		
2	When Admin enters "<classno>" which is not existing the table into search box in class	SKIPPED	0.002 s
3	Then Displays empty details in the data table in class	SKIPPED	0.000 s

### Validate Search box function by entering existing class topic

FAILED	DURATION - 0.004 s		Steps Total - 3 Pass - 0 Fail - 1 Skip - 2	
/ 1:38:50.444 PM // 1:38:50.448 PM /				
Class detail pop up window verification				

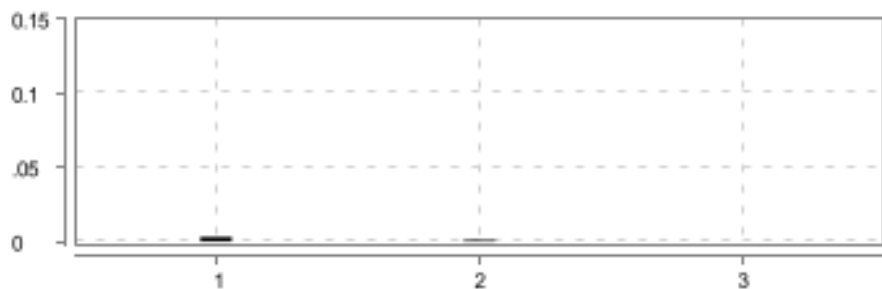

#	Step / Hook Details	Status	Duration
1	Given Admin is on ManageClass page after clicking class button in class java.lang.NullPointerException: Cannot invoke "org.openqa.selenium.WebDriver.get(String)" because "this.driver" is null at pages.ClassPage.homepage(ClassPage.java:98) at stepDefinition.Classdetailpopup_SD.admin_is_on_manage_class_page_after_clicking_class_button_in_class(Classdetailpopup_SD.java:24) at ?.Admin is on ManageClass page after clicking class button in class(file:///C:/Users/amitf/eclipse-workspace/LMSHackathon_Phase2/src/test/resources/Features/Classdetailpopupwindow.feature:3) * Not displayable characters are replaced by '?'. 2 When Admin enters a "<classtopic>" into search box in class	FAILED	0.002 s
2	When Admin enters a "<classtopic>" into search box in class	SKIPPED	0.001 s
3	Then Displays entries with that of "<class topic>" in class	SKIPPED	0.000 s

### Validate Search box function by entering non-existing class topic

<div>FAILED</div> <div>DURATION - 0.004 s</div>			<div>Steps</div> <div>Total - 3</div> <div>Pass - 0</div> <div>Fail - 1</div> <div>Skip - 2</div>	
/ 1:38:50.470 PM // 1:38:50.474 PM /				
Class detail pop up window verification				

#	Step / Hook Details	Status	Duration
1	Given Admin is on ManageClass page after clicking class button in class  java.lang.NullPointerException: Cannot invoke "org.openqa.selenium.WebDriver.get(String)" because "this.driver" is null at pages.ClassPage.homepage(ClassPage.java:98) at stepDefinition.Classdetailspopup_SD.admin_is_on_manage_class_page_after_clicking_class_button_in_class(Classdetailspopup_SD.java:24) at ?.Admin is on ManageClass page after clicking class button in class(file:///C:/Users/amittf/eclipse-workspace/LMSHackathon_Phase2/src/test/resources/Features/Classdetailpopupwindow.feature:3) * Not displayable characters are replaced by '?'.	<b>FAILED</b>	0.003 s
2	When Admin enters "<classtopic>" which is not the existing the table into search box in class	<b>SKIPPED</b>	0.000 s
3	Then Displays empty details in the data table in class	<b>SKIPPED</b>	0.000 s

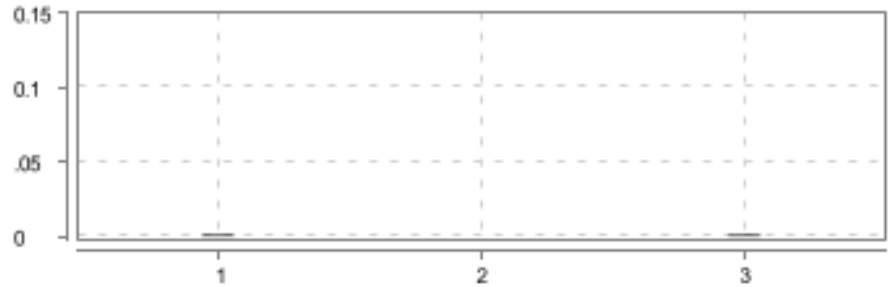

### Validate Search box function by entering existing staff id

<div>FAILED</div> <div>DURATION - 0.006 s</div>			<div>Steps</div> <div>Total - 3</div> <div>Pass - 0</div> <div>Fail - 1</div> <div>Skip - 2</div>	
/ 1:38:50.499 PM // 1:38:50.505 PM /				
Class detail pop up window verification				

#	Step / Hook Details	Status	Duration
1	Given Admin is on ManageClass page after clicking class button in class  java.lang.NullPointerException: Cannot invoke "org.openqa.selenium.WebDriver.get(String)" because "this.driver" is null at pages.ClassPage.homepage(ClassPage.java:98) at stepDefinition.Classdetailspopup_SD.admin_is_on_manage_class_page_after_clicking_class_button_in_class(Classdetailspopup_SD.java:24)	<b>FAILED</b>	0.003 s

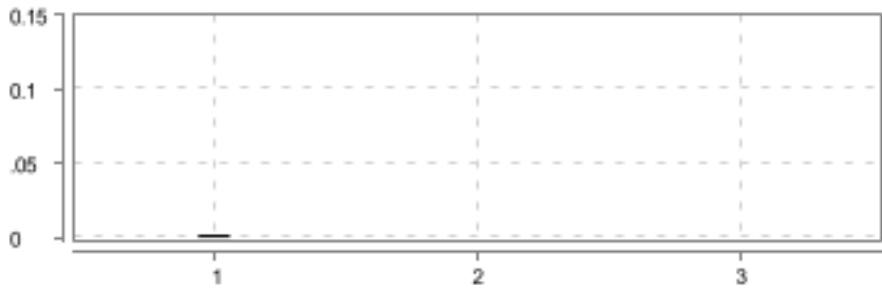

#	Step / Hook Details	Status	Duration
	at ?.Admin is on ManageClass page after clicking class button in class(file:///C:/Users/amitf/eclipse-workspace/LMSHackathon_Phase2/src/test/resources/Features/Classdetailpopupwindow.feature:3) * Not displayable characters are replaced by '?'. 2 When Admin enters "<staffid>" into of search box in class		
2	When Admin enters "<staffid>" into of search box in class	SKIPPED	0.001 s
3	Then Displays entries with that of the "<staff id>" in class	SKIPPED	0.000 s

### Validate Search box function by entering non-existing staff id

FAILED	DURATION - 0.004 s		Steps Total - 3 Pass - 0 Fail - 1 Skip - 2	
/ 1:38:50.534 PM // 1:38:50.538 PM /				
Class detail pop up window verification				

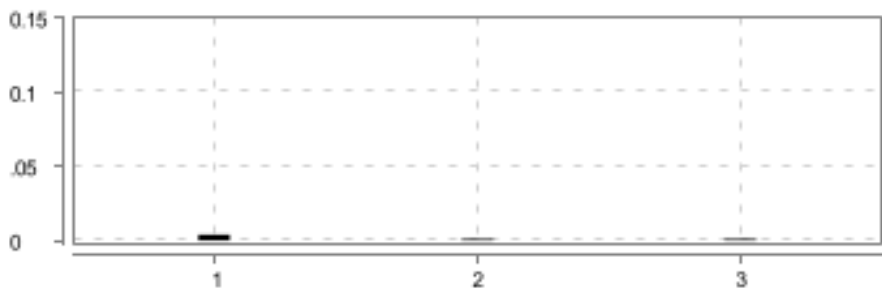

#	Step / Hook Details	Status	Duration
1	Given Admin is on ManageClass page after clicking class button in class java.lang.NullPointerException: Cannot invoke "org.openqa.selenium.WebDriver.get(String)" because "this.driver" is null at pages.ClassPage.homepage(ClassPage.java:98) at stepDefinition.Classdetailpopup_SD.admin_is_on_manage_class_page_after_clicking_class_button_in_class(Classdetailpopup_SD.java:24) at ?.Admin is on ManageClass page after clicking class button in class(file:///C:/Users/amitf/eclipse-workspace/LMSHackathon_Phase2/src/test/resources/Features/Classdetailpopupwindow.feature:3) * Not displayable characters are replaced by '?'. 2 When Admin enters "<staffid>" which is not existing the table into the search box in class	FAILED	0.001 s
2	When Admin enters "<staffid>" which is not existing the table into the search box in class	SKIPPED	0.000 s
3	Then Displays empty details in the data table in class	SKIPPED	0.001 s

### Validate Search box function by entering existing class date

<b>FAILED</b>	<b>DURATION - 0.003 s</b>		<b>Steps</b> Total - 3 <b>Pass - 0</b> <b>Fail - 1</b> <b>Skip - 2</b>	
/ 1:38:50.558 PM // 1:38:50.561 PM /				
Class detail pop up window verification				

#	Step / Hook Details	Status	Duration
1	Given Admin is on ManageClass page after clicking class button in class  java.lang.NullPointerException: Cannot invoke "org.openqa.selenium.WebDriver.get(String)" because "this.driver" is null at pages.ClassPage.homepage(ClassPage.java:98) at stepDefinition.Classdetailspopup_SD.admin_is_on_manage_class_page_after_clicking_class_button_in_class(Classdetailspopup_SD.java:24) at ?.Admin is on ManageClass page after clicking class button in class(file:///C:/Users/amittf/eclipse-workspace/LMSHackathon_Phase2/src/test/resources/Features/Classdetailpopupwindow.feature:3) * Not displayable characters are replaced by '?'.	<b>FAILED</b>	0.002 s
2	When Admin enters "<classdate>" into of the the search box in class	<b>SKIPPED</b>	0.000 s
3	Then Displays entries with that the of the "<class date>" in class	<b>SKIPPED</b>	0.000 s

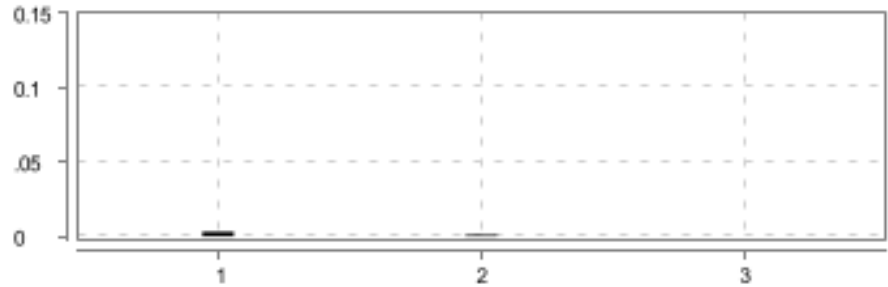

### Validate Search box function by entering invalid class date

<b>FAILED</b>	<b>DURATION - 0.007 s</b>		<b>Steps</b> Total - 3 <b>Pass - 0</b> <b>Fail - 1</b> <b>Skip - 2</b>	
/ 1:38:50.578 PM // 1:38:50.585 PM /				
Class detail pop up window verification				

#	Step / Hook Details	Status	Duration
1	Given Admin is on ManageClass page after clicking class button in class  java.lang.NullPointerException: Cannot invoke "org.openqa.selenium.WebDriver.get(String)" because "this.driver" is null at pages.ClassPage.homepage(ClassPage.java:98) at stepDefinition.Classdetailspopup_SD.admin_is_on_manage_class_page_after_clicking_class_button_in_class(Classdetailspopup_SD.java:24)	<b>FAILED</b>	0.004 s

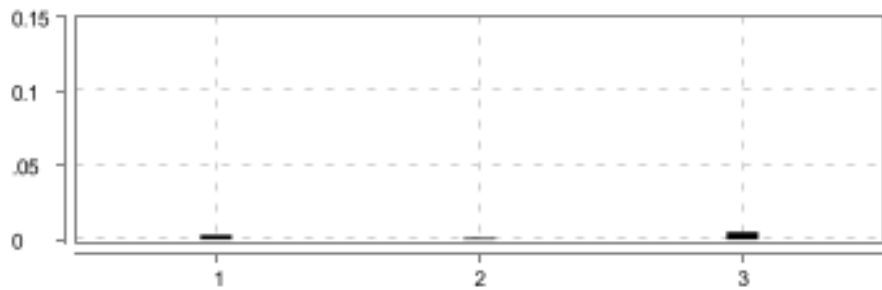

#	Step / Hook Details	Status	Duration
	at ?.Admin is on ManageClass page after clicking class button in class(file:///C:/Users/amitf/eclipse-workspace/LMSHackathon_Phase2/src/test/resources/Features/Classdetailpopupwindow.feature:3) * Not displayable characters are replaced by '?'. 2 When Admin enters invalid "<classdate"> into search box in class		
2	When Admin enters invalid "<classdate"> into search box in class	SKIPPED	0.001 s
3	Then Displays empty details in the data table in class	SKIPPED	0.001 s

### Validate Search box function by entering invalid class date

FAILED		DURATION - 0.018 s			Steps Total - 3 Pass - 0 Fail - 1 Skip - 2	
/ 1:38:50.603 PM // 1:38:50.621 PM /						
Class detail pop up window verification						

#	Step / Hook Details	Status	Duration
1	Given Admin is on ManageClass page after clicking class button in class java.lang.NullPointerException: Cannot invoke "org.openqa.selenium.WebDriver.get(String)" because "this.driver" is null at pages.ClassPage.homepage(ClassPage.java:98) at stepDefinition.Classdetailpopup_SD.admin_is_on_manage_class_page_after_clicking_class_button_in_class(Classdetailpopup_SD.java:24) at ?.Admin is on ManageClass page after clicking class button in class(file:///C:/Users/amitf/eclipse-workspace/LMSHackathon_Phase2/src/test/resources/Features/Classdetailpopupwindow.feature:3) * Not displayable characters are replaced by '?'. 2 When Admin enters invalid "<classdate"> into search box in class	FAILED	0.003 s
2	When Admin enters invalid "<classdate"> into search box in class	SKIPPED	0.001 s
3	Then Displays empty details in the data table in class	SKIPPED	0.000 s

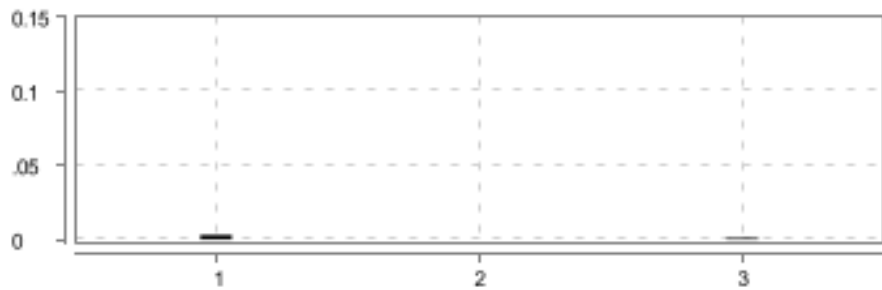

### Verify input fields in class details pop up window

<div>FAILED</div> <div>DURATION - 0.016 s</div>		<div></div>	<div>Steps</div> <div>Total - 3</div> <div>Pass - 0</div> <div>Fail - 1</div> <div>Skip - 2</div>	<div></div>
/ 1:38:50.658 PM // 1:38:50.674 PM /				
Class detail pop up window verification				

#	Step / Hook Details	Status	Duration
1	Given Admin is on ManageClass page after clicking class button in class <pre>java.lang.NullPointerException: Cannot invoke "org.openqa.selenium.WebDriver.get(String)" because "this.driver" is null     at pages.ClassPage.homepage(ClassPage.java:98)     at stepDefinition.Classdetailspopup_SD.admin_is_on_manage_class_page_after_clicking_class_button_in_class(Classdetailspopup_SD.java:24)     at ?.Admin is on ManageClass page after clicking class button in class(file:///C:/Users/amittf/eclipse-workspace/LMSHackathon_Phase2/src/test/resources/Features/Classdetailpopupwindow.feature:3)     * Not displayable characters are replaced by '?'. </pre>	FAILED	0.003 s
2	When Admin clicks +Add New Class button in class	SKIPPED	0.001 s
3	Then Admin should see a popup with heading "class details" and all "<fields>" in class <div> fields  Batch ID  No of Classes  Class Date  Class Topic  Staff Id  Class description  Comments  Notes  Recordings </div>	SKIPPED	0.005 s

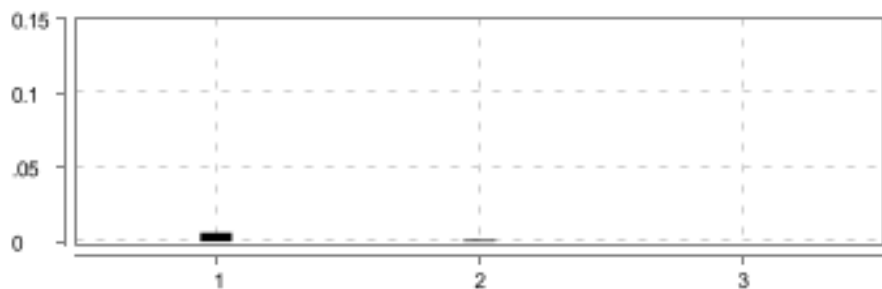

**Verify drop down list for Batch Id in class details popup window**



<div>FAILED</div> <div>DURATION - 0.004 s</div>		<div></div>	<div>Steps</div> <div>Total - 3</div> <div>Pass - 0</div> <div>Fail - 1</div> <div>Skip - 2</div>	<div></div>
/ 1:38:50.700 PM // 1:38:50.704 PM /				
Class detail pop up window verification				

#	Step / Hook Details	Status	Duration
1	Given Admin is on ManageClass page after clicking class button in class  java.lang.NullPointerException: Cannot invoke "org.openqa.selenium.WebDriver.get(String)" because "this.driver" is null at pages.ClassPage.homepage(ClassPage.java:98) at stepDefinition.Classdetailspopup_SD.admin_is_on_manage_class_page_after_clicking_class_button_in_class(Classdetailspopup_SD.java:24) at ?.Admin is on ManageClass page after clicking class button in class(file:///C:/Users/amittf/eclipse-workspace/LMSHackathon_Phase2/src/test/resources/Features/Classdetailpopupwindow.feature:3) * Not displayable characters are replaced by '?'.	<b>FAILED</b>	0.003 s
2	When Admin clicks +Add New Class button in class	<b>SKIPPED</b>	0.000 s
3	Then Admin should see dropdown list for Batch ID in class	<b>SKIPPED</b>	0.001 s

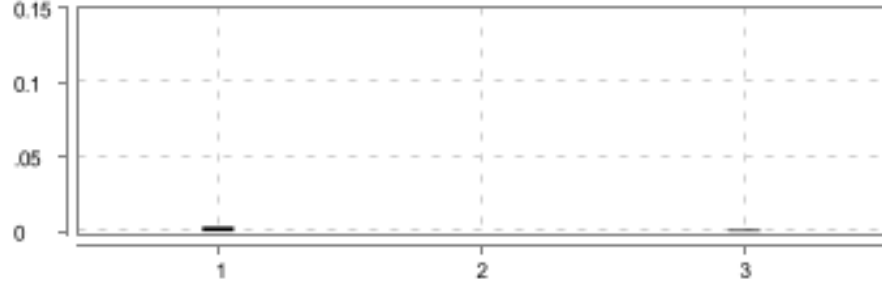

### Verify drop down list for Staff Id in class details popup window

<div>FAILED</div> <div>DURATION - 0.007 s</div>		<div></div>	<div>Steps</div> <div>Total - 3</div> <div>Pass - 0</div> <div>Fail - 1</div> <div>Skip - 2</div>	<div></div>
/ 1:38:50.721 PM // 1:38:50.728 PM /				
Class detail pop up window verification				

#	Step / Hook Details	Status	Duration
1	Given Admin is on ManageClass page after clicking class button in class  java.lang.NullPointerException: Cannot invoke "org.openqa.selenium.WebDriver.get(String)" because "this.driver" is null at pages.ClassPage.homepage(ClassPage.java:98) at stepDefinition.Classdetailspopup_SD.admin_is_on_manage_class_page_after_clicking_class_button_in_class(Classdetailspopup_SD.java:24)	<b>FAILED</b>	0.006 s

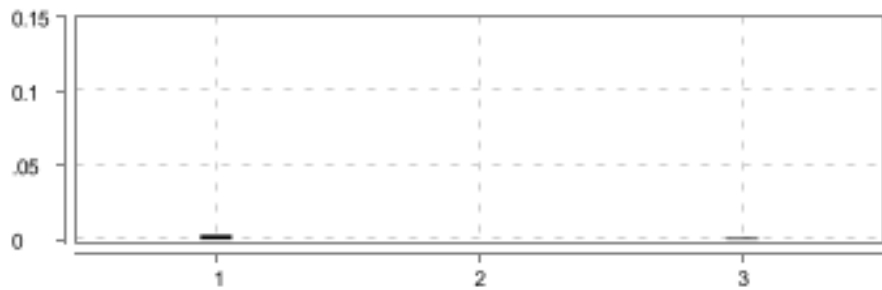

#	Step / Hook Details	Status	Duration
	at ?.Admin is on ManageClass page after clicking class button in class(file:///C:/Users/amittf/eclipse-workspace/LMSHackathon_Phase2/src/test/resources/Features/Classdetailpopupwindow.feature:3) * Not displayable characters are replaced by '?'. 2 When Admin clicks +Add New Class button in class		
2	When Admin clicks +Add New Class button in class	SKIPPED	0.001 s
3	Then Admin should see dropdown list for Staff ID in class	SKIPPED	0.000 s

### Verify calendar icon in class date in class details popup window

FAILED	DURATION - 0.004 s		Steps Total - 3 Pass - 0 Fail - 1 Skip - 2	
/ 1:38:50.745 PM // 1:38:50.749 PM /				
Class detail pop up window verification				

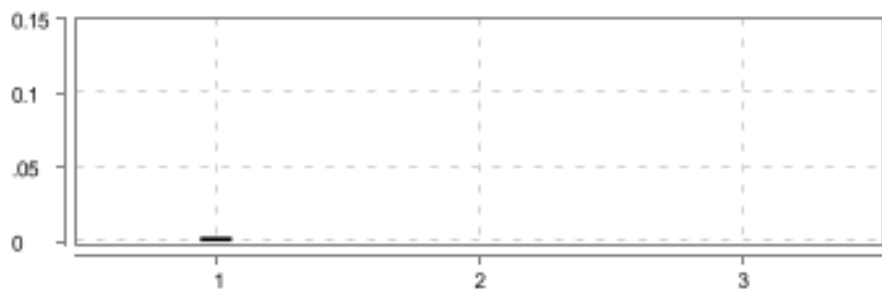

#	Step / Hook Details	Status	Duration
1	Given Admin is on ManageClass page after clicking class button in class java.lang.NullPointerException: Cannot invoke "org.openqa.selenium.WebDriver.get(String)" because "this.driver" is null at pages.ClassPage.homepage(ClassPage.java:98) at stepDefinition.Classdetailpopup_SD.admin_is_on_manage_class_page_after_clicking_class_button_in_class(Classdetailpopup_SD.java:24) at ?.Admin is on ManageClass page after clicking class button in class(file:///C:/Users/amittf/eclipse-workspace/LMSHackathon_Phase2/src/test/resources/Features/Classdetailpopupwindow.feature:3) * Not displayable characters are replaced by '?'. 2 When Admin clicks +Add New Class button in class	FAILED	0.003 s
2	When Admin clicks +Add New Class button in class	SKIPPED	0.000 s
3	Then Admin should see calendar icon for class date in class	SKIPPED	0.001 s

### Verify save button is present

<div>FAILED</div> <div>DURATION - 0.005 s</div>		<div></div>	<div>Steps</div> <div>Total - 3</div> <div>Pass - 0</div> <div>Fail - 1</div> <div>Skip - 2</div>	<div></div>
/ 1:38:50.767 PM // 1:38:50.772 PM /				
Class detail pop up window verification				

#	Step / Hook Details	Status	Duration
1	Given Admin is on ManageClass page after clicking class button in class  java.lang.NullPointerException: Cannot invoke "org.openqa.selenium.WebDriver.get(String)" because "this.driver" is null at pages.ClassPage.homepage(ClassPage.java:98) at stepDefinition.Classdetailspopup_SD.admin_is_on_manage_class_page_after_clicking_class_button_in_class(Classdetailspopup_SD.java:24) at ?.Admin is on ManageClass page after clicking class button in class(file:///C:/Users/amittf/eclipse-workspace/LMSHackathon_Phase2/src/test/resources/Features/Classdetailpopupwindow.feature:3) * Not displayable characters are replaced by '?'.	FAILED	0.003 s
2	When Admin clicks +Add New Class button in class	SKIPPED	0.000 s
3	Then Admin should see save button in the class detail popup window in class	SKIPPED	0.001 s

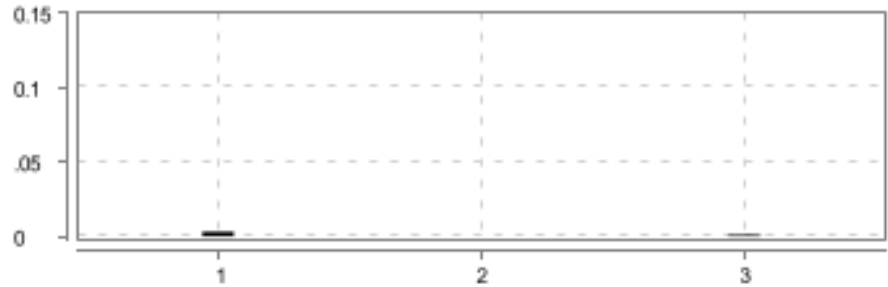

### Verify cancel button is present

<div>FAILED</div> <div>DURATION - 0.004 s</div>			<div>Steps</div> <div>Total - 3</div> <div>Pass - 0</div> <div>Fail - 1</div> <div>Skip - 2</div>	
/ 1:38:50.797 PM // 1:38:50.801 PM /				
Class detail pop up window verification				

#	Step / Hook Details	Status	Duration
1	Given Admin is on ManageClass page after clicking class button in class  java.lang.NullPointerException: Cannot invoke "org.openqa.selenium.WebDriver.get(String)" because "this.driver" is null at pages.ClassPage.homepage(ClassPage.java:98) at stepDefinition.Classdetailspopup_SD.admin_is_on_manage_class_page_after_clicking_class_button_in_class(Classdetailspopup_SD.java:24)	FAILED	0.003 s


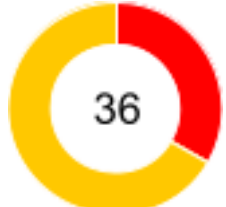
#	Step / Hook Details	Status	Duration
	at ?.Admin is on ManageClass page after clicking class button in class(file:///C:/Users/amittf/eclipse-workspace/LMSHackathon_Phase2/src/test/resources/Features/Classdetailpopupwindow.feature:3) * Not displayable characters are replaced by '?'. 2 When Admin clicks +Add New Class button in class		
2	When Admin clicks +Add New Class button in class	SKIPPED	0.000 s
3	Then Admin should see cancel button in the class detail popup window in class	SKIPPED	0.000 s

### Verify close button in class details popup window

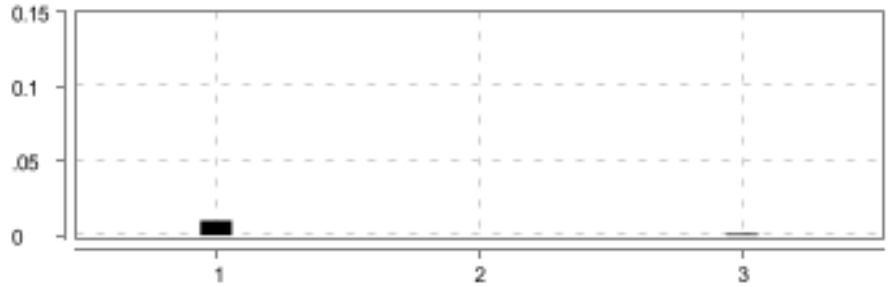

FAILED		DURATION - 0.005 s			Steps Total - 3 Pass - 0 Fail - 1 Skip - 2	
/ 1:38:50.829 PM // 1:38:50.834 PM /						
Class detail pop up window verification						

#	Step / Hook Details	Status	Duration
1	Given Admin is on ManageClass page after clicking class button in class java.lang.NullPointerException: Cannot invoke "org.openqa.selenium.WebDriver.get(String)" because "this.driver" is null at pages.ClassPage.homepage(ClassPage.java:98) at stepDefinition.Classdetailpopup_SD.admin_is_on_manage_class_page_after_clicking_class_button_in_class(Classdetailpopup_SD.java:24) at ?.Admin is on ManageClass page after clicking class button in class(file:///C:/Users/amittf/eclipse-workspace/LMSHackathon_Phase2/src/test/resources/Features/Classdetailpopupwindow.feature:3) * Not displayable characters are replaced by '?'. 2 When Admin clicks +Add New Class button in class	FAILED	0.003 s
2	When Admin clicks +Add New Class button in class	SKIPPED	0.000 s
3	Then Admin should see close button on the class details popup window in class	SKIPPED	0.001 s

### Delete Attendance Validation

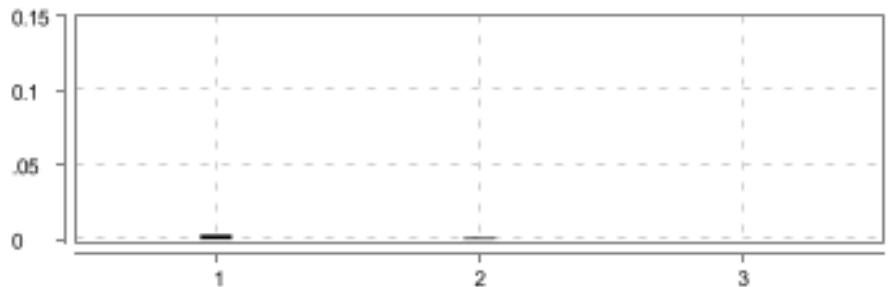
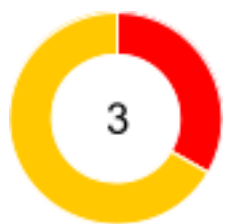
FAILED	DURATION - 0.310 s	Scenarios Total - 12 Pass - 0 Fail - 12 Skip - 0		Steps Total - 36 Pass - 0 Fail - 12 Skip - 24	
/ 1:38:50.870 PM // 1:38:51.180 PM /					

### Verify Delete attendance alert

<b>FAILED</b>	<b>DURATION - 0.016 s</b>		<b>Steps</b> Total - 3 Pass - 0 Fail - 1 Skip - 2	
/ 1:38:50.870 PM // 1:38:50.886 PM /				
Delete Attendance Validation				

#	Step / Hook Details	Status	Duration
1	Given Admin is on the manage attendance page in attendance <pre>java.lang.NullPointerException: Cannot invoke "org.openqa.selenium.WebDriver.get(String)" because "this.driver" is null     at pages.DeleteAttendancePage.homepage(DeleteAttendancePage.java:80)     at stepDefinition.DeleteAttendance_SD.admin_is_on_the_manage_attendance_page_in_attendance(DeleteAttendance_SD.java:20)     at ?.Admin is on the manage attendance page in attendance(file:///C:/Users/amitt/eclipse-workspace/LMSHackathon_Phase2/src/test/resources/Features/DeleteAttendance.feature:4)     * Not displayable characters are replaced by '?'. </pre>	FAILED	0.010 s
2	When Admin clicks the delete button in data table row level in attendance	SKIPPED	0.000 s
3	Then Admin should see alert message in attendance	SKIPPED	0.001 s

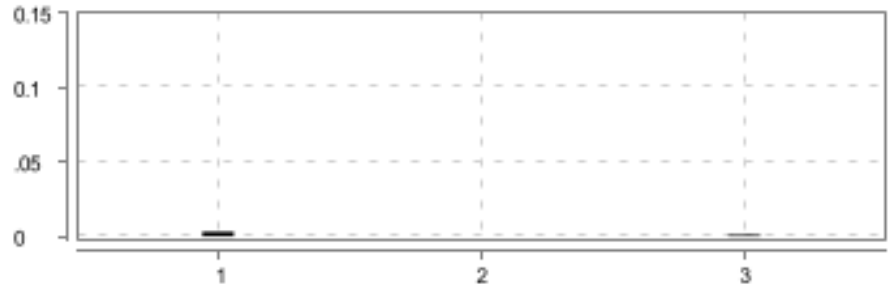

### Verify accept enabled in alert

<b>FAILED</b>	<b>DURATION - 0.004 s</b>		<b>Steps</b> Total - 3 Pass - 0 Fail - 1 Skip - 2	
/ 1:38:50.910 PM // 1:38:50.914 PM /				
Delete Attendance Validation				

#	Step / Hook Details	Status	Duration
1	Given Admin is on the manage attendance page in attendance <pre>java.lang.NullPointerException: Cannot invoke "org.openqa.selenium.WebDriver.get(String)" because "this.driver" is null     at pages.DeleteAttendancePage.homepage(DeleteAttendancePage.java:80)     at stepDefinition.DeleteAttendance_SD.admin_is_on_the_manage_attendance_page_in_attendance(DeleteAttendance_SD.java:20) </pre>	FAILED	0.003 s

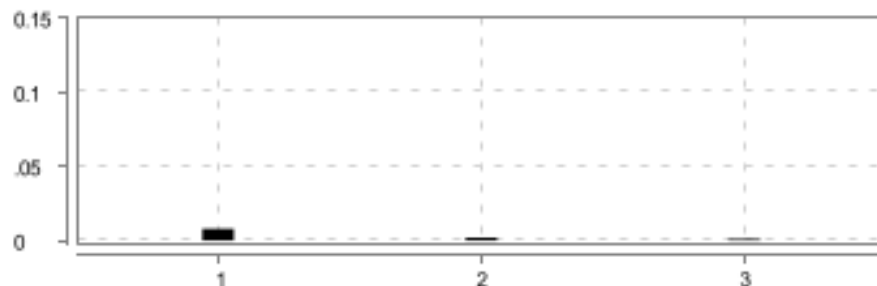

#	Step / Hook Details	Status	Duration
	at ?.Admin is on the manage attendance page in attendance(file:///C:/Users/amittf/eclipse-workspace/LMSHackathon_Phase2/src/test/resources/Features/DeleteAttendance.feature:9) * Not displayable characters are replaced by '?'. 2 When Admin clicks the delete button in data table row level in attendance		
2	When Admin clicks the delete button in data table row level in attendance	SKIPPED	0.001 s
3	Then Alert should have a "yes" button to accept in attendance	SKIPPED	0.000 s

### Verify reject enabled in alert

<div><div>FAILED</div><div>DURATION - 0.006 s</div></div>			<div>Steps</div> <div>Total - 3</div> <div>Pass - 0</div> <div>Fail - 1</div> <div>Skip - 2</div>	
/ 1:38:50.938 PM // 1:38:50.944 PM /				
Delete Attendance Validation				

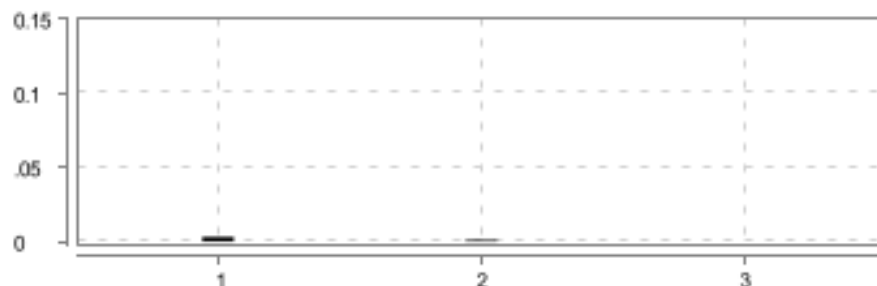

#	Step / Hook Details	Status	Duration
1	Given Admin is on the manage attendance page in attendance java.lang.NullPointerException: Cannot invoke "org.openqa.selenium.WebDriver.get(String)" because "this.driver" is null at pages.DeleteAttendancePage.homepage(DeleteAttendancePage.java:80) at stepDefinition.DeleteAttendance_SD.admin_is_on_the_manage_attendance_page_in_attendance(DeleteAttendance_SD.java:20) at ?.Admin is on the manage attendance page in attendance(file:///C:/Users/amittf/eclipse-workspace/LMSHackathon_Phase2/src/test/resources/Features/DeleteAttendance.feature:14) * Not displayable characters are replaced by '?'. 2 When Admin clicks the delete button in data table row level in attendance	FAILED	0.003 s
2	When Admin clicks the delete button in data table row level in attendance	SKIPPED	0.000 s
3	Then Alert should have a "No" button to reject in attendance	SKIPPED	0.001 s

### Validate accept in alert

<div>FAILED</div> <div>DURATION - 0.014 s</div>			<div>Steps</div> <div>Total - 3</div> <div>Pass - 0</div> <div>Fail - 1</div> <div>Skip - 2</div>	
/ 1:38:50.960 PM // 1:38:50.974 PM /				
Delete Attendance Validation				

#	Step / Hook Details	Status	Duration
1	Given Admin is in delete alert after clicking on delete button in attendance <pre>java.lang.NullPointerException: Cannot invoke "org.openqa.selenium.WebDriver.get(String)" because "this.driver" is null     at pages.DeleteAttendancePage.homepage(DeleteAttendancePage.java:80)     at stepDefinition.DeleteAttendance_SD.admin_is_in_delete_alert_after_clicking_on_delete_button_in_attendance(DeleteAttendance_SD.java:49)     at ?.Admin is in delete alert after clicking on delete button in attendance(file:///C:/Users/amitf/eclipse-workspace/LMSHackathon_Phase2/src/test/resources/Features/DeleteAttendance.feature:19)     * Not displayable characters are replaced by '?'. </pre>	FAILED	0.008 s
2	When Admin clicks the yes button in attendance	SKIPPED	0.002 s
3	Then Success message and selected attendance details are deleted from the data table in attendance	SKIPPED	0.001 s

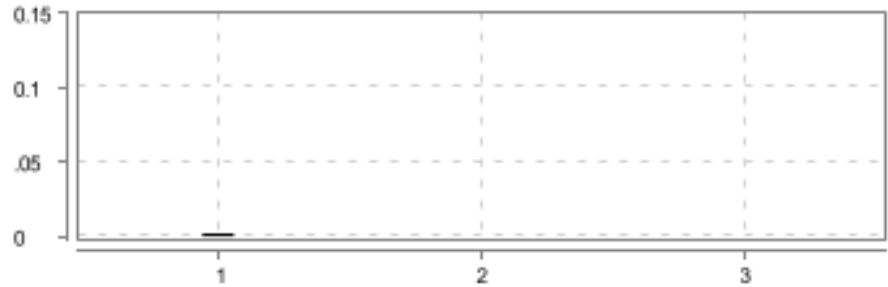

### Validate reject in alert

<div>FAILED</div> <div>DURATION - 0.004 s</div>		<div></div>	<div>Steps</div> <div>Total - 3</div> <div>Pass - 0</div> <div>Fail - 1</div> <div>Skip - 2</div>	<div></div>
<div>/ 1:38:50.999 PM // 1:38:51.003 PM /</div>				
<div>Delete Attendance Validation</div>				

#	Step / Hook Details	Status	Duration
1	Given Admin is in delete alert after clicking on delete button in attendance <pre>java.lang.NullPointerException: Cannot invoke "org.openqa.selenium.WebDriver.get(String)" because "this.driver" is null     at pages.DeleteAttendancePage.homepage(DeleteAttendancePage.java:80)     at stepDefinition.DeleteAttendance_SD.admin_is_in_delete_alert_after_clicking_on_delete_button_in_attendance(DeleteAttendance_SD.java:49) </pre>	FAILED	0.003 s

#	Step / Hook Details	Status	Duration
	at ?.Admin is in delete alert after clicking on delete button in attendance(file:///C:/Users/amitf/eclipse-workspace/LMSHackathon_Phase2/src/test/resources/Features/DeleteAttendance.feature:24) * Not displayable characters are replaced by '?'. 2 When Admin clicks the no button in attendance		
2	When Admin clicks the no button in attendance	SKIPPED	0.001 s
3	Then Redirected attendance page and selected attendance details are not deleted from the data table in attendance	SKIPPED	0.000 s

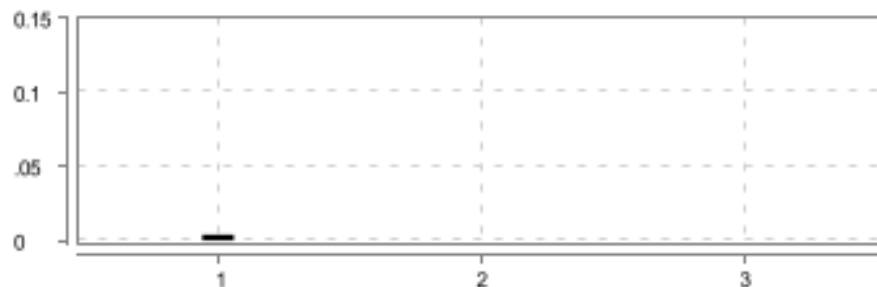

### Verify delete multiple class button is enabled

FAILED		DURATION - 0.004 s			Steps Total - 3 Pass - 0 Fail - 1 Skip - 2	
/ 1:38:51.020 PM // 1:38:51.024 PM /						
Delete Attendance Validation						

#	Step / Hook Details	Status	Duration
1	Given Admin is on the manage attendance page in attendance java.lang.NullPointerException: Cannot invoke "org.openqa.selenium.WebDriver.get(String)" because "this.driver" is null at pages.DeleteAttendancePage.homepage(DeleteAttendancePage.java:80) at stepDefinition.DeleteAttendance_SD.admin_is_on_the_manage_attendance_page_in_attendance(DeleteAttendance_SD.java:20) at ?.Admin is on the manage attendance page in attendance(file:///C:/Users/amitf/eclipse-workspace/LMSHackathon_Phase2/src/test/resources/Features/DeleteAttendance.feature:28) * Not displayable characters are replaced by '?'. 2 When Admin clicks single row level check box in the data table in attendance	FAILED	0.002 s
2	When Admin clicks single row level check box in the data table in attendance	SKIPPED	0.000 s
3	Then Admin should see delete icon below the header is enabled in attendance	SKIPPED	0.000 s

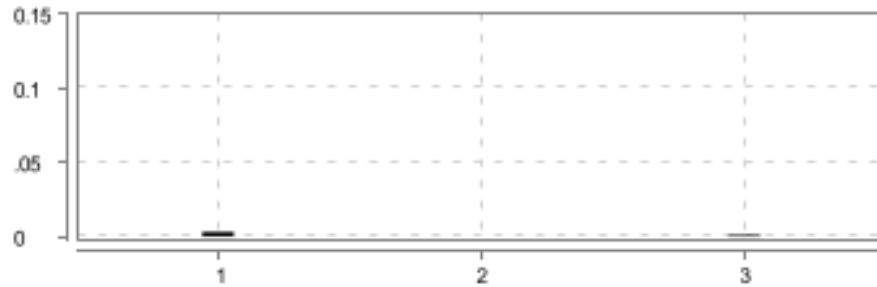

### verify tick mark is visible after clicking on check box for single data



<div>FAILED</div> <div>DURATION - 0.005 s</div>			<div>Steps</div> <div>Total - 3</div> <div>Pass - 0</div> <div>Fail - 1</div> <div>Skip - 2</div>	
/ 1:38:51.048 PM // 1:38:51.053 PM /				
Delete Attendance Validation				

#	Step / Hook Details	Status	Duration
1	Given Admin is on the manage attendance page in attendance <pre>java.lang.NullPointerException: Cannot invoke "org.openqa.selenium.WebDriver.get(String)" because "this.driver" is null at pages.DeleteAttendancePage.homepage(DeleteAttendancePage.java:80) at stepDefinition.DeleteAttendance_SD.admin_is_on_the_manage_attendance_page_in_attendance(DeleteAttendance_SD.java:20) at ?.Admin is on the manage attendance page in attendance(file:///C:/Users/amitf/eclipse-workspace/LMSHackathon_Phase2/src/test/resources/Features/DeleteAttendance.feature:33) * Not displayable characters are replaced by '?'. </pre>	FAILED	0.004 s
2	When Admin clicks single row level check box in the data table in attendance	SKIPPED	0.000 s
3	Then Admin should see tick mark in check box in attendance	SKIPPED	0.000 s

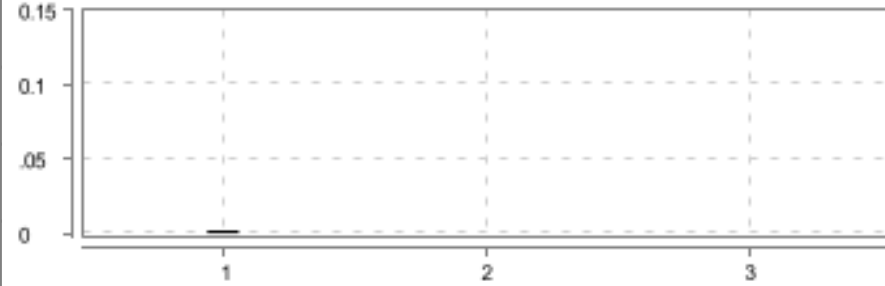

### verify admin able to click multiple check box

<div>FAILED</div> <div>DURATION - 0.004 s</div>			<div>Steps</div> <div>Total - 3</div> <div>Pass - 0</div> <div>Fail - 1</div> <div>Skip - 2</div>	
/ 1:38:51.069 PM // 1:38:51.073 PM /				
Delete Attendance Validation				

#	Step / Hook Details	Status	Duration
1	Given Admin is on the manage attendance page in attendance <pre>java.lang.NullPointerException: Cannot invoke "org.openqa.selenium.WebDriver.get(String)" because "this.driver" is null at pages.DeleteAttendancePage.homepage(DeleteAttendancePage.java:80) at stepDefinition.DeleteAttendance_SD.admin_is_on_the_manage_attendance_page_in_attendance(DeleteAttendance_SD.java:20) at ?.Admin is on the manage attendance page in attendance(file:///C:/Users/amitf/eclipse-workspace/LMSHackathon_Phase2/src/test/resources/Features/DeleteAttendance.feature:38) </pre>	FAILED	0.003 s

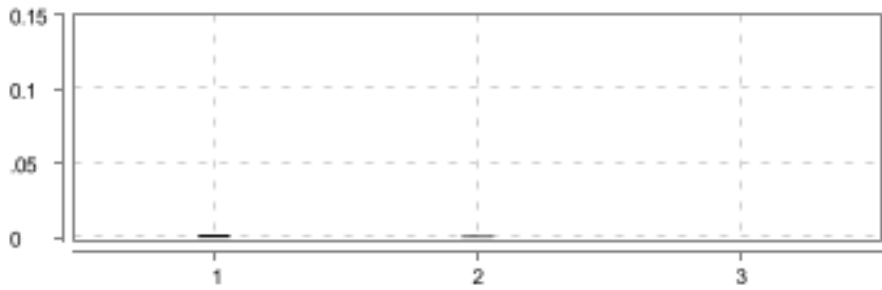

#	Step / Hook Details	Status	Duration
	* Not displayable characters are replaced by '?'. When Admin clicks multiple row level check box in the data table in attendance		
2	When Admin clicks multiple row level check box in the data table in attendance	SKIPPED	0.000 s
3	Then Admin should see tick mark in check box of the selected rows in attendance	SKIPPED	0.001 s

### Verify accept alert in delete multiple attendance by selecting single checkbox

<div>FAILED</div> <div>DURATION - 0.003 s</div>			<div>Steps</div> <div>Total - 3</div> <div>Pass - 0</div> <div>Fail - 1</div> <div>Skip - 2</div>	
/ 1:38:51.108 PM // 1:38:51.111 PM /				
Delete Attendance Validation				

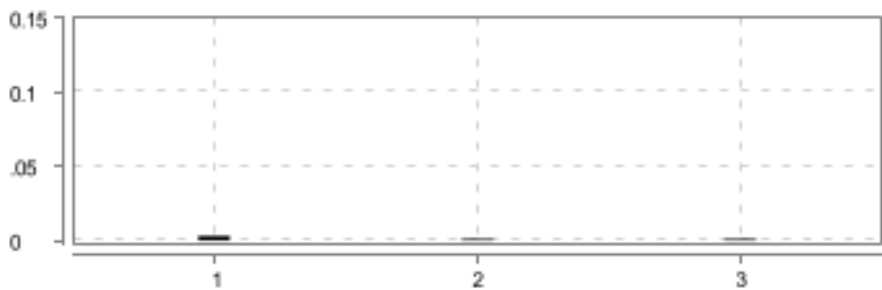

#	Step / Hook Details	Status	Duration
1	Given Admin is in delete alert after clicks delete button under header after selecting the check box in attendance <pre>java.lang.NullPointerException: Cannot invoke "org.openqa.selenium.SearchContext.findElements(org.openqa.selenium.By)" because "this.searchContext" is null     at org.openqa.selenium.support.pagefactory.DefaultElementLocator.findElements(DefaultElementLocator.java:83)     at org.openqa.selenium.support.pagefactory.internal.LocatingElementListHandler.invoke(LocatingElementListHandler.java:36)     at jdk.proxy2/jdk.proxy2.\$Proxy24.iterator(Unknown Source)     at pages.DeleteAttendancePage.clickcheckbox(DeleteAttendancePage.java:151)     at stepDefinition.DeleteAttendance_SD.admin_is_in_delete_alert_after_clicks_delete_button_under_header_after_selecting_the_check_box_in_attendance(DeleteAttendance_SD.java:116)     at ?.Admin is in delete alert after clicks delete button under header after selecting the check box in attendance(file:///C:/Users/amitf/eclipse-workspace/LMSHackathon_Phase2/src/test/resources/Features/DeleteAttendance.feature:43)</pre> * Not displayable characters are replaced by '?'.	FAILED	0.002 s
2	When Admin clicks the yes button in attendance	SKIPPED	0.000 s
3	Then Success message and selected attendance details are deleted from the data table in attendance	SKIPPED	0.000 s

### Verify reject alert in delete multiple attendance by selecting single checkbox

<b>FAILED</b>	<b>DURATION - 0.004 s</b>		<b>Steps</b> Total - 3 Pass - 0 Fail - 1 Skip - 2	
/ 1:38:51.128 PM // 1:38:51.132 PM /				
Delete Attendance Validation				

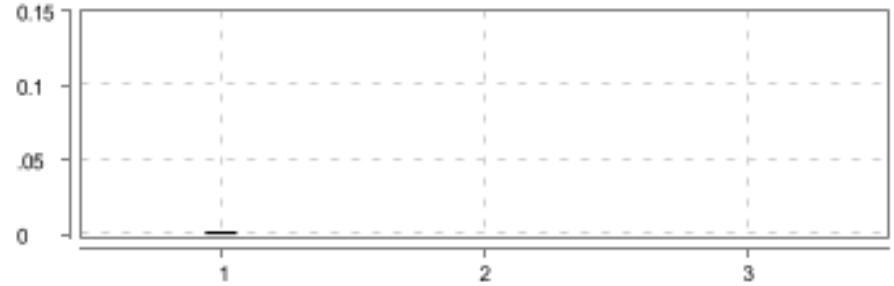

#	Step / Hook Details	Status	Duration
1	Given Admin is in delete alert after clicks delete button under header after selecting the check box in attendance <pre> java.lang.NullPointerException: Cannot invoke "org.openqa.selenium.SearchContext.findElements(org.openqa.selenium.By)" because "this.searchContext" is null     at org.openqa.selenium.support.pagefactory.DefaultElementLocator.findElements(DefaultElementLocator.java:83)     at org.openqa.selenium.support.pagefactory.internal.LocatingElementListHandler.invoke(LocatingElementListHandler.java:36)     at jdk.proxy2/jdk.proxy2.\$Proxy24.iterator(Unknown Source)     at pages.DeleteAttendancePage.clickcheckbox(DeleteAttendancePage.java:151)     at stepDefinition.DeleteAttendance_SD.admin_is_in_delete_alert_after_clicks_delete_button_under_header_after_selecting_the_check_box_in_attendance(DeleteAttendance_SD.java:116)     at ?.Admin is in delete alert after clicks delete button under header after selecting the check box in attendance(file:///C:/Users/amittf/eclipse-workspace/LMSHackathon_Phase2/src/test/resources/Features/DeleteAttendance.feature:48)     * Not displayable characters are replaced by '?'. </pre>	FAILED	0.002 s
2	When Admin clicks the no button in attendance	SKIPPED	0.001 s
3	Then Redirected attendance page and selected attendance details are not deleted from the data table in attendance	SKIPPED	0.000 s

### Verify accept alert in delete multiple attendance by selecting multiple checkbox

<b>FAILED</b>	<b>DURATION - 0.005 s</b>		<b>Steps</b> Total - 3 Pass - 0 Fail - 1 Skip - 2	
/ 1:38:51.152 PM // 1:38:51.157 PM /				
Delete Attendance Validation				

#	Step / Hook Details	Status	Duration
1	<p>Given Admin is in delete alert after clicks delete button under header after selecting multiple the check boxes in attendance</p> <pre> java.lang.NullPointerException: Cannot invoke "org.openqa.selenium.SearchContext.findElement(org.openqa.selenium.By)" because "this.searchContext" is null     at org.openqa.selenium.support.pagefactory.DefaultElementLocator.findElement(DefaultElementLocator.java:68)     at org.openqa.selenium.support.pagefactory.internal.LocatingElementHandler.invoke(LocatingElementHandler.java:38)     at jdk.proxy2/jdk.proxy2.\$Proxy23.click(Unknown Source)     at pages.DeleteAttendancePage.clickmulticheckbox(DeleteAttendancePage.java:143)     at stepDefinition.DeleteAttendance_SD. admin_is_in_delete_alert_after_clicks_delete_button_under_header_after_selecting_multiple_the_check_boxes_in_attendance(DeleteAttendance_SD.java:123)     at ?.Admin is in delete alert after clicks delete button under header after selecting multiple the check boxes in attendance(file:///C:/Users/amittf/eclipse-workspace/LMSHackathon_Phase2/src/test/resources/Features/DeleteAttendance.feature:53) * Not displayable characters are replaced by '?'. </pre>	FAILED	0.003 s
2	When Admin clicks the yes button in attendance	SKIPPED	0.001 s
3	Then Success message and selected attendance details are deleted from the data table in attendance	SKIPPED	0.001 s

### Verify reject alert in delete multiple attendance by selecting multiple checkbox

<b>FAILED</b> DURATION - 0.002 s / 1:38:51.178 PM // 1:38:51.180 PM / Delete Attendance Validation		Steps Total - 3 Pass - 0 Fail - 1 Skip - 2	
---	---	--	---

#	Step / Hook Details	Status	Duration
1	<p>Given Admin is in delete alert after clicks delete button under header after selecting multiple the check boxes in attendance</p> <pre> java.lang.NullPointerException: Cannot invoke "org.openqa.selenium.SearchContext.findElement(org.openqa.selenium.By)" because "this.searchContext" is null     at org.openqa.selenium.support.pagefactory.DefaultElementLocator.findElement(DefaultElementLocator.java:68)     at org.openqa.selenium.support.pagefactory.internal.LocatingElementHandler.invoke(LocatingElementHandler.java:38)     at jdk.proxy2/jdk.proxy2.\$Proxy23.click(Unknown Source)     at pages.DeleteAttendancePage.clickmulticheckbox(DeleteAttendancePage.java:143)     at stepDefinition.DeleteAttendance_SD. admin_is_in_delete_alert_after_clicks_delete_button_under_header_after_selecting_multiple_the_check_boxes_in_attendance(DeleteAttendance_SD.java:123)     at ?.Admin is in delete alert after clicks delete button under header after selecting multiple the check boxes in attendance(file:///C:/Users/ </pre>	FAILED	0.002 s

#	Step / Hook Details	Status	Duration
	amitf/eclipse-workspace/LMSHackathon_Phase2/src/test/resources/Features/DeleteAttendance.feature:58) * Not displayable characters are replaced by '?'. amitf/eclipse-workspace/LMSHackathon_Phase2/src/test/resources/Features/DeleteAttendance.feature:58)		
2	When Admin clicks the no button in attendance	SKIPPED	0.000 s
3	Then Redirected attendance page and selected attendance details are not deleted from the data table in attendance	SKIPPED	0.000 s