



MOBILE
SALES



Mobile Model

All

Payment Method

All

Brand

All

MTD

Same Period Last
Year

January

February

March

April

May

June

July

August

September

October

November

December


Total Sales

769M



Total Quantity

19K



Transactions

4K

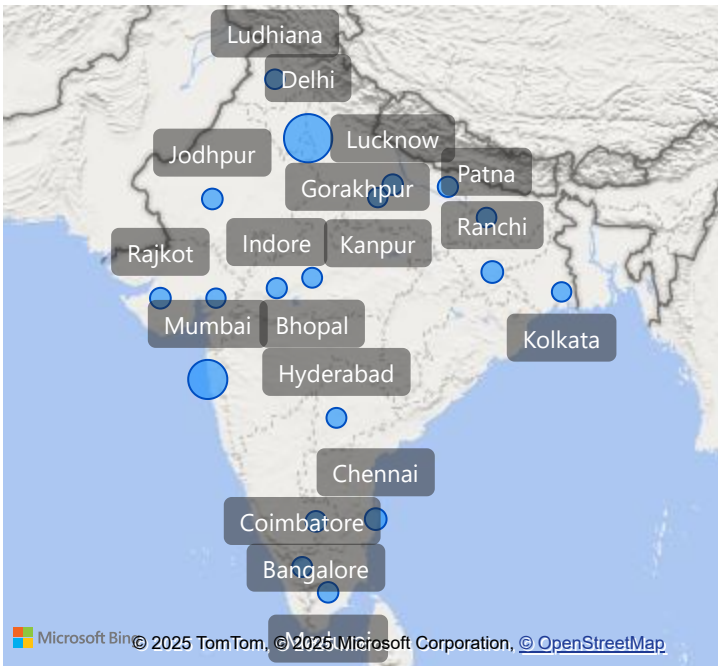


Average

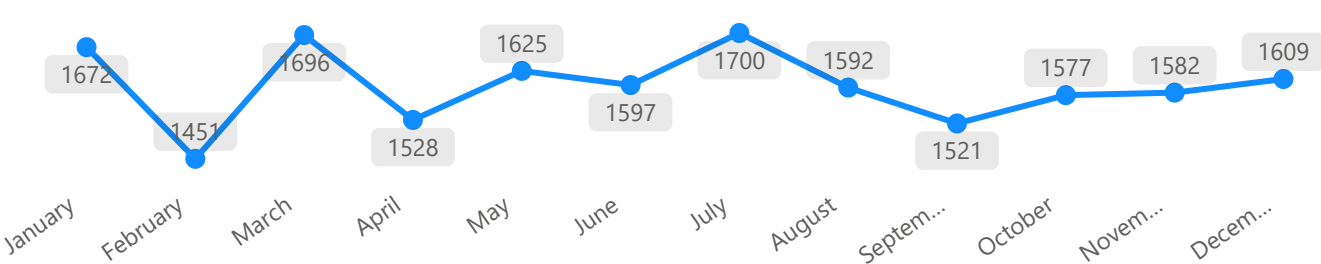
4K



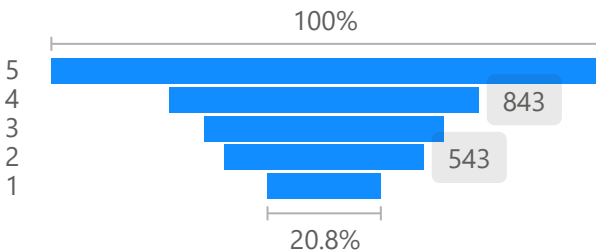
Total_Sale by City



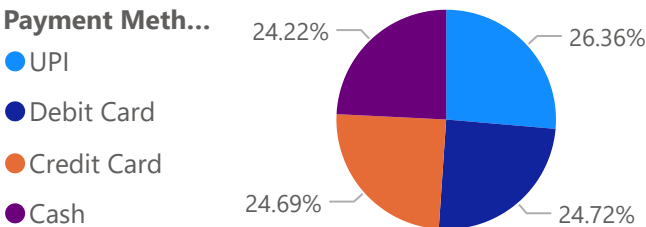
Total_Quantiry by Month



Count of Cust_Ratings by Customer
Ratings

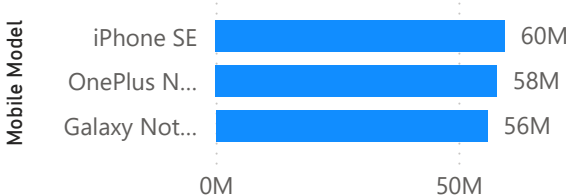


Transactions by Payment Method



Brand	Total_Sale	Total_Quantiry	Transactions
Apple	16,16,15,729.97	3932	783
OnePlus	15,37,19,438.84	3830	768
Samsung	16,00,38,054.50	3923	775
Vivo	15,00,78,427.83	3801	766
Xiaomi	14,37,53,336.83	3664	743

Total_Sale by Mobile Model



Total_Sale by Day Name

