

# Sample Superstore Dashboard



Sales

\$2.30M

Profit

\$0.29M

count of Order ID

5,009

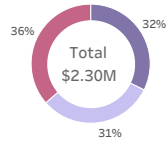
Profit Ratio

12.47%

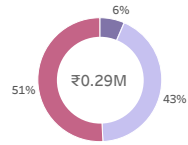
Avg. Discount

15.62%

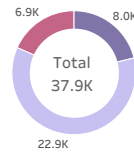
Sales by Category



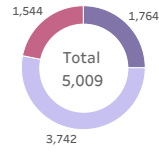
Profits by Category



Quantity Ordered per Category



#of Orders per Category



Reset



Segment

All

Ship Mode

All

State

All

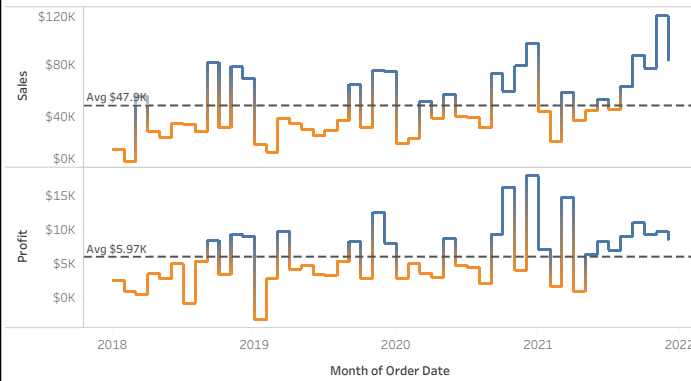
Region

All

Year of order date

2018

Sales and Profits Trend over the years



Current Year Sales Vs Previous Year Sales

