



MOBILE SALES



Mobile Model

All

Payment Method

All

Brand

All

MTD report

SAMEPERIODLASTYEAR

Month

January

February

March

April

May

June

July

August

September

October

November


December

Total_Sales

769M

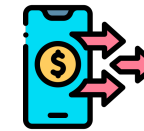
total_quantity

19K



Total_Transactions

4K

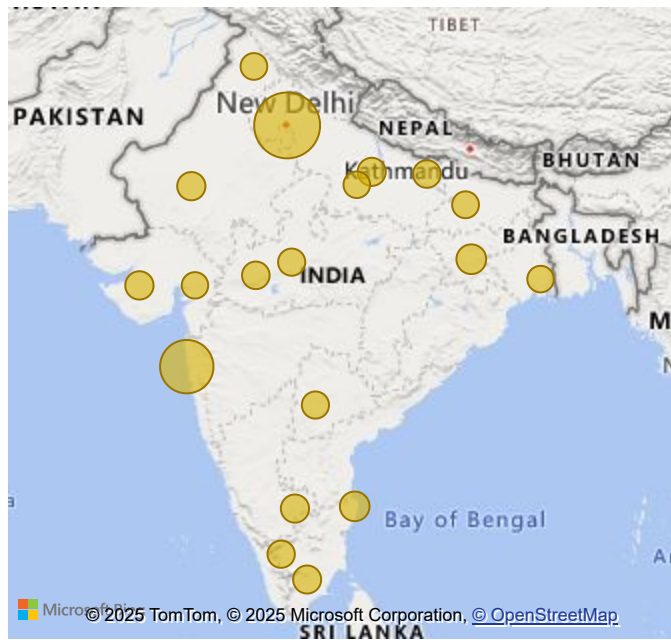


Average_Price

40.11K

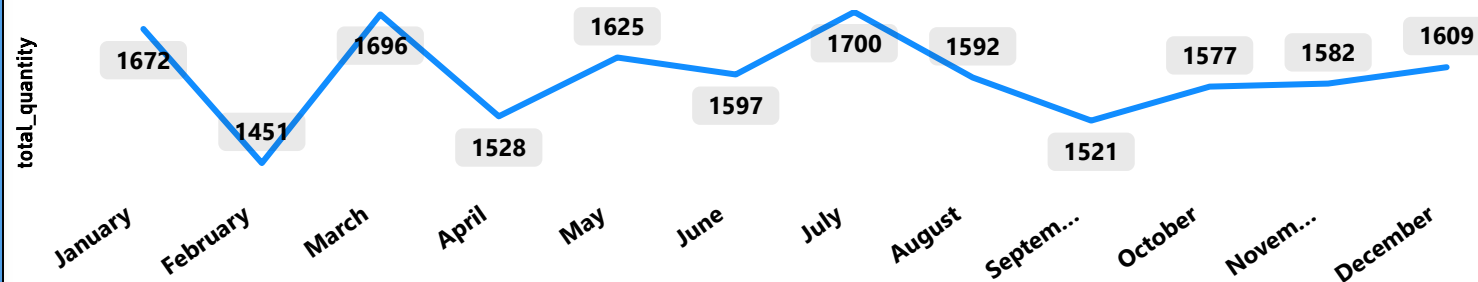


Total_Sales by City

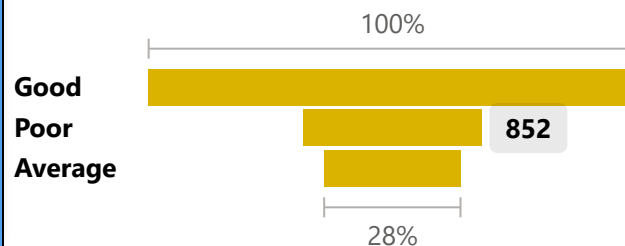


Brand	Total_Sales	Total_Transactions
Apple	161,615,730	783
Samsung	160,038,055	775
OnePlus	153,719,439	768
Vivo	150,078,428	766
Xiaomi	143,753,337	743
Total	769,204,988	3835

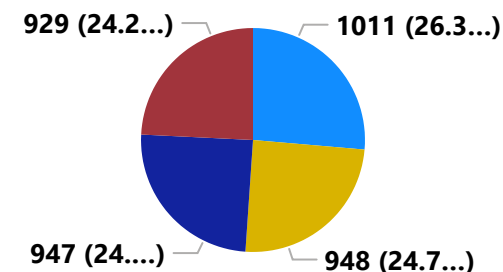
total_quantity by Month



Count of Customer Ratings by Rating_status



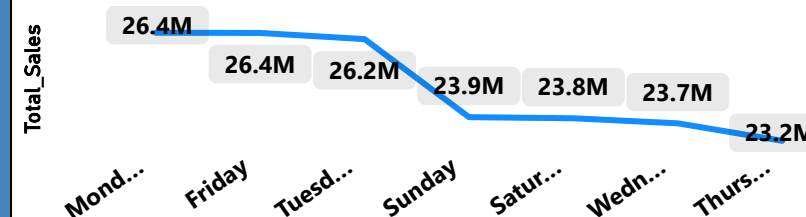
Total_Transactions by Payment Method



Total_Sales by Mobile Model



Total_Sales by Day Name



Dashboard

SAMEPERIODL
ASTYEAR

January

February

March

April

May

June

July

August

September

October

November

December

MOBILE SALES
DASHBOARD



Mobile Models

All

Payment_Method

All

2024



Total_Sales

195M

total_quantity

5K



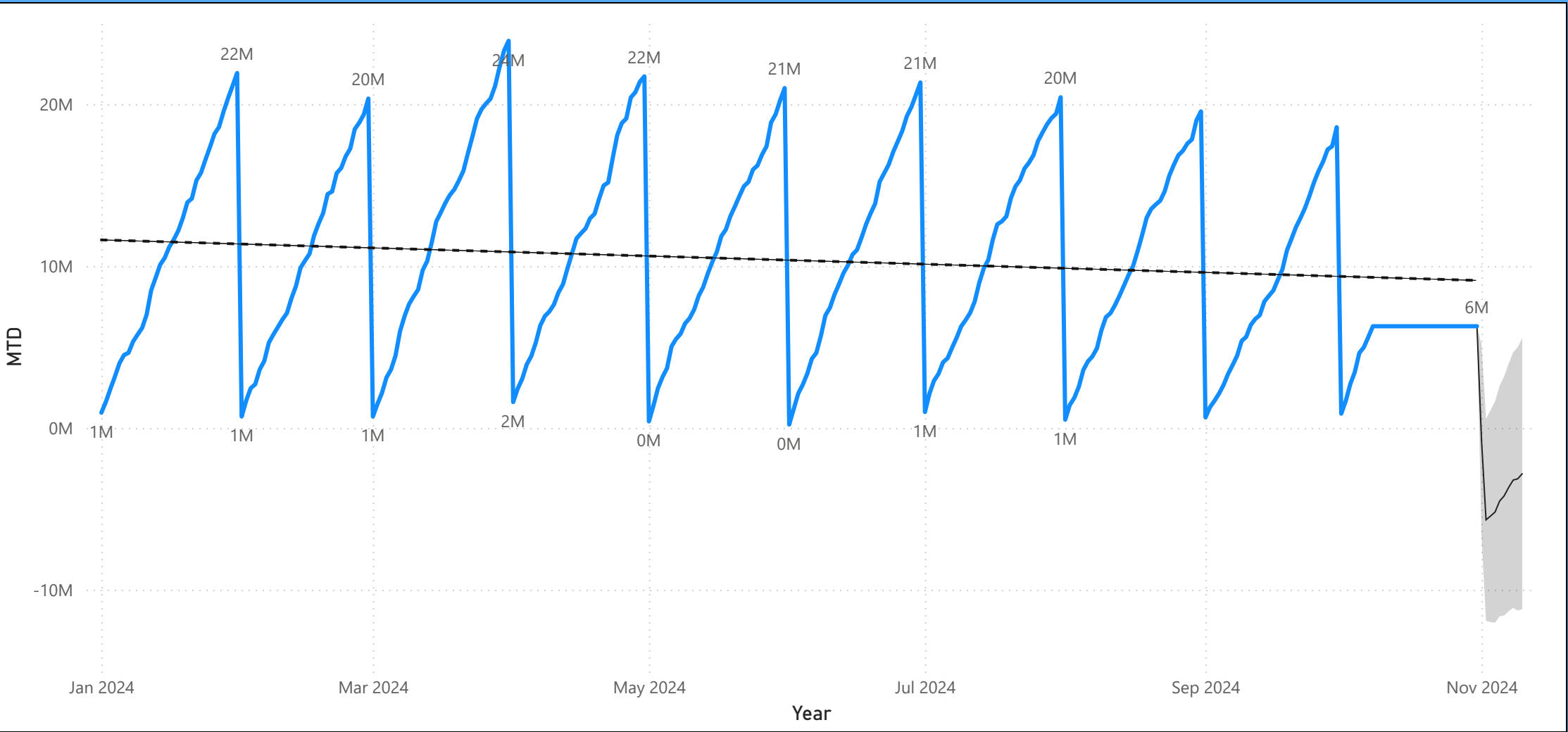
Total_Transactions

973



Average_Price

40.05K



MOBILE SALES
DASHBOARD



Mobile Models

All

Payment_Method

All

All

Dashboard

MTD report

Total_Sales

769M

total_quantity

19K



Total_Transactions

4K



Average_Price

40.11K



January

February

March

April

May

June

July

August

September

October

November

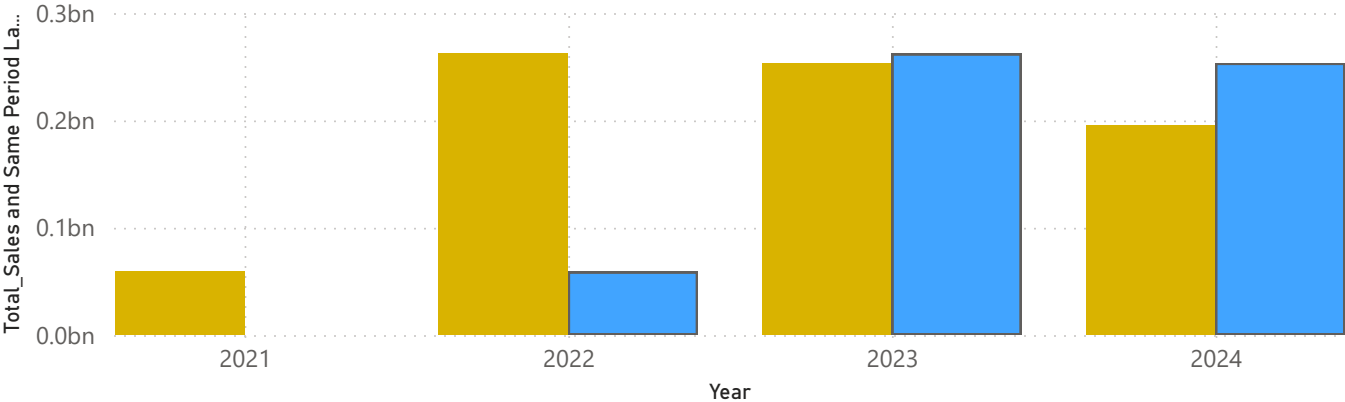
December

Year Quarter Total_Sales Same Period Last year

2022	Qtr 1	66,946,186	
2022	Qtr 3	66,594,369	
2024	Qtr 1	66,187,436	62,889,300.56
2022	Qtr 4	64,500,226	58,815,520.38
2023	Qtr 2	64,392,563	63,949,060.03
2024	Qtr 2	64,058,249	64,392,562.93
2022	Qtr 2	63,949,060	
2023	Qtr 4	63,075,154	64,500,225.52
2023	Qtr 3	62,957,202	66,594,368.64
2023	Qtr 1	62,889,301	66,946,186.07
Total		769,204,988	574,119,579.67

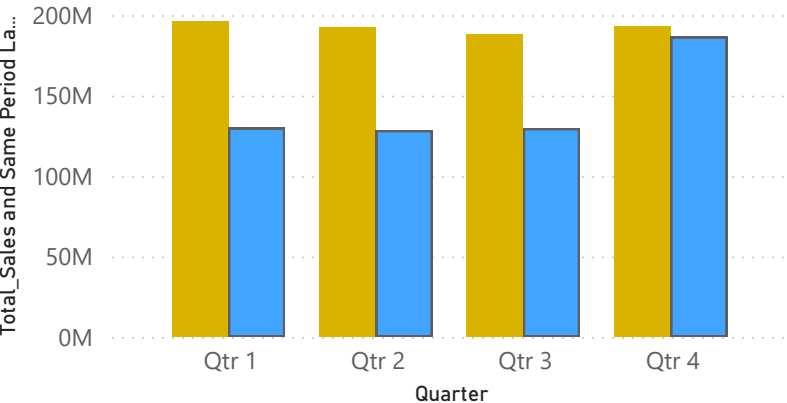
Total_Sales and Same Period Last year by Year

Total_Sales Same Period Last year



Total_Sales and Same Period Last year by Quarter

Total_Sales Same Period Last year



Total_Sales and Same Period Last year by Month

Total_Sales Same Period Last year

