

# AT+M

powered by AmbiensVR



Manual v.1.1

AT+Materials lets you download 1000 PBR maps on demand, right inside the Unity Editor. Resolution between 2K and 8K.

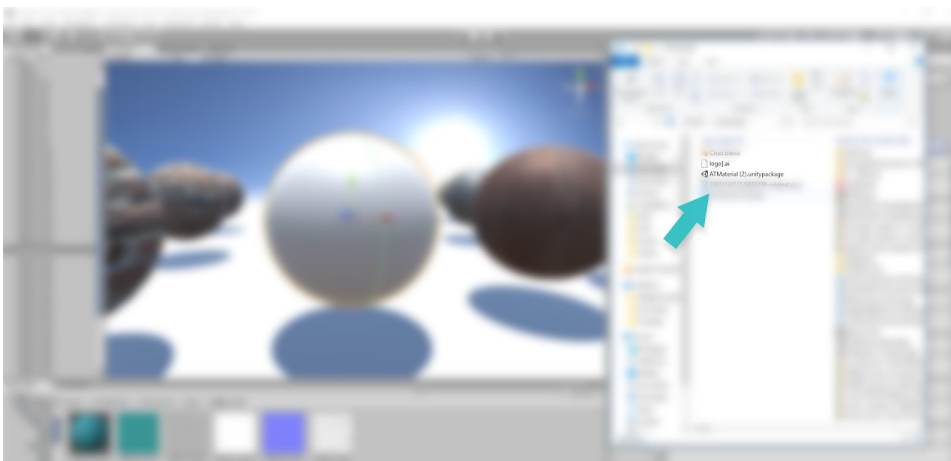
## Made to expand!

The core of AT+M is the library. We selected the best CC0 resources around the web, making sure to make the plugin communicate directly with each creators' website.

What you get:

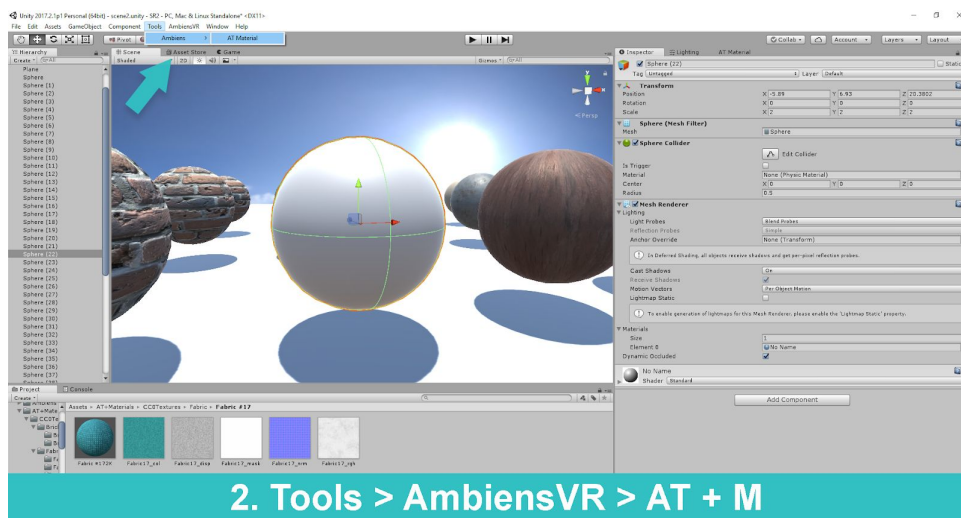
- cc0textures.com: 480 map
- cgbookcase.com: 380 maps
- texturehaven.com: 100+ maps
- more to come...

## STEPS:

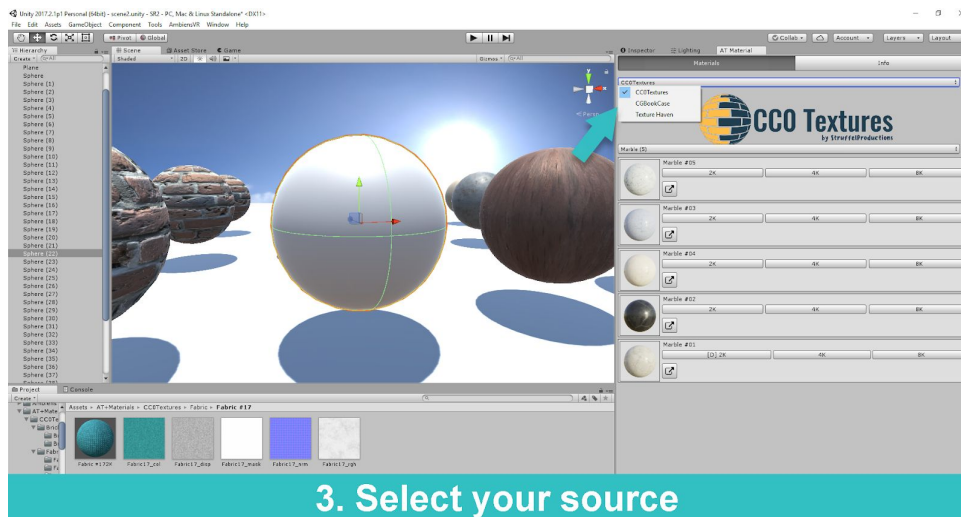


**1. Double click on the icon to open AT+M**

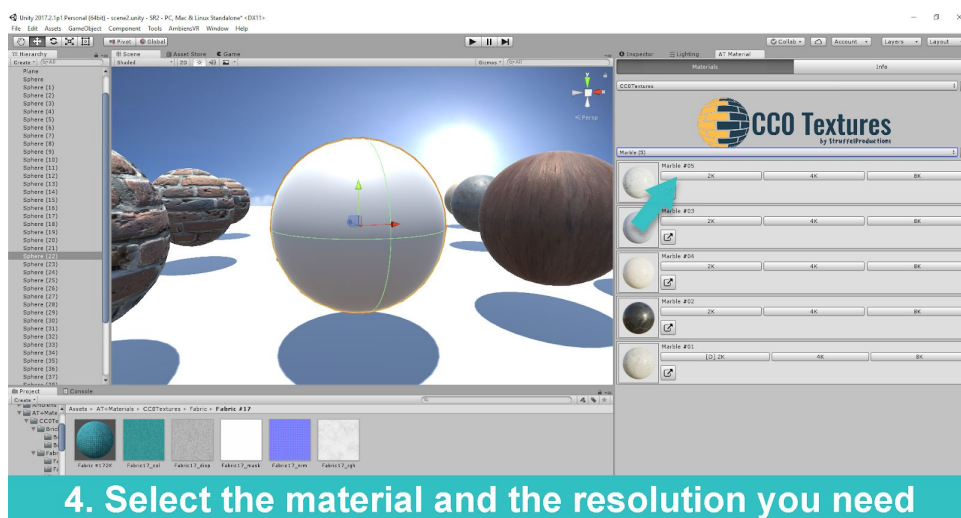
Click on the Plugin Icon to activate AT+M inside the Editor (**if needed**).



Click on “Tools -> AmbiensVR -> AT+M” to open the proper tab.



Select one of the sources that AT+M offers.



Select the material and click on the resolution you need. You will download materials and textures.



Apply the material you downloaded and adjust it as you want.

## Reporting Bugs

After the first release of the plugin we'll open a post in the Unity forum, in the meantime you can drop us a line here [info@ambiensvr.com](mailto:info@ambiensvr.com).