

Credit Card Transaction Report

Total Revenue

55M

Total Transaction Amt

44.5M

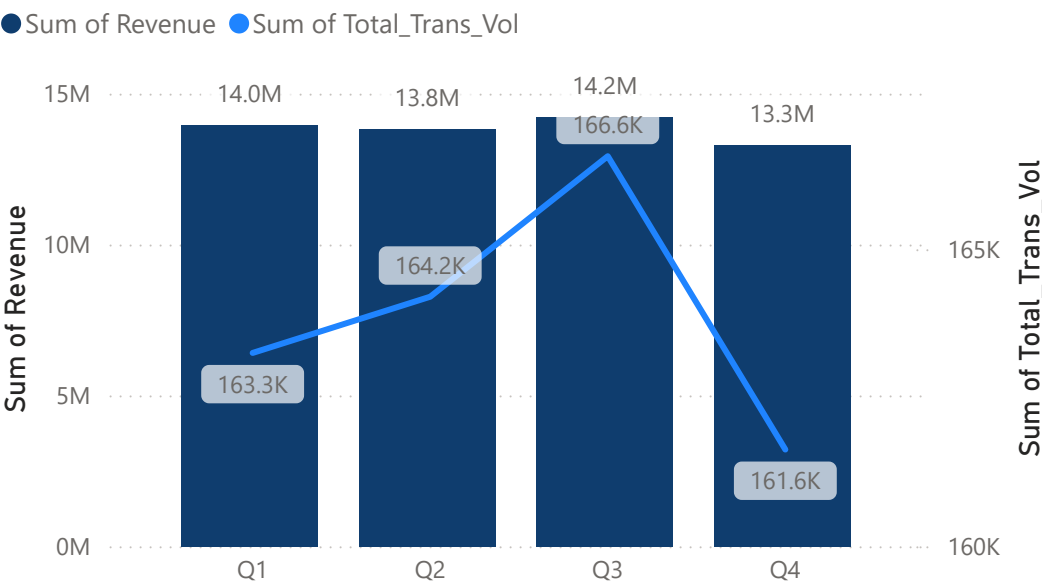
Interest Earned

7.8M

Total Transactions

656K

QTR Revenue and Total Transaction



Q4

Q3

Q2

Q1

Week_Start_Date

All

Medium

Low

High

F

M

Silver

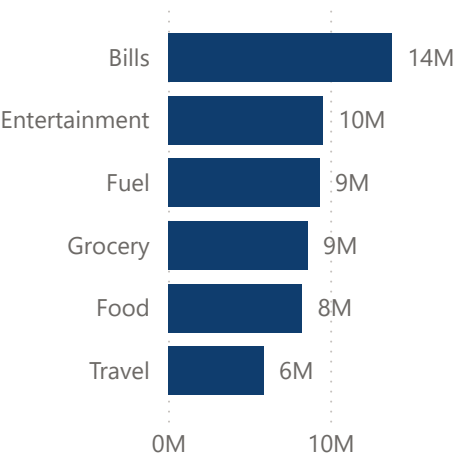
Blue

Gold

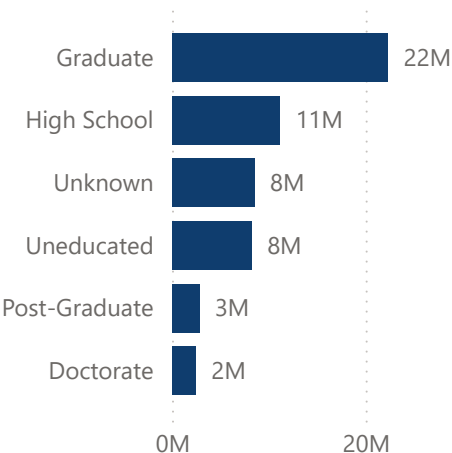
Platinum

Card_Category	Sum of Revenue	Sum of Total_Trans_Amt	Sum of Interest_Earned
Blue	4,61,39,397.74	36957875	64,95,887.74
Gold	24,54,072.16	2024078	3,73,784.16
Platinum	11,35,608.05	953314	1,61,629.05
Silver	55,86,332.28	4586746	8,12,081.28
Total	5,53,15,410.23	44522013	78,43,382.23

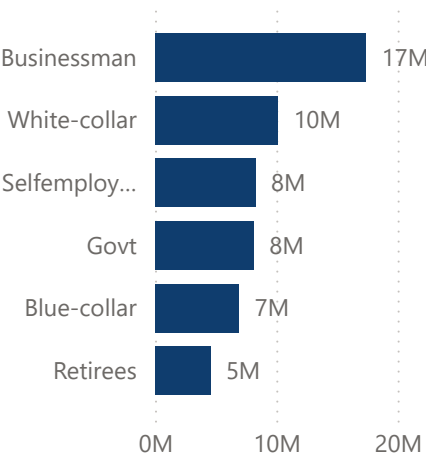
Revenue by Expenditure Type



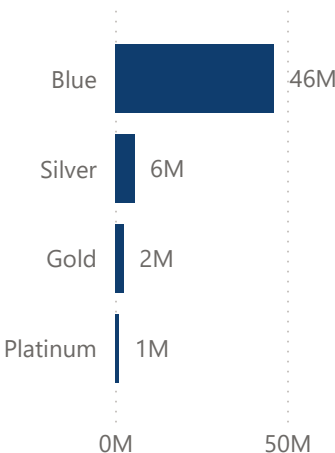
Revenue by Education Type



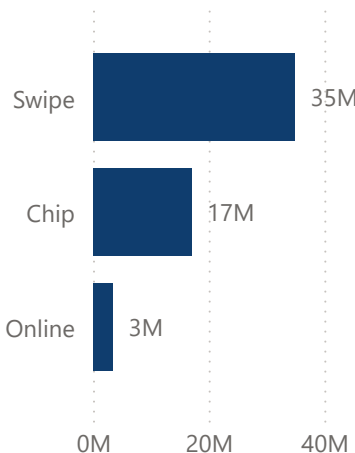
Revenue by Job Type



Revenue by Card Type



Revenue by Use Chip



Credit Card Customer Report

Total Revenue

55M

Interest Earned

7.8M

Income

576M

CSS

3.19

Q4

Q3

Q2

Q1

Week_Start_Date

All

Medium

Low

High

M

F

Silver

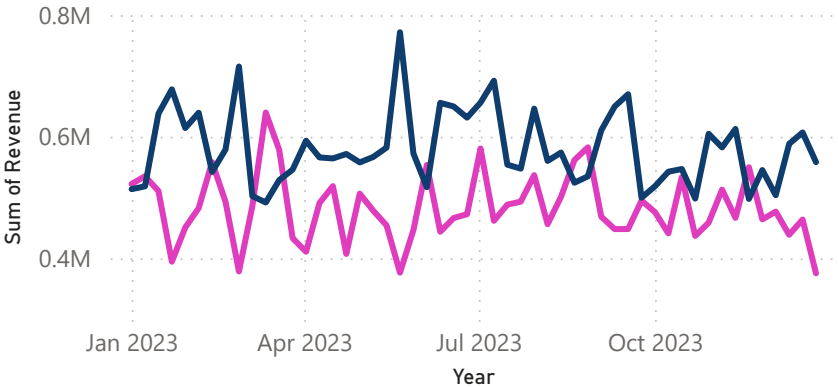
Blue

Gold

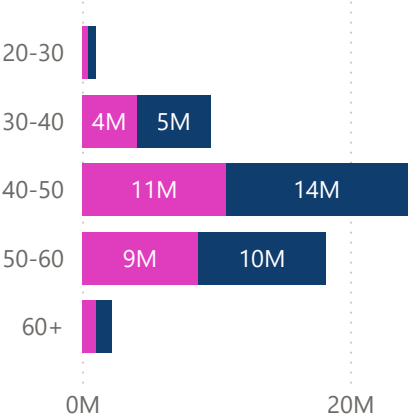
Platinum

Revenue By Week

Gender ● F ● M

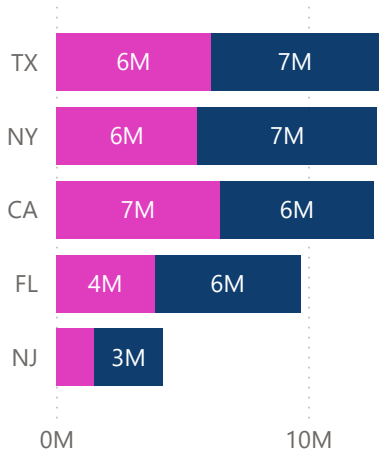


Revenue by Age

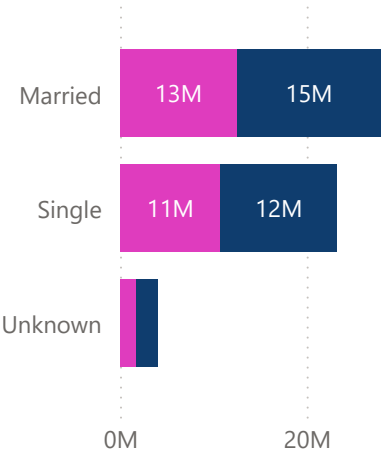


Customer_Job	Sum of Revenue	Sum of Interest_Earned	Sum of Income
Blue-collar	69,04,278.57	9,52,800.57	72262158
Businessman	1,73,87,832.31	25,39,390.31	186959919
Govt	81,11,701.37	11,60,016.37	88773989
Retirees	45,35,184.24	6,30,359.24	48675030
Total	5,53,15,410.23	78,43,382.23	575914439

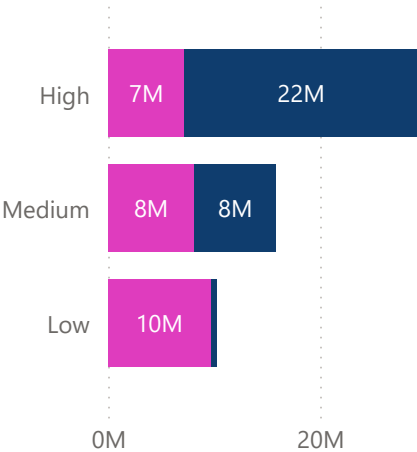
Revenue by State



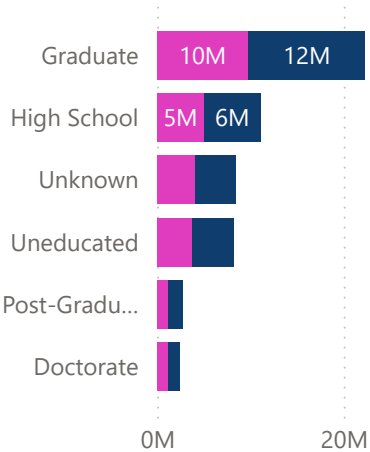
Revenue by Marital Status



Revenue by Income Group



Revenue by Education



Revenue by Dependent Count

