













Filters

market	All
division	All
region	All

Top 10 Products

All values are in USD

Product	2020	2021	2021 vs 2020 %
AQ Electron 4 3600 Desktop Processor	3.02M	19.35M	 641.3%
AQ GT 21	0.78M	4.38M	 561.1%
AQ Home Allin1	0.67M	5.16M	 769.0%
AQ LION x1	0.05M	0.84M	 1719.5%
AQ LION x2	0.05M	0.94M	 1768.9%
AQ LION x3	0.07M	1.23M	 1792.3%
AQ Mx NB	0.03M	1.44M	 5723.5%
AQ Pen Drive DRC	0.65M	3.81M	 587.7%
AQ Smash 2	0.43M	11.21M	 2589.5%
AQ Zion Saga	0.69M	3.64M	 528.5%
Grand Total	6.43M	51.99M	808.0%