

# Credit Card Transaction Report

Revenue

55M

Total  
Interest

8M

Transaction  
Amount

45M

Transaction  
Count

656K

Q4

Q3

Q2

Q1

Week Start Date

All

Silver

Blue

Gold

Platinum

Medium

Low

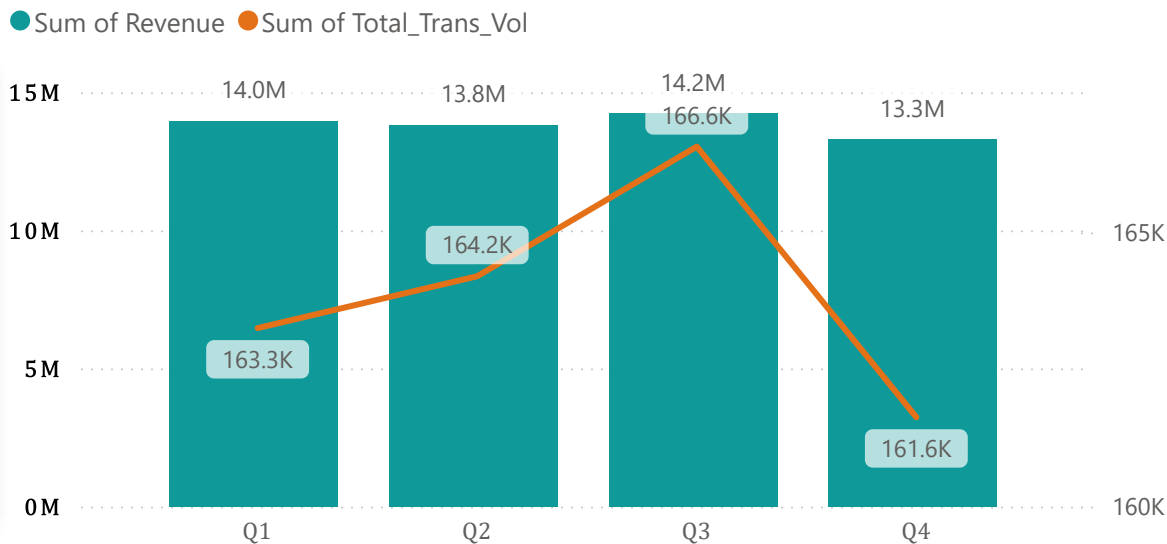
High

F

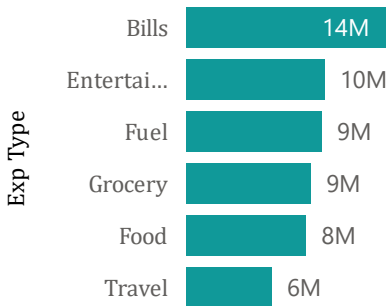
M

Card_Category	Sum of Revenue	Sum of Total Trans Amt	Sum of Interest Earned
Blue	46139398	36957875	6495888
Silver	5586332	4586746	812081
Gold	2454072	2024078	373784
Platinum	1135608	953314	161629
Total	55315410	44522013	7843382

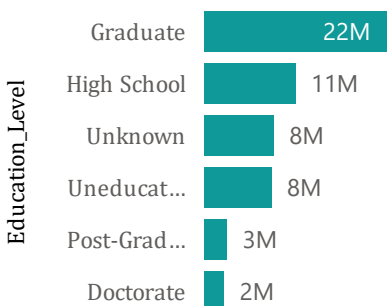
Revenue and Sum of Total\_Trans\_Vol



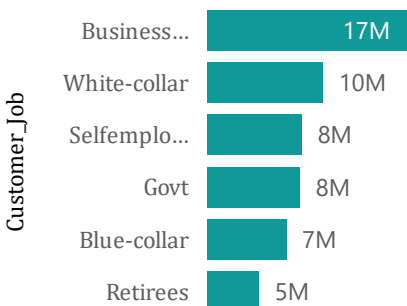
Revenue by Expenditure



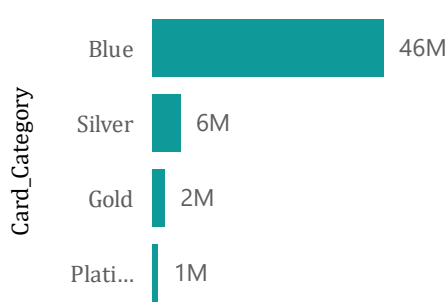
Revenue by Education



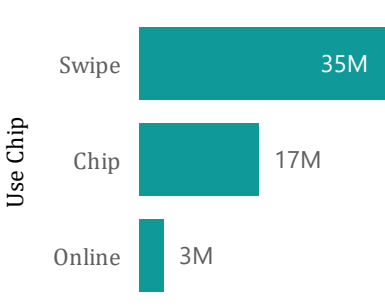
Revenue by Customer job



Revenue by Card Category



Revenue by Use Chip



# Credit Card Customer Report

Revenue

55M

Total  
Interest

8M

Income

576M

Cus.S.Score

3.19

Q4

Q3

Q2

Q1

Week Start Date

All

Silver

Blue

Gold

Platinum

Swipe

Online

Chip

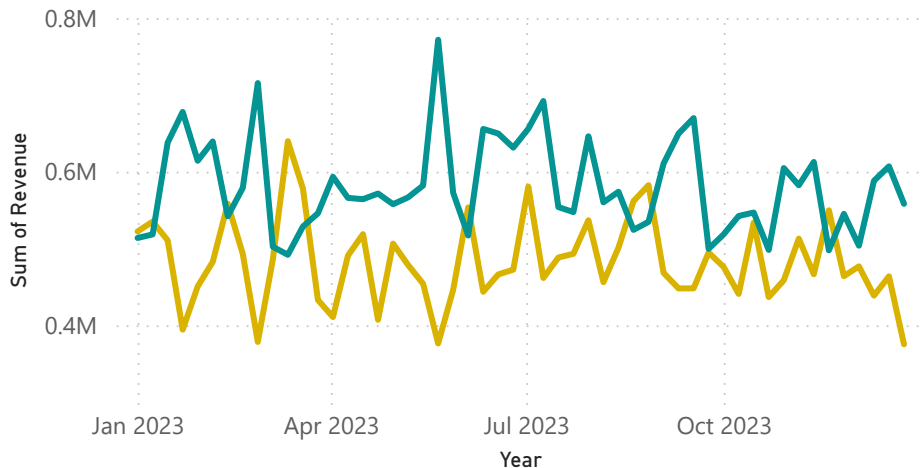
M

30M

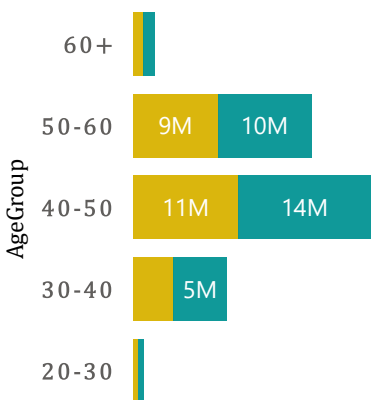
F

25M

Revenue By Week

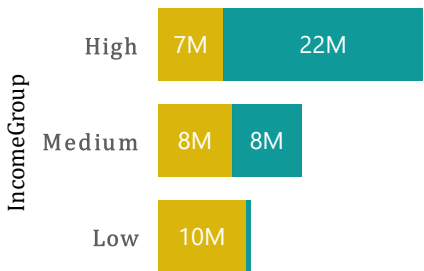


Revenue by Cus. Age

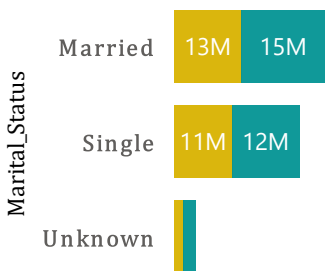


Customer_Job	Sum of Revenue	Sum of Income	Sum of Interest Earned
Businessman	17387832	186959919	2539390
White-collar	10114656	103930055	1441074
Govt	8111701	88773989	1160016
Selfemployed	8261758	75313288	1119742
Blue-collar	6904279	72262158	952801
Retirees	4535184	48675030	630359
Total	55315410	575914439	7843382

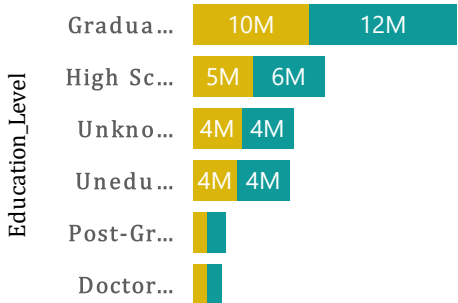
Revenue by Cus. Income



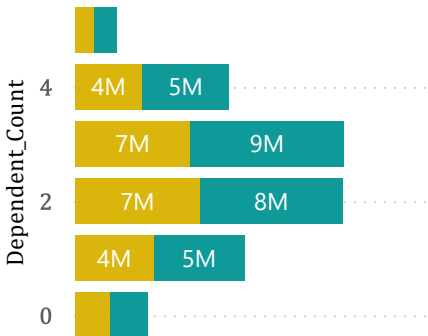
Revenue by Cus. Income



Revenue by Cus. Education



Revenue by Dependent C.



Revenue by Top 5 State

