

Road Accident Analysis

Road Surface

All

Weather Conditions

All

Total CY Casualties

196K

-11.9%

Total CY Accident

144.4K

-11.7%

CY Fatal Casualties

3K

-33.3%

CY Serious Casualties

27K


-16.2%

CY Slight Casualties


166K

-10.6%


Casualties By Vechical Type

 Car


155804

 Van


15905

 Bike


15610

 Bus

6573

 Other

1446

 Agricultural

399

