

Overall Spent



\$13,542.96

Sum of Cost

Date

11/2/2022

5/1/2024

Person_spent

GKL

KKR

SMS

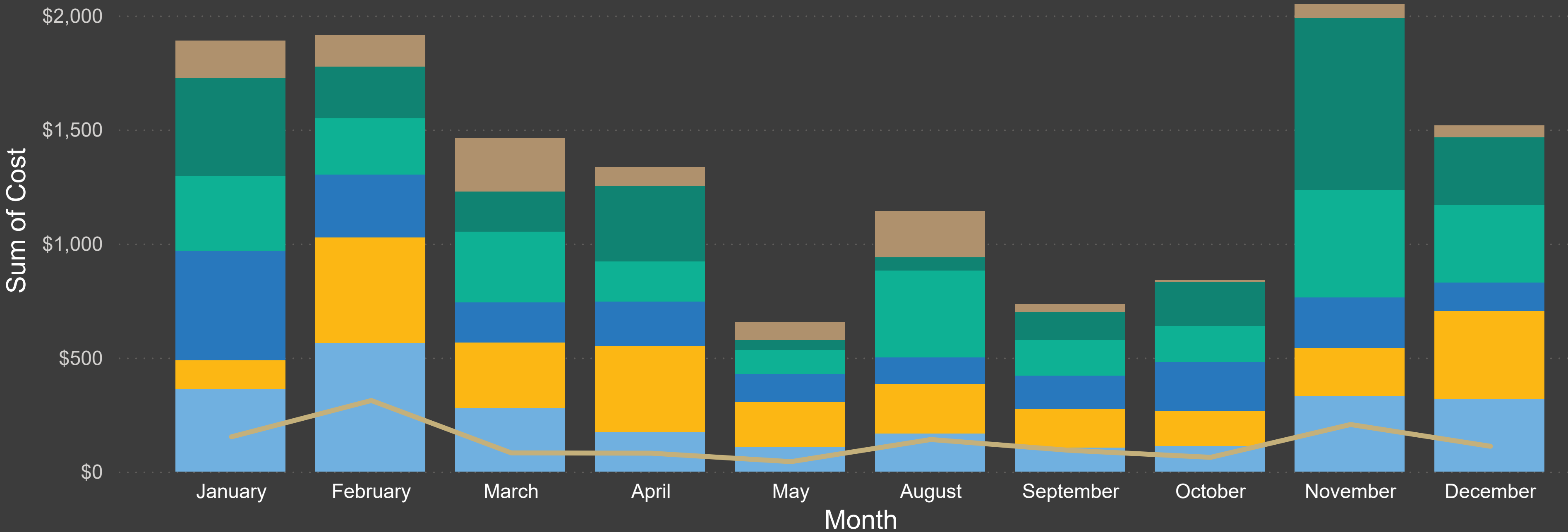
GTM

NK

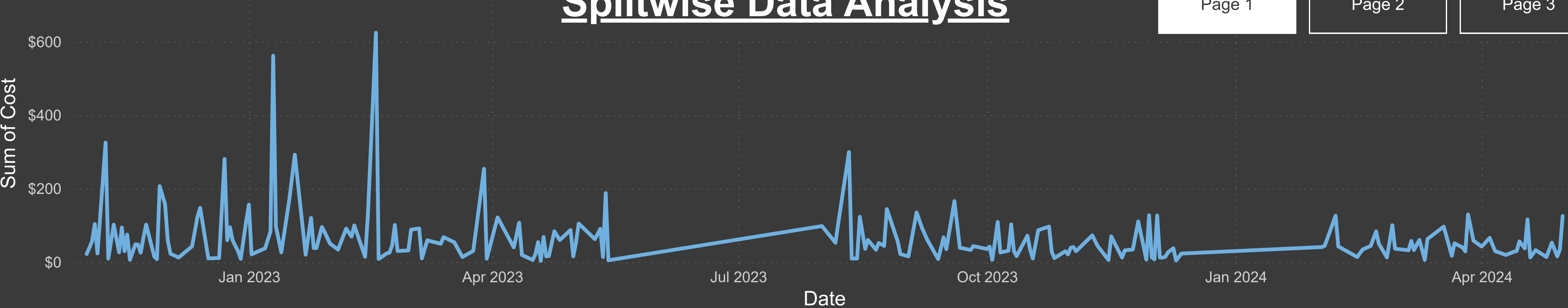
STA

Spendings per month and Max Cost per month with Persons Spent

Person_spent GKL GTM KKR NK SMS STA Max of Cost



Spendings Over Time



Splitwise Data Analysis

TOTALS SPENT PER CATEGORY

- Description
- Indian groceries
 - Walmart
 - Costco & similar
 - Indian restaurants
 - Household
 - Milk and Beverages
 - Halal Chicken
 - Trips and Other Activities
 - Movie
 - Uber_and_Lyft
 - American Fast Foods
 - Braums
 - Gas
 - Groceries
 - Appliances
 - oasis lake and gas
 - avatar
 - insurance
 - temple
 - Transportation
 - sams






Date

11/2/2022



5/1/2024



Person_spent

GKL	KKR	SMS
GTM	NK	STA

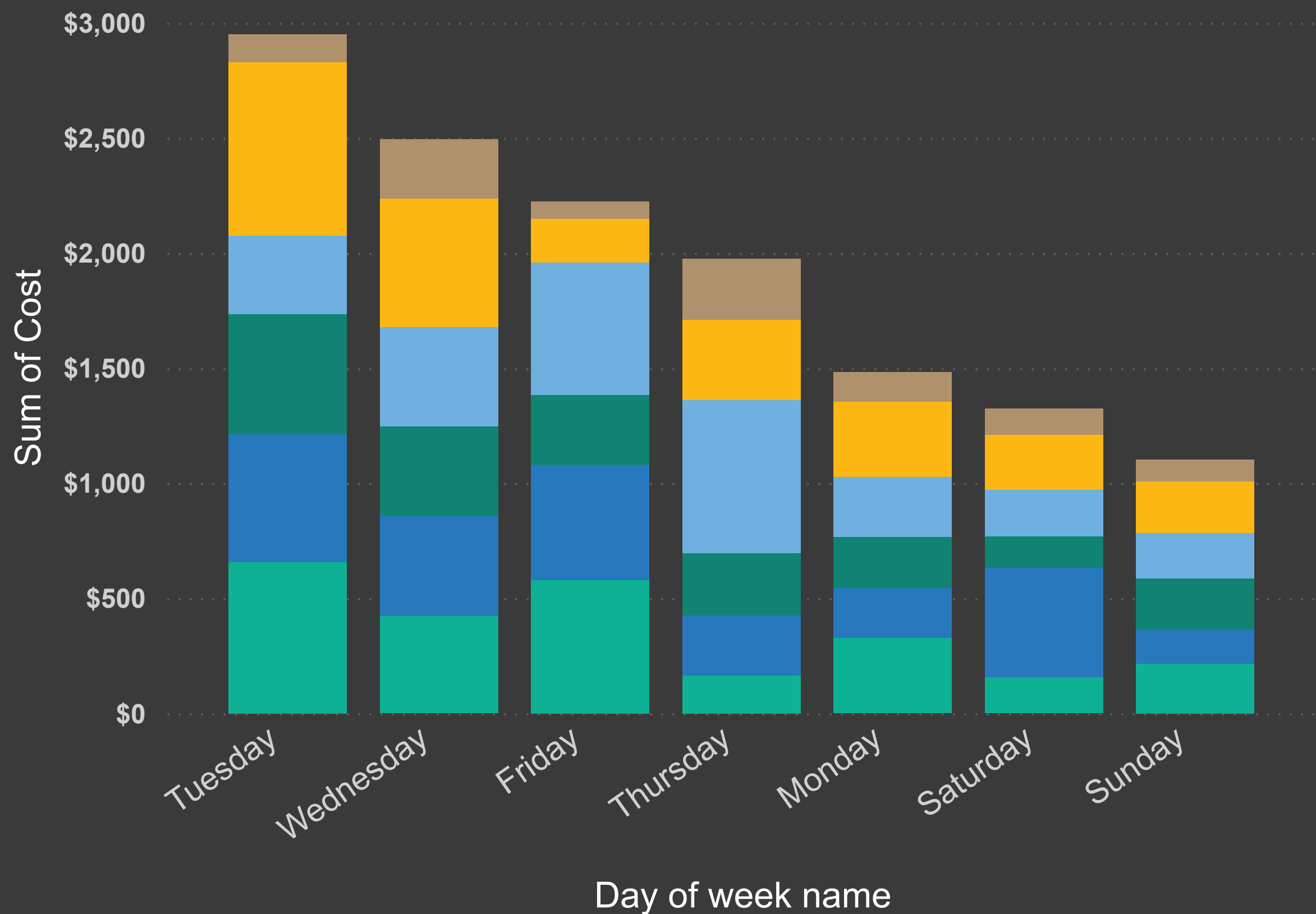
Page 1

Page 2

Page 3

SPENDINGS PER DAY IN WEEK

Person_spent GKL GTM KKR NK SMS STA



TOTAL SPENDINGS PER PERSON

