

# HR ANALYTICS

Apr-24

May-24

Jun-24

91.8%

Present %

10.0%

WFH %

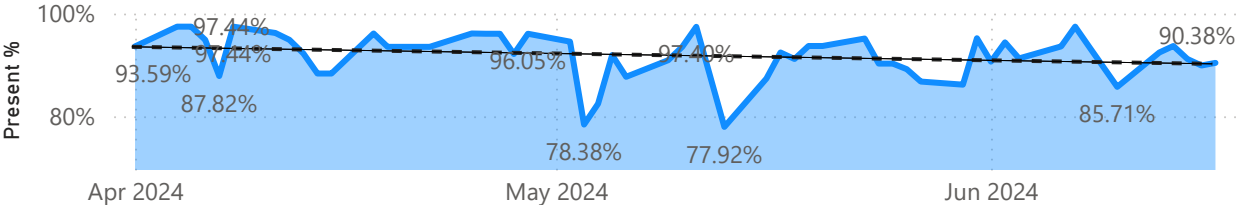
1.1%

SL %

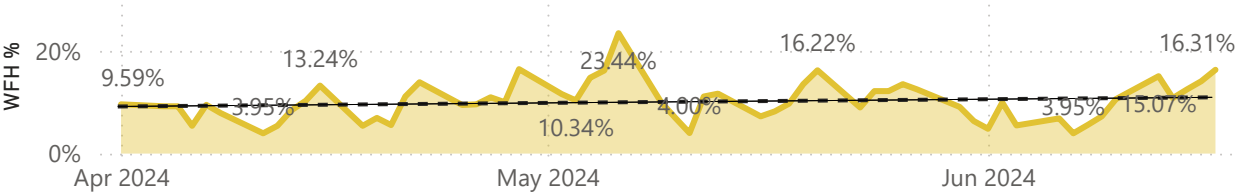
Name	Present %	WFH %	SL %
Aditya Walls	93.33%	7.14%	0.00%
Adriel Pace	98.21%	5.45%	0.00%
Adyson Moyer	98.21%	10.91%	0.00%
Alexander Davenport	100.00%	100.00%	0.00%
Alyson Huber	100.00%	0.00%	0.00%
Ana Little	76.36%	0.00%	1.82%
Andrew Cummings	95.24%	40.00%	0.00%
April Ayers	96.43%	0.00%	1.79%
Athena Rios	90.00%	7.41%	0.00%
Ayanna Atkins	58.93%	9.09%	10.71%
Bo Cordova	83.93%	23.40%	1.79%
Boston Morse	96.43%	0.00%	0.00%
Total	91.83%	10.00%	1.10%

Name	01 April 2024	04 April 2024	05
Aditya Walls			
Adriel Pace	P	P	P
Adyson Moyer	P	P	P
Alexander Davenport			
...			
Total	HML	HPL	HF

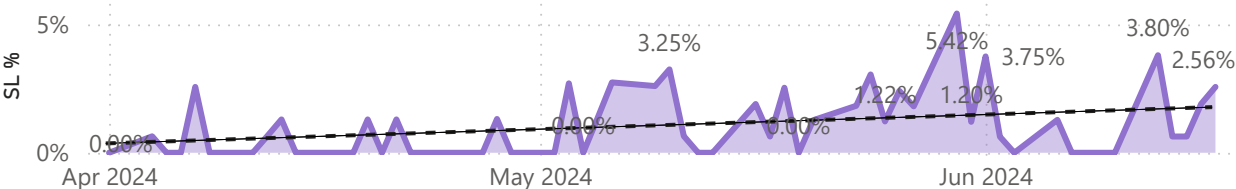
Present % by Date



WFH % by Date



SL % by Date



Day of Week	Present %
Thu	93.21%
Fri	93.03%
Sat	92.11%
Sun	90.72%
Mon	90.19%
Total	91.83%

Day of Week	WFH %
Mon	13.01%
Sun	11.51%
Thu	8.77%
Sat	8.43%
Fri	8.11%
Total	10.00%

Day of Week	SL %
Thu	1.62%
Fri	1.22%
Sun	1.05%
Sat	0.93%
Mon	0.70%
Total	1.10%