

setting up a new mobile phone

1



POWERED BY GIPHY


Stage curtain opens.

2



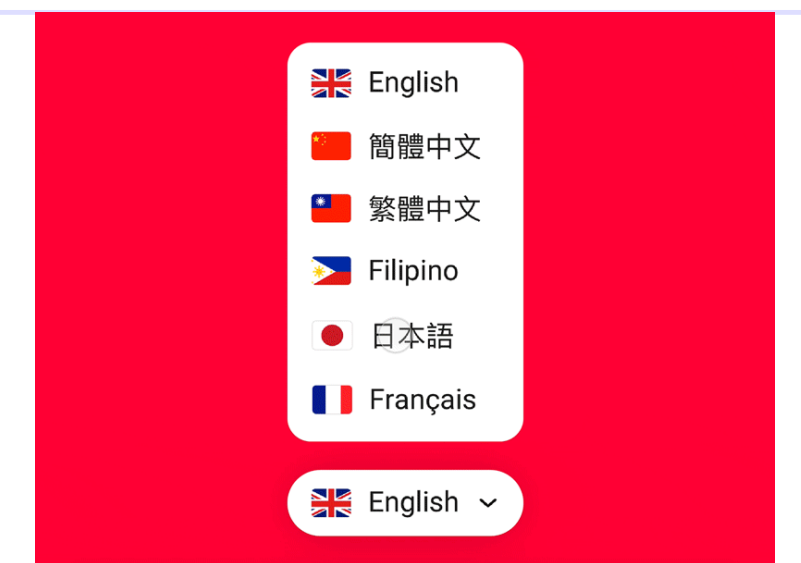
Unboxing the Mobile: User opens the box, takes out the new phone.

3



Turning on the Mobile: User presses the power button, and the startup logo appears.

4



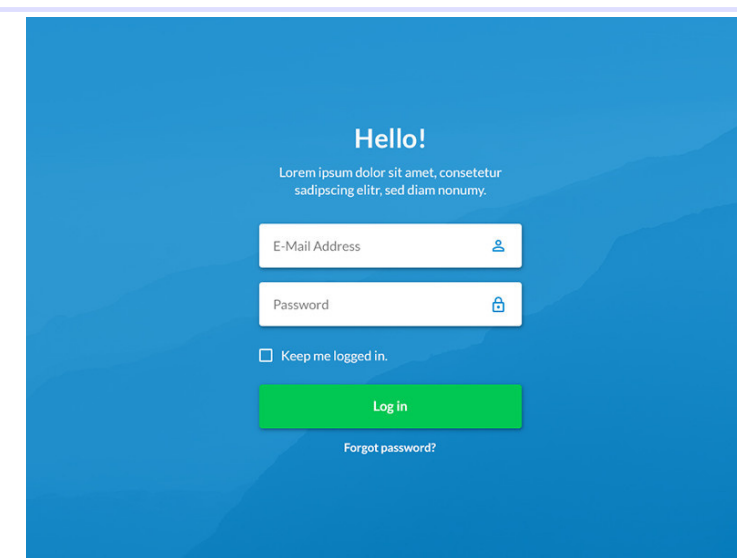
Choosing Language & Region: User selects preferred language & region.

5



Connecting to Wi-Fi: User selects a Wi-Fi network and enters the password.

6



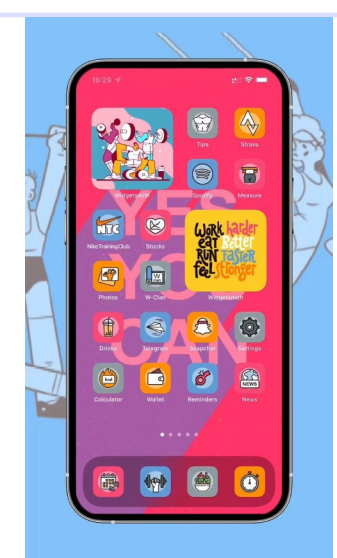
Signing in with Google/Apple ID: User enters credentials or creates a new account.

7



Setting Up Face/Touch ID: User scans their face/fingerprint for security.

8



Setup Complete: User sees the home screen, phone is ready to use.