

REVENUE

RANKING

SUMMARY

REVENUE

\$17,909,232

ORDERS

52,560

ATP

\$341

Date

01/01/2019

31/12/2021

SALES DASHBOARD

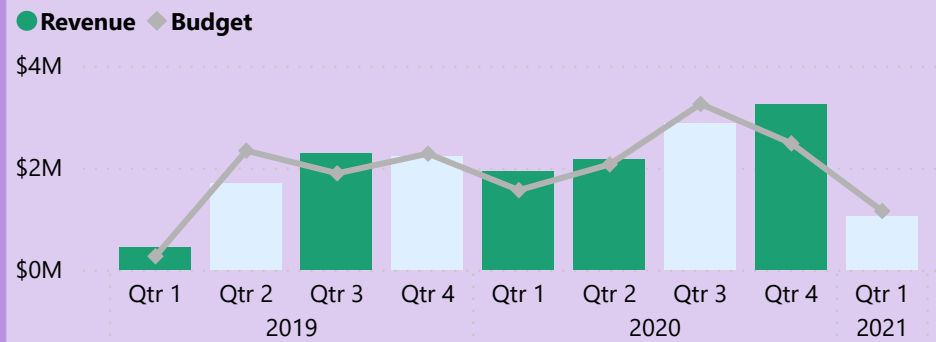
REVENUE
\$17,909,232

ORDERS
52,560

ATP
\$341



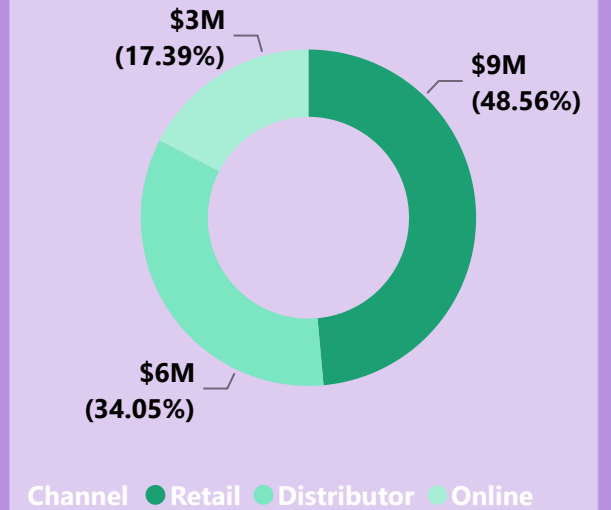
Revenue and Budget by Year and Quarter



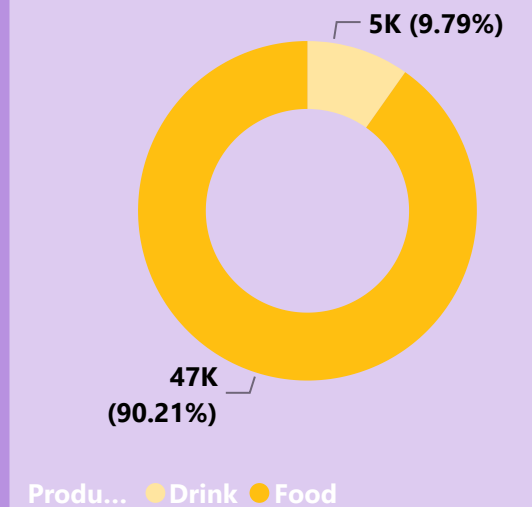
Revenue by ProductGroup



Revenue by Channel



Orders by ProductCategory



Supervisor	Revenue	Orders	ATP
Diego Araujo	\$6,315,114	15,471	\$408
Diogo Carvalho	\$6,098,516	18,267	\$334
Sofia Ribeiro	\$3,113,650	12,025	\$259
Emily Rocha	\$1,560,528	4,368	\$357
Fernando Silva	\$821,425	2,429	\$338
Total	\$17,909,232	52,560	\$341



REVENUE TOP 3
\$10,456,021



ORDERS TOP 3
26,382



ATP TOP 3
396.33



The best Salesperson is Carla Ferreira with 9,570 Orders and \$4,707,403 in Revenue.



2nd

Julio Lima
\$3,301,482
Revenue



1st

Carla Ferreira
\$4,707,403
Revenue



3rd

Gustavo Gomes
\$2,447,136
Revenue



#	Photo	Salesperson	Revenue	%GT Revenue
4		Felipe Goncalves	\$1,676,337	22.49%
5		Leonardo Cardoso	\$1,607,712	21.57%
6		Isabella Sousa	\$870,302	11.68%
7		Kaua Araujo	\$821,425	11.02%
8		Mateus Costa	\$785,241	10.54%
9		Gustavo Barros	\$664,172	8.91%
11		Julia Silva	\$652,073	8.75%
11		Estevan Souza	\$349,897	4.69%
12		Julieta Gomes	\$26,054	0.35%