

Department

Human Resources Research & Development Sales

Job Role

Healthcare Representative Manufacturing Director
Human Resources Research Director
Laboratory Technician Research Scientist
Manager Sales Executive

Gender

Female Male

Age Category

High age Low-age Mid-age

Job Statification

Neutral Satisfied Unsatisfied

Avg of age

37

Employees Stayed

1233

Employees Left

237

Total Employees

1470

Annual Income

252M

Annual Income From Hourly Rate

201M

Daily Rate From Hourly Rate

775K

Annual Income Daily Rate days

307M

Frequent Travelers Count

277


Salary per month

35M

Avg Distance From Home

9

Frequent Travelers by Age Range



Job Involvement Employee in the department by job role



Count of Employee_ID by JobSatisfaction

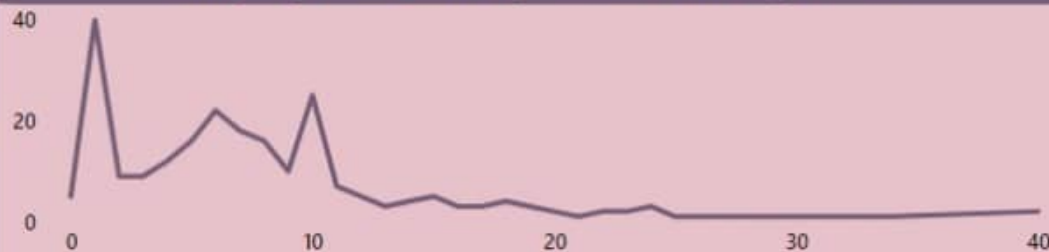
JobSatisfaction ● Very Satisfied ● Satisfied ● Unsatisfied ● Neutral



Environment-Rate by Department



Employees_Left by TotalWorkingYears



Total Employee Stayed vs Left



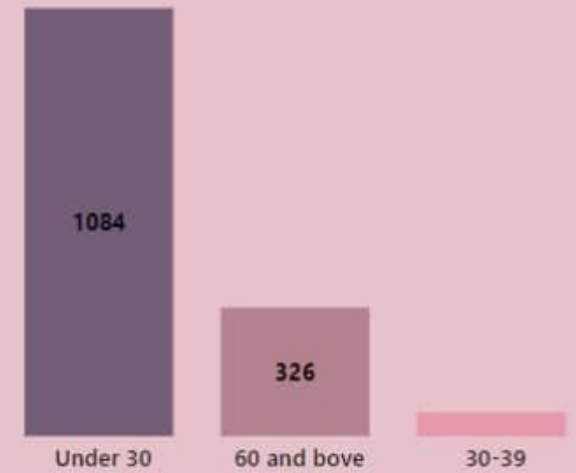
Annual-Income by Departement



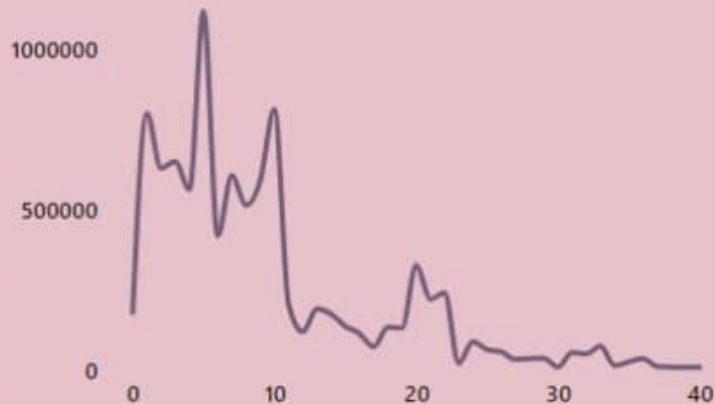
Avg percent salary hike by job role



Employees by Age Ranges



Monthly income over years at the company



Employee by OverTime

OverTime • didn't take overtime • Taking overtime



Avg WorkLife by Department

