

## PIZZA SALES

Total Revenue  
**\$69,793**

Avg Order Value  
**\$37.83**

Total Pizzas Sold  
**4,232**

Total Orders  
**1,845**

Avg Pizzas Per Order  
**2.3**

### Business Days & Time

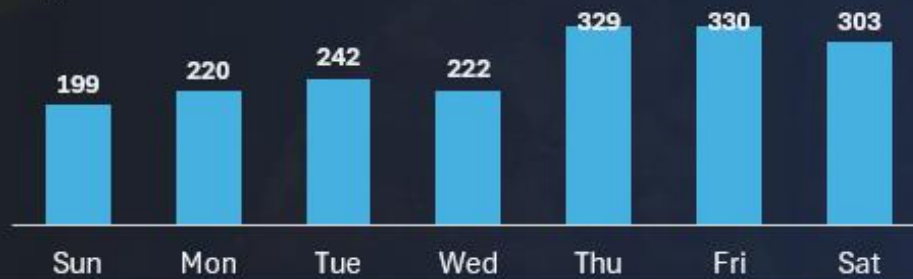
#### DAYS

Orders are highest on Fridays, followed by Thursday and Saturday

#### TIME

There are maximum orders from 12-1pm and 5pm-7pm

### Daily Trend for Total Orders



### Hourly Trend for Total Orders



### Sales by Category & Size

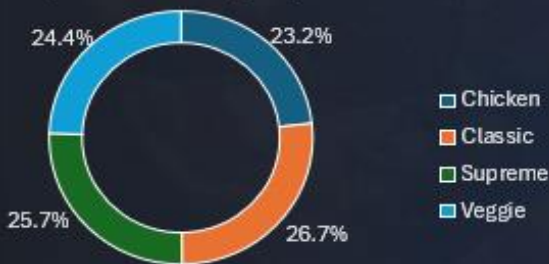
#### CATEGORY

Classic category contributes to the maximum sales and total pizza orders

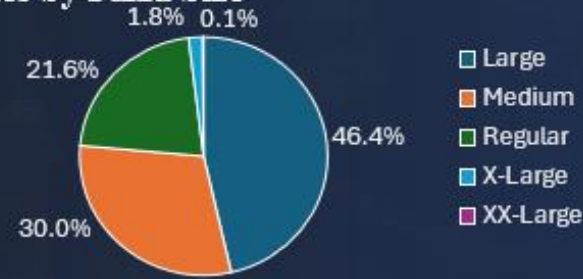
#### SIZE

Large size pizza contribute to maximum sales

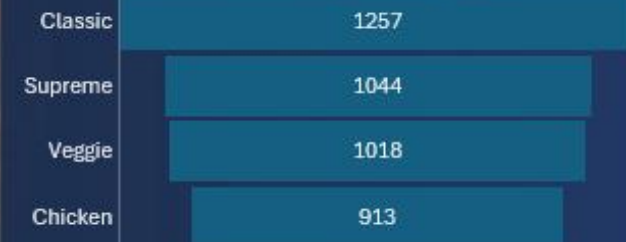
### Sales by Pizza Category



### Sales by Pizza Size



### Total Pizzas Sold by Category



### Best & Worst Sellers

#### BEST

Classic Deluxe and Chicken pizzas are the best sellers in pizzas

#### WORST

The Brie Carre Pizza is the worst seller in pizzas

### Top 5 Best Sellers by Total Orders



### Bottom 5 Best Sellers by Total Orders

