



Overall



Vehicle Type



Revenue



Cancellation



Ratings

Date

01-07-2024



31-07-2024



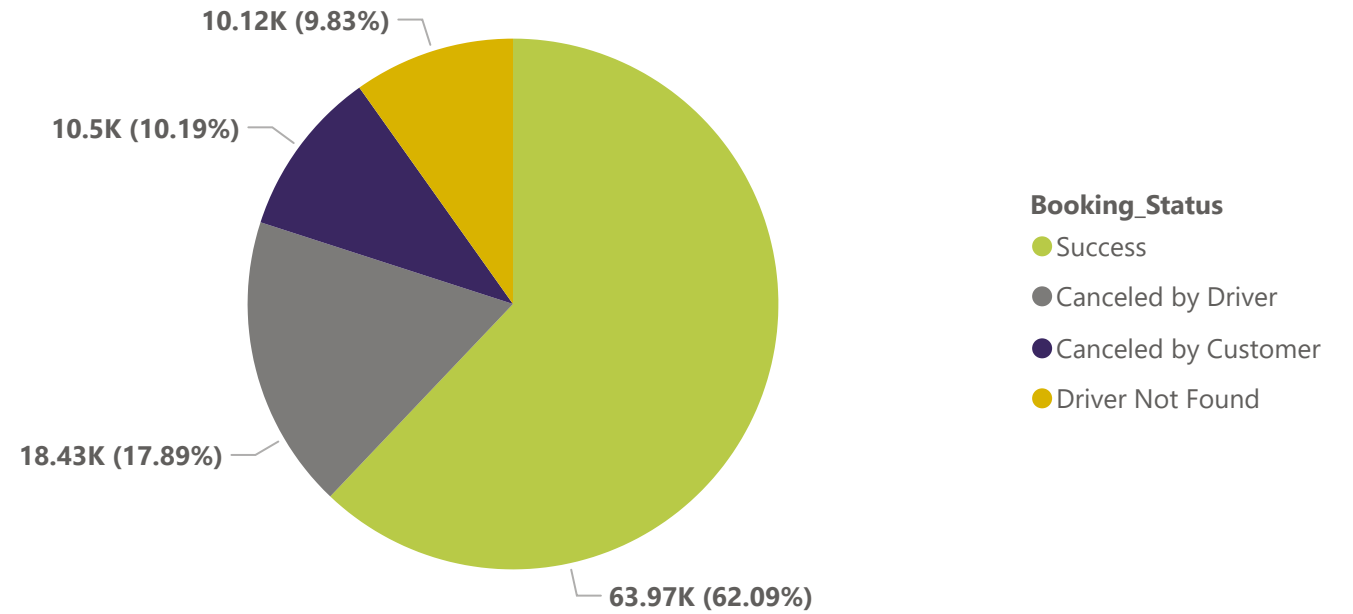
Total Bookings

103.02K

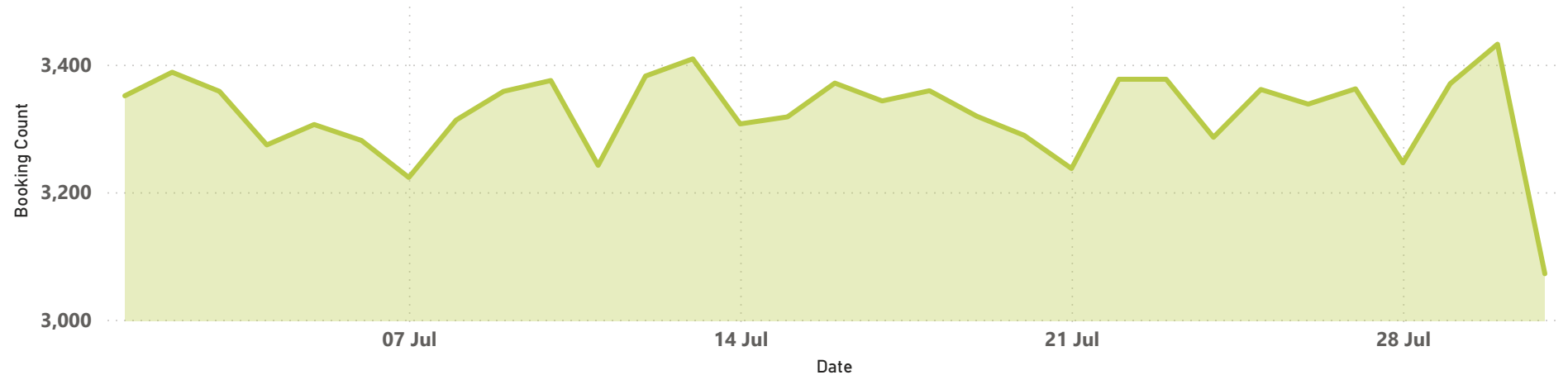
Total Booking Value


35M


Booking Status Breakdown




Ride Volume Over Time









Overall




Vehicle Type



Revenue



Cancellation



Ratings

Date

01-07-2024

31-07-2024

Vehicle Type	Success Booking Value	Average of Ride_Distance	Total Distance Travelled
Prime Sedan	5224050	25.01	234535
Prime Plus	5015165	25.03	227186
eBike	5054662	25.15	230842
Bike	4971968	24.93	227746
Auto	5051846	10.04	92043
Total	25317691	22.04	1012352



Overall



Vehicle Type



Revenue

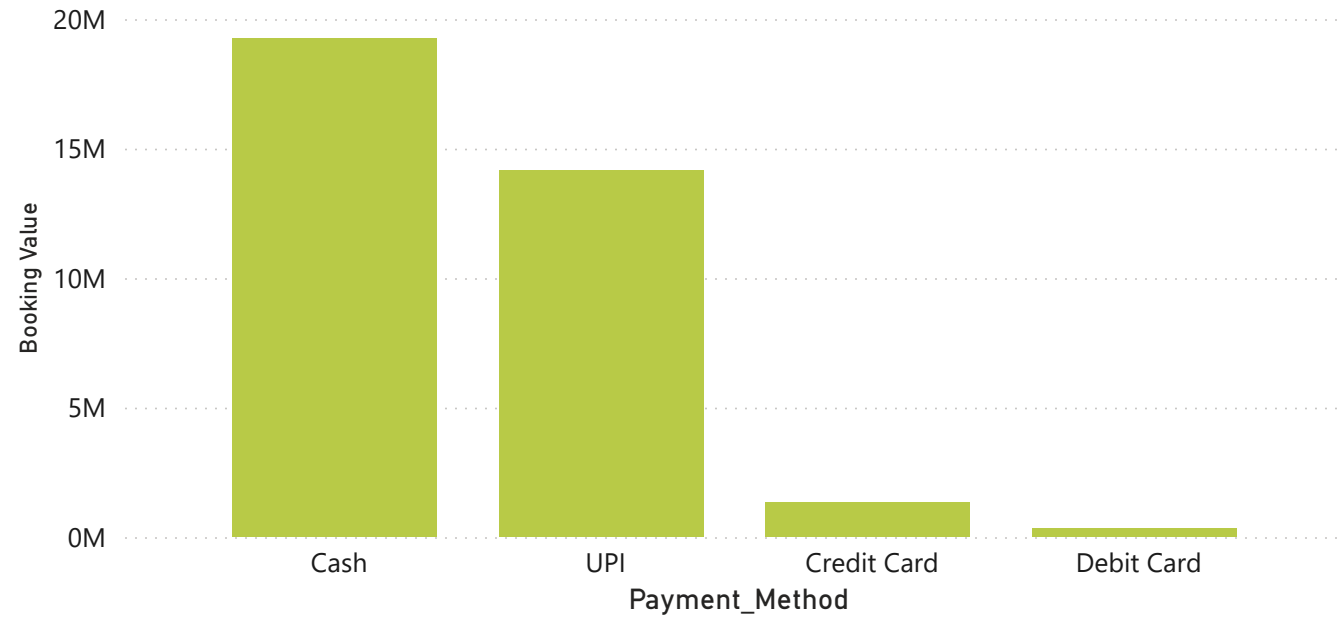


Cancellation



Ratings

Revenue By Payment Method



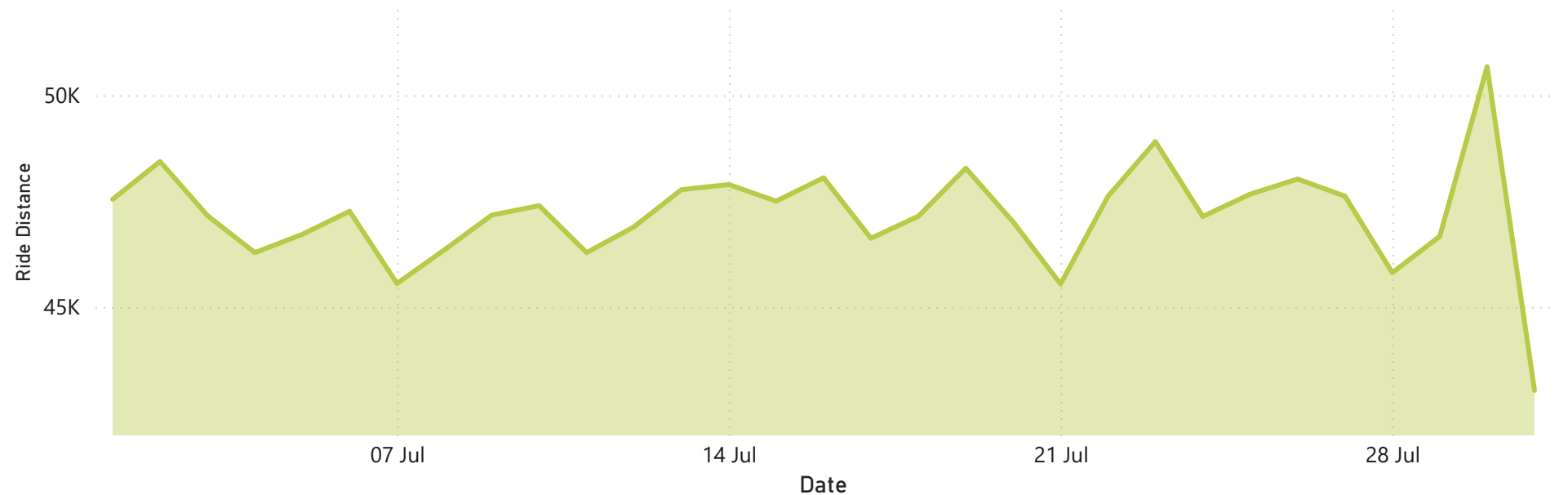
Date

01-07-2024

31-07-2024

Customer_ID	Sum of Booking_Value
CID308763	6281
CID353074	6110
CID734557	6177
CID785112	8025
CID836942	6019
Total	32612

Ride Distance By Date





Date

01-07-2024

31-07-2024



Overall



Vehicle Type



Revenue



Cancellation



Ratings

Total Bookings

103.02K

Succeded Bookings

63.97K

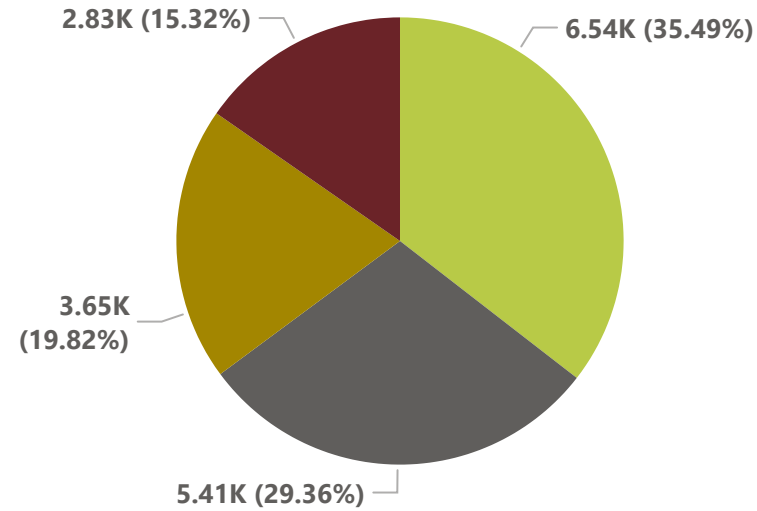
Cancelled Bookings

28.93K

Cancellation Rate

28.08%

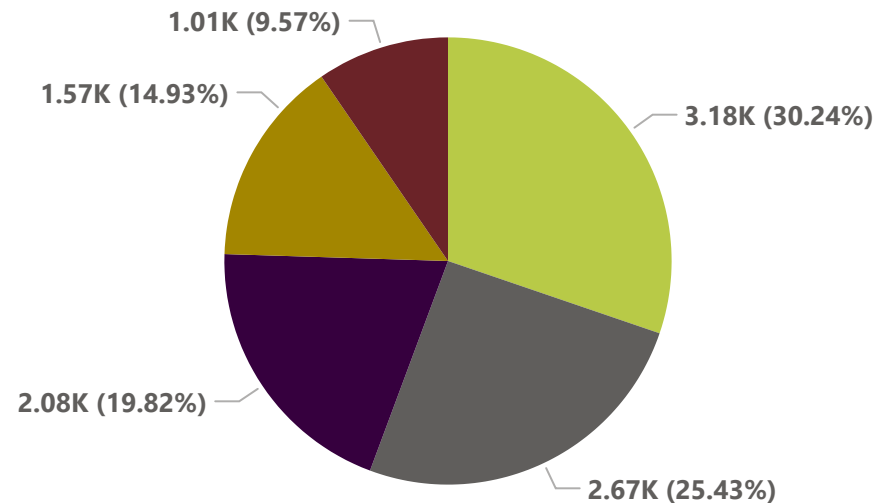
Cancelled Rides By Drivers



Cancelel_Rides_by_Driver

- Personal & Car related issue
- Customer related issue
- Customer was coughing/sick
- More than permitted people...

Cancelled Rides By Customers



Cancelel_Rides_by_Customer

- Driver is not moving toward...
- Driver asked to cancel
- Change of plans
- AC is Not working
- Wrong Address



Overall



Vehicle Type



Revenue



Cancellation



Ratings

Vehicle Type Avg Driver Ratings Avg Customer Ratings

Prime SUV	4.01	4.00
Prime Sedan	3.99	4.00
Prime Plus	4.00	4.01
Mini	3.99	4.00
eBike	4.01	3.99
Bike	3.98	3.99
Auto	4.00	4.00

Date

01-07-2024



31-07-2024

