

Credit Card Transaction Report

Total Reven...

55M

Total Interest

8M

Trans_Count

656K

Trans_Amo...

45M

Card_Category	Sum of Revenue	Sum of Total_Trans_Amt	Sum of Interest_Earned
---------------	----------------	------------------------	------------------------

Blue	46139398	36957875	6495888
------	----------	----------	---------

Gold	2454072	2024078	373784
------	---------	---------	--------

Platinum	1135608	953314	161629
----------	---------	--------	--------

Silver	5586332	4586746	812081
--------	---------	---------	--------

Total	55315410	44522013	7843382
-------	----------	----------	---------

Q4

Q3

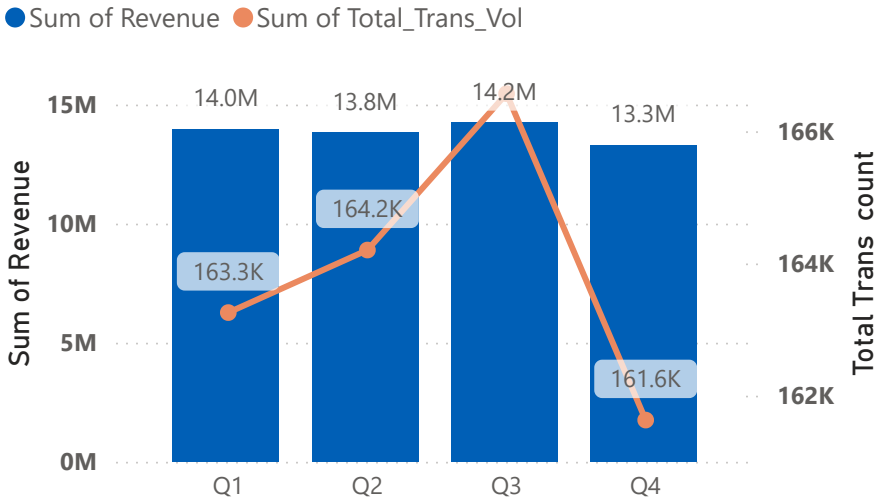
Q2

Q1

Week_Start_Date

All

QTR Revenue and Transaction Count



F

M

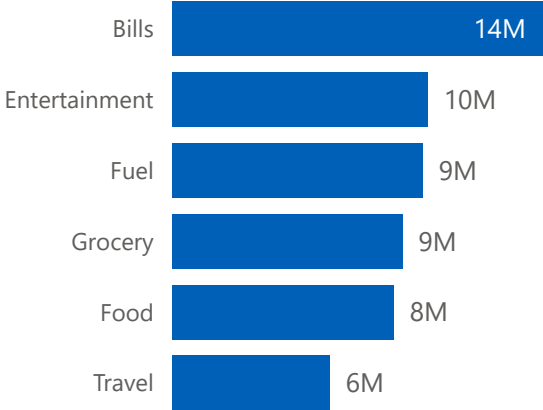
Silver

Gold

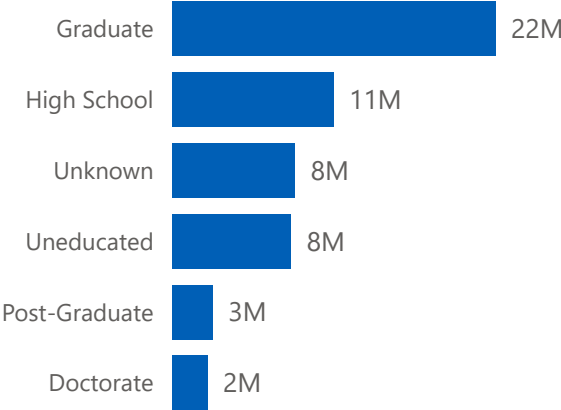
Platinum

Blue

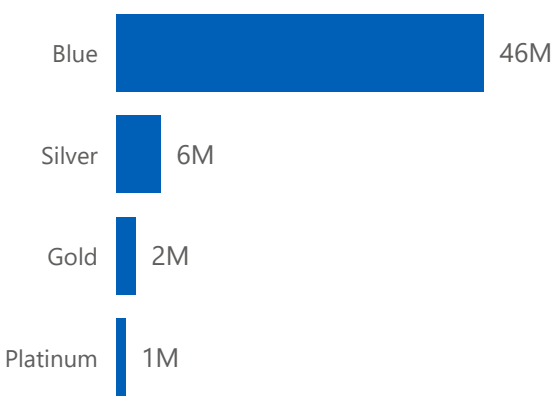
Revenue by Exp Type



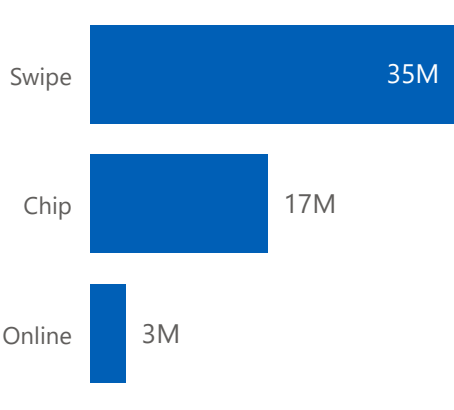
Revenue by Education Type



Revenue by Card Category



Revenue by Use Chip



Credit Card Customer Report

Total Revenue

55M

Total Interest

8M

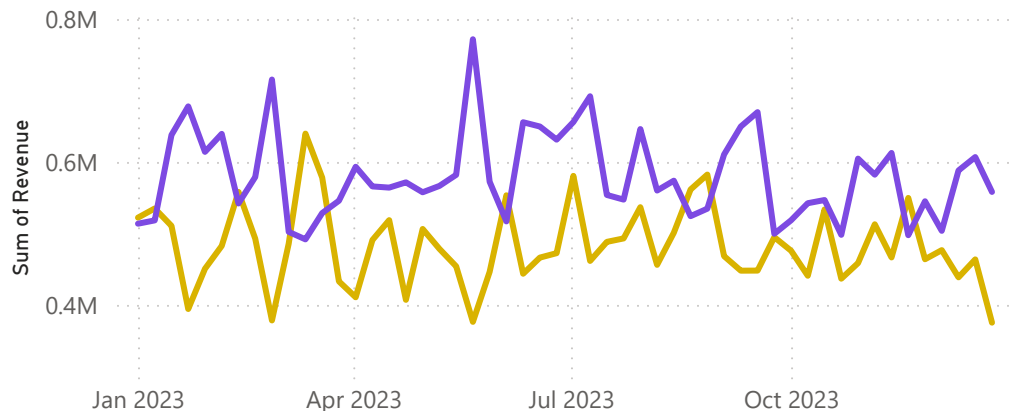
Income

576M

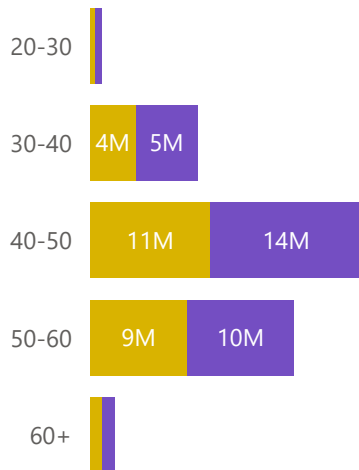
CCS

3.19

Revenue by Week



Revenue by Age Group



Q4

Q3

Q2

Q1

Week_Start_Date

All

M

30M

F

25M

Silver

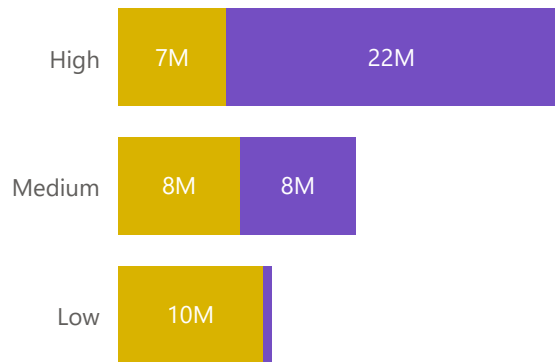
Blue

Gold

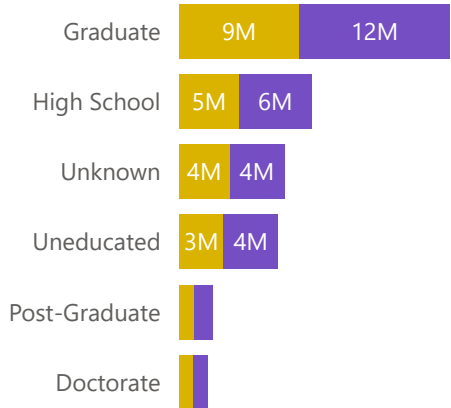
Platinum

Customer_Job	Sum of Revenue	Sum of Interest_Earned	Sum of Income
Retirees	4535184	630359	48675030
Blue-collar	6904279	952801	72262158
Selfemployed	8261758	1119742	75313288
Govt	8111701	1160016	88773989
White-collar	10114656	1441074	103930055
Businessman	17387832	2539390	186959919
Total	55315410	7843382	575914439

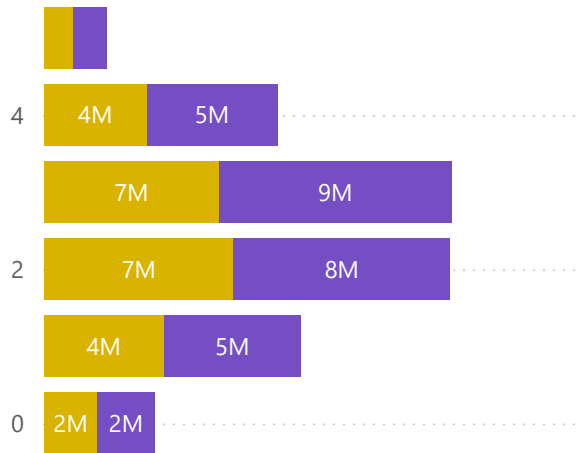
Revenue by Income



Revenue by State



Revenue by Dependent



Revenue by State

